

BUFFALO BULLS

VS.

CHARLOTTE 49ERS

DECEMBER 20, 2019

THOMAS A. ROBINSON NATIONAL STADIUM NASSAU, BAHAMAS







THE SPONSOR WHO THINKS OUTSIDE THE BOX

MAKERS WANTED™ ELK GROVE VILLAGE ILLINOIS

LEARN MORE AT MAKERSWANTED.ORG



MEDIA GUIDE 2019: BUFFALO (7-5) VS. CHARLOTTE (7-5)

2019 MAKERS WANTED BAHAMAS BOWL - DECEMBER 20, 2019 - 2:00PM ET - ESTA

2019 MAKERS WANTED BAHAMAS BOWL -- BUFFALO VS. CHARLOTTE

2019 MAKERS WANTED BAHAMAS BOWL: The 2019 Makers Wanted Bahamas Bowl features Buffalo (7-5) from the Mid-American Conference and Charlotte (7-5) from Conference USA. The game will be played Friday, Dec. 20 (2:00 p.m. ET) in Thomas A. Robinson National Stadium (15,000). The game will be televised on ESPN (**Steve Levy** - play by play; analyst **Greg McElroy**; sideline reporter **Dianna Russini**) and carried on the Makers Wanted Bahamas Bowl Radio Network (**Kyle Wiggs** - play by play; color analyst **Rob Best**).

TICKETS: Tickets to the Makers Wanted Bahamas Bowl are \$50 through the ticket departments of the two participating institutions. Local tickets for the Makers Wanted Bahamas Bowl are available through the Thomas A. Robinson National Stadium box office.

2019 MAKERS WANTED BAHAMAS BOWL QUICK FACTS/DIRECTORY

2019 Matchup:	Buffalo (Mid-American Conference; visitor) vs. Charlotte (Conference USA; home)
2019 Date. Kickoff. Television:	Friday. Dec. 20. 2019. 2:00 p.m. EST. ESPN
Stadium (Capacity, Surface):	
Executive Director:	Richard Giannini (richardcgiannini@gmail.com)
Director of Sales & Marketing:	Lea Miller Tooley (lea.miler@leamillerassociates.com)
Director of Communications:	Chris Pika (678-908-4853 - US cell, chris.pika@bahamasbowl.com)
Makers Wanted Bahamas Bowl Communications Office:	Atlantis Convention Center (Minos/Neptune)
Director of Game Operations:	
Events Assistant:	
Address, City, State:	11001 Rushmore Drive; Charlotte, NC 28277
Telephone:	
Web Site:	MakersWantedBahamasBowl.com
2018 Makers Wanted Bahamas Bowl Result:	FIU 35, Toledo 32 (Dec. 21, 2018; Attendance: 13,510)
2018 Offensive Player of the Game:	
2018 Defensive Player of the Game:	
	ION COMMUNICATIONS CONTACTS:
	Jon Fuller (0: 716-645-6762; C: 716-359-2728; jfuller3@buffalo.edu)
Charlotte Assistant Director/Media Relations:	Sean Fox (0: 704-687-1023; C: 239-633-5383; Sean.Fox@uncc.edu)

TABLE OF CONTENTS

Page 1:	Page 27:Bowl Miscellaneous Information
Page 2:	Pages 28-32:
Page 3:ESPN Events/Makers Wanted Bahamas Bowl Lists	Pages 33-34: Thomas A. Robinson National Stadium
Pages 4-7:Makers Wanted/Elk Grove Village/Mayor's Welcome	Page 35:TARNS Stadium Campus
Page 8: The Bahamas	Page 36:Giving Back to the Bahamas
Page 9:Nassau/Paradise Island	Pages 37-38:ESPN Announcers
Pages 10-12:	Page 39: Makers Wanted Bahamas Bowl Overview
Page 13:Media Schedule	Page 40:Buffalo/Charlotte Depth Charts
Page 14: Makers Wanted Bahamas Bowl Schedule of Events	Page 41:Buffalo Administration/Coaching Staff/Key Players
Page 15:	Page 42:Buffalo Numerical Roster/Prounciations/Quick Facts
Page 16: Driving Directions	Pages 43-48: Buffalo 2019 Statistics
Page 17:	Page 49: Charlotte Administration/Coaching Staff/Key Players
Page 18:	Page 50: Charlotte Numerical Roster/Pronunciations/Quick Facts
Pages 19-26 Record Book	Pages 51-56: Charlotte 2019 Statistics



MAKERS WANTED BAHAMAS BOWL STORYLINES

2019 MATCHUP: MAC VS. CONFERENCE USA

The Makers Wanted Bahamas Bowl kicks off the 2019 college football bowl season across the U.S. and the Bahamas on December 20.

For the sixth consecutive year, the Makers Wanted Bahamas Bowl features a Mid-American vs. Conference USA matchup as the Buffalo Bulls (7-5. 5-3 MAC) take on the Charlotte 49ers (7-5, 5-3 C-USA). C-USA leads the Makers Wanted Bahamas Bowl 3-2, as WKU (C-USA) won the 2014 title with a thrilling 49-48 victory over Central Michigan, Western Michigan (MAC) captured the 2015 bowl with a 45-31 victory over Middle Tennessee, Old Dominion (C-USA) held off Eastern Michigan 24-20 in the 2016 game, Ohio (MAC) beat UAB 41-6 in 2017 and FIU (C-USA) rallied to beat Toledo 35-32 last year.

This is the first time that Buffalo and Charlotte have met in football.

TITLE SPONSOR - MAKERS WANTED

Elk Grove Village, Illinois, using its business slogan – **Makers Wanted** – is the title sponsor of the Makers Wanted Bahamas Bowl for the secondstraight year. The tagline Makers Wanted is Elk Grove Village's slogan and serves a call-to-action for a thriving community and the thousands of businesses based there. It is home to the largest contiguous industrial park in the United States, featuring six square miles and 62 million square feet of inventory. Over 5,614 businesses, including 300 manufacturers specializing in metal, plastic, rubber and food manufacturing, call Elk Grove Village their home. It is also a top national destination for data centers in the U.S. with two million square feet. For more info, visit <u>www.makerswanted.org</u>.

LONG-RUNNING SHOW

The Makers Wanted Bahamas Bowl is now the longest-running FBS international bowl game in college football history as the bowl celebrates its sixth edition in 2019. The inaugural 2014 Bahamas Bowl was the first FBS bowl game played outside of the U.S. or Canada since the 1937 Bacardi Bowl in Havana, Cuba (Jan. 1, 1937), a 7-7 tie between Auburn and Villanova. The last international bowl game outside the U.S. before the Bahamas Bowl was the 2010 International Bowl in Toronto, won by South Florida 27-3 over Northern Illinois. The International Bowl was contested four times.

SEVEN IS THE MAGIC NUMBER

Both Buffalo and Charlotte have identical 7-5 records coming into the Makers Wanted Bahamas Bowl. Every team that has participated in the Makers Wanted Bahamas Bowl has had at least seven victories entering the game.

FEELS LIKE THE FIRST TIME

The 2019 Makers Wanted Bahamas Bowl features the first bowl appearance in school history for Charlotte. The 49ers are in their seventh season of play (fifth at the FBS level). Both Charlotte and Buffalo make their first appearances in the Bahamas, while the Bulls are one of two teams (Western Michigan the other) to have played in the last two FBS international bowl destinations - Canada for the late International Bowl in 2009 and the Bahamas. It is also the first time teams from the states of North Carolina and New York have played in the MWBB. Also, the winner of the 2019 MWBB will capture the first bowl victory in their school's history as Buffalo is 0-3 in the Bulls previous three tries to go along with Charlotte's maiden bowl voyage to Nassau.

BOTH TEAMS LIGHT UP THE SCOREBOARD

Buffalo has scored 40 or more points four times in the Bulls' last five victories entering the Makers Wanted Bahamas Bowl, while Charlotte scored 30 or more in five of the 49ers' seven victories. In the first five years of the Makers Wanted Bahamas Bowl, there have been **331** points scored, an average of 66 combined points per game.

BULLS PEN OPPONENTS

Buffalo enters the 2019 Makers Wanted Bahamas Bowl with a total defene rank of No. 7 in FBS (allowing only 293.1 opponent total offense yards per game). The Bulls are No. 4 in rushing defense, giving up a paltry 95.3 rush yards per game. Buffalo is also No. 6 in FBS red-zone defense.

TIME KEEPS ON TICKING ...

Buffalo and Charlotte like to hold on to the football as both the Bulls and 49ers are in the top 20 in FBS time of possession. The Bulls are 4th at 34:12 and the 49ers are 18th at 32:25.

THE RING IS THE THING

Both coaches in the 2019 MWBB have been part of championship teams. Buffalo head coach **Lance Leipold** won six NCAA Division III national titles at his alma mater, Wisconsin-Whitewarter, while posting a stellar 109-6 record from 2007-14 - the fastest any coach at any NCAA level has reached 100 victories. Charlotte's head coach, **Will Healy**, was a backup QB at Richmond in 2008 when the Spiders won the NCAA FCS national title.

HONORED TO BE HERE

A school-record 12 Buffalo players were named All-MAC. The 12 All-MAC selections are a school record, eclipsing the 10 from a season ago. Five Bulls were named to the All-MAC First Team, including RB **Jaret Patterson**, T **Evin Ksiezarczyk**, S **Joey Banks** and DEs **Taylor Riggins** and **Malcolm Koonce**. Buffalo also placed five on the second team and two on the third team.

Charlotte had three first-team All-Conference USA performers with OL **Cam Clark**, DE **Alex Highsmith** and RB **Benny LeMay**. Five other players were honorable mention, and two other 49ers (DB **Lance McMillan** and OL **Dejan Rasuo**) were on the C-USA All-Freshman team. In addition, Highsmith was named third-team all-America at Defensive End by Pro Football Focus.

THE PRIME MINISTER'S TROPHY

The Makers Wanted Bahamas Bowl renamed its championship trophy to the Prime Minister's Trophy in 2016, in honor of the highest elected office in the Bahamas. A new championship trophy made its debut last year. Designed and manufactured by Levy Recognition of Tampa, Fla. (who designed the original trophy that was used from 2014-16), the Prime Minister's Trophy stands 30 inches tall, weighs nearly 30 pounds and features the flags of the United States and The Bahamas. The media attending the bowl select an Offensive and Defensive Player of the Game. The winners of those awards will receive a specially designed football from Big Game USA in Dallas.

UNI-WATCH

Charlotte is the designated home team and will wear chrome gold helmets with the "C-Pick" logo on the sides, green jerseys with white numerals and gold pants. Buffalo, as the visitor, will wear white helmets with the Bulls logo on the sides, white jerseys with blue numerals and white pants. Both teams will wear the traditional Makers Wanted Bahamas Bowl patch on the jerseys. For the fourth-straight year, both teams will also wear flag stickers of the United States and the Bahamas on the rear of the helmets in a nod to the host country.

#CFB150

The Makers Wanted Bahamas Bowl, as part of the 150th year of college football celebration, will commemorate the anniversary in a couple of ways. The 50-yard line marks on the field will use the 150 logo, and both teams will wear 150 patches on its uniforms - as every team in college football has done in 2019.

FROM SATURDAYS TO SUNDAYS

A total of 22 Makers Wanted Bahamas Bowl alumni are playing in the NFL: Western Michigan CB Sam Beal (New York Giants), Middle Tennessee S Kevin Byard (Tennessee), Eastern Michigan DE Maxx Crosby (Oakland), Western Michigan WR Corey Davis (Tennessee), Central Michigan S Kavon Frazier -(Dallas), WKU TE Tyler Higbee (Los Angeles Rams), Toledo CB Ka'dar Hol-Iman (Green Bay), Middle TennesseeWR Richie James (San Francisco), Toledo WR Diontae Johnson (Pittsburgh), WKU G Forrest Lamp (Los Angeles Chargers), Western Michigan G Taylor Moton (Carolina), Eastern Michigan LB Pat O'Connor (Tampa Bay), Western Michigan T Chukwuma Okorafor (Pittsburgh), Old Dominion WR Zach Pascal (Indianapolis), Western Michigan CB Darius Phillips (Cincinnati), Ohio LB Quentin Poling (Oakland), Central Michigan QB Cooper Rush (Dallas), Toledo LB Tuzar Skipper (Pittsburgh), WKU WR Taywan Taylor (Tennessee), UAB CB Darious Williams (Los Angeles Rams), Eastern Michigan T Andrew Wylie (Kansas City) and Old Dominion DE Oshane Ximines (New York Giants). A total of 24 Makers Wanted Bahamas Bowl alumni have been drafted by NFL teams, including five in the 2019 NFL Draft.

ESPN EVENTS

About ESPN Events

ESPN Events, a division of ESPN, owns and operates a large portfolio of 35 collegiate sporting events worldwide. The roster includes three Labor Day weekend college football games, the FCS



opening-weekend game, 16 college bowl games, 11 college basketball events, a college softball event and two college award shows, which accounts for approximately 375-plus hours of live programming, reaches almost 64 million viewers and attracts over 800,000 attendees each year. With satellite offices in Albuquerque, Atlanta, Birmingham, Boca Raton, Boise, Dallas-Fort Worth, Frisco, Honolulu, Houston, Las Vegas, Montgomery and Tampa, ESPN Events builds relationships with conferences, schools and local communities, as well as providing unique experiences for teams and fans.

MAKERS WANTED BAHAMAS BOWL LISTS (2014-18)

As part of the 150th year celebration of college football in 2019, every bowl game was asked to submit an all-time team, top games and top moments. Here are the Makers Wanted Bahamas Bowl lists.

ALL-DECADE TEAM (2014-18)

OFFENSE

QB (tie)-Brandon Doughty, WKU (2014) QB (tie)-Cooper Rush, Central Michigan (2014) RB-Jamauri Bogan, Western Michigan (2015) RB-Dorian Brown, Ohio (2017) WR-Corey Davis, Western Michigan (2015) WR-Titus Davis, Central Michigan (2014) TE-Mitchell Henry, WKU (2014) C-John Keenoy, Western Michigan (2015) G-Forrest Lamp, WKU (2014) G-Taylor Moton, Western Michigan (2015) T-Willie Beavers, Western Michigan (2015) T-Chukwuma Okorafor, Western Michigan (2015)

DEFENSE

DE-**Pat O'Connor**, Eastern Michigan (2016) DE-**Derik Overstreet**, WKU (2014) DT-**Leterrius Walton**, Central Michigan (2014) DT-**Anthony Rush**, UAB (2017) LB-**Grant DePalma**, Western Michigan (2015) LB-**TJ Ricks**, Old Dominion (2016) LB-**Edwin Freeman**, FIU (2018) CB-**Jamez Brickhouse**, Old Dominion (2016) CB-**Wonderful Terry**, WKU (2018) S-**Christian Byrum**, Old Dominion (2016) S-**Javon Hagan**, Ohio (2017)

COACH

P.J. Fleck, Western Michigan (2015)

TOP FIVE GAMES

2014 (WKU 49, Central Michigan 48): The inaugural Bahamas Bowl would go down as one of the biggest offensive shootouts in NCAA bowl history as WKU and Central Michigan combined for 97 points and 14 touchdowns. WKU scored on all six possessions in the first half for a 42-14 lead, and held a 49-14 advantage after three quarters. Central Michigan mounted a furious comeback with five TDs in the fourth quarter, including a thrilling 75-yard, three-lateral score as time

expired - a play that would be a finalist for an ESPY. The Chippewas went for two points to win, but a tipped pass in the back of the end zone by WKU's **Wonderful Terry** gave the Hilltoppers a heart-stopping victory. CMU quarterback **Cooper Rush** set all-bowl records for TD passes (seven) and passing yards in a quarter (255 in the fourth). The teams combined for an NCAA allbowl record of 971 yards passing.

2015 (Western Michigan 45, Middle Tennessee 31): The second Bahamas Bowl had plenty of scoring, and WMU running back Jamauri Bogan rushed for 215 yards and four TDs while the Broncos offense set a bowl record with 613 total offense yards as part of a combined 1,055 yards with the Blue Raiders. Bogan's two one-yard TD runs in the fourth quarter broke a 31-31 tie, and gave WMU the victory.

2018 (FIU 35, Toledo 32): FIU erased an early 10-0 deficit by halftime, and the Panthers held on for a 35-32 victory in the fifth Bahamas Bowl. The Panthers had 236 rushing yards and running back **Anthony Jones** scored three times, including a TD in the final minute to seal FIU's first bowl victory since 2010.

2017 (Ohio 41, UAB 6): With the backdrop of UAB going to a bowl game in the first year back after a two-year program hiatus, a more-experienced Ohio team under head coach **Frank Solich** jumped out to a 20-0 lead in the first 17 minutes and cruised to a victory over the Blazers for the Bobcats' first bowl victory since 2012. Ohio running back **Dorian Brown** tied the bowl record with four TD carries.

2016 (Old Dominion 24, Eastern Michigan 20): The Monarchs earned a hard-fought victory over the Eagles in the third Bahamas Bowl. ODU quarterback **David Washington** threw for three touchdowns, including the game-winning score early in the fourth quarter. The Monarchs defense forced a punt with 5:21 left at midfield, and the ODU offense successfully ran out the clock in the Monarchs' first bowl appearance.

TOP FIVE MOMENTS

December 24, 2014: With one second remaining in the inaugural Bahamas Bowl, Central Michigan trailed WKU 49-42 after being down 49-14 at the start of the

fourth quarter and had the ball at their own 25. Quarterback **Cooper Rush** heaved one last gasp pass 47 yards down the field where it was caught by **Jesse Kroll** at the Hilltoppers 28. Then chaos ensued. After laterals from Kroll, **Deon Butler** and **Courtney Williams**, **Titus Davis** raced 15 yards, dove and grazed the pylon – launching the crowd into pandemonium. The Chippewas went for 2 points to win, but WKU's **Wonderful Terry** tipped a fade pass in the end zone away and the Hilltoppers won the thriller 49-48. The final play was selected as the play of the 2014 bowl season by ESPN *SportsCenter*, and it was a finalist for ESPY Best Play.

October 14, 2013: The first international bowl game since 2010 and the first bowl game outside of the U.S. or Canada since 1937 was announced in Nassau as represetatives from five conferences were on hand for the official announcement of the Bahamas Bowl with bowl founder **Lea Miller**.and the Bahamas Minister of Tourism.

May 12, 2015: ESPN Events announced the acquisition of the Bahamas Bowl from Bahamas Bowl, LLC, which owned the inaugural game in 2014. The addition of the Bahamas Bowl made the game a part of an impressive stable of events in football and basketball for ESPN Events.

December 24, 2015: Western Michigan **Jamauri Bogan** scores on a 1-yard run with 6:12 to play, and after a interception on Middle Tennessee's next possession, Bogan scored again from one yard out with 5:00 remaining to break a 31-31 tie and give the Broncos a 45-31 victory over the Blue Raiders. Bogan had four TD runs as part of a 215-yard rushing day.

December 22, 2017: UAB, under head coach **Bill Clark**, participates in a bowl game at the Bahamas Bowl in the Blazers' first season back as a program after a two-year hiatus. Ohio, behind a bowl-record 74-yard TD run by **Dorian Brown** in the second quarter, one of his bowl-record-tying four scores, rolls up a 20-0 lead on the way to a 41-6 victory.





About Elk Grove Village, Illinois

Beyond Business Friendly is more than just a catchy tagline. It embodies the mission and vision of Elk Grove Village government, and we strive to be known as the most business friendly community in America.

From our elected officials through each department, you can be assured that Elk Grove Village is focused on the success of our businesses and business leaders. We pride ourselves on providing enhanced customer service, an optimal level of health, safety, and welfare, and the delivery of consistent reliable services.

Located adjacent to O'Hare International Airport, Elk Grove Village is an integral component of the Chicago Metropolitan Region's economy. A planned community with approximately 33,000 residents, Elk Grove boasts the largest consolidated industrial park in the United States with over 62 million sq. ft. of buildings and sites. The park is 98% occupied and is home to a diverse mix of industries, with major employers representing technology, manufacturing, retail, health care, and logistics.

Elk Grove Village is a proactive and business friendly community that values its corporate residents and works diligently to support their growth. The Village consistently invests in the modernization and infrastructure improvements to its commercial areas while maintaining the lowest cost of living of any northwest Cook County municipality. Elk Grove's competitive business advantages include: a business friendly environment; a fair, predictable and equitable regulatory environment; proximity to O' Hare International Airport and the City of Chicago; and a highly educated and creative workforce.

Recent economic development related success stories include the attraction of over two million square feet of high-tech data center space, the development of the Elk Grove Technology Park, opening of ENCLAVE for Entrepreneurs at O'Hare.

For additional information about Elk Grove Village please contact Josh Grodzin, Director of Business Development and Marketing at 847-357-4005 or jgrodzin@elkgrove.org.

Village Leadership:

Craig B. Johnson, Mayor (April 1997 through present)

Village Trustees: Nancy J. Czarnik, Patton L. Feichter, Jeffrey C. Franke, Samuel L. Lissner, Christine K. Prochno , Stephen F. Schmidt





Business Community

Elk Grove has a diverse business community with national and worldwide employers representing a broad range of industries including technology, manufacturing, retail, healthcare, logistics, and more.

Elk Grove's "beyond business friendly" approach provides exceptional customer service, an optimal level of health, safety, and welfare, and the delivery of consistent and reliable services.

Home to the largest contiguous industrial park in the United States:

- Six square miles
- 62 million square feet of industrial real estate inventory
- Over 100,000 skilled workers in Elk Grove Village
- Current industrial occupancy rate stands at more than 97%

Elk Grove Village is known for its "Beyond Business Friendly" approach:

- Over 5,600 businesses call Elk Grove Village their home, including more than 400 manufacturers specializing in metal, plastic, rubber, and food manufacturing
- Elk Grove Village is also home to over two million square feet of data centers and is a top national destination for data centers in the United States
- In total, tax incentives have saved Elk Grove companies over \$500 million

Elk Grove Village is centered on a highly connected transportation hub:

- Adjacent to O'Hare International Airport
- At the crossroads of transcontinental rail service
- Accessible by Illinois Interstates 90, 290, 294, 355, and IL Route 390

Accolades:

- Global Trade Magazine named Elk Grove Village as Best American City for Global Trade
- Small Business Advocate Award from the U.S. Conference of Mayors
- Nerd Wallet ranked the Village #7 in the top cities in Illinois for start-ups
- The Beyond Business Friendly / Makers Wanted Marketing Campaign won the Daily Herald award for Business Excellence (AABE)
- The Makers Wanted campaign won Gold Communicator Award of Excellence in the Integrated Campaign from the Communicator Awards
- Start-up Savant named the Business Resource Guide on the www.MakersWanted.org as best in class resource for start-ups
- Business focused website www.EGVBizHub.com awarded best in class by the International Economic Development Council
- Business focused website www.EGVBizHub.com won gold Communicator Award
- Business focused website www.EGVBizHub.com won a Davey Marketing Award





About the Makers Wanted Campaign

Since its incorporation in 1956, Elk Grove Village has experienced tremendous growth and economic prosperity characterizing the diversity and stability of its inhabitants. The community's planned, controlled development serves as the foundation for Elk Grove Village's strong demographic base and high standard of living among private and commercial/industrial residents alike.

The "Makers Wanted" campaign was launched in 2015 to generate brand awareness of Elk Grove's business friendly practices, and to attract more businesses to move to Elk Grove Village. The campaign has featured television and radio commercials to coincide with sports events, a dedicated microsite (MakersWanted.org), billboards, print advertising, and digital advertising. The "Makers Wanted" theme draws on the success of local businesses and business leaders, highlighting the many products that are made in Elk Grove Village and the "makers" who contribute to Elk Grove's thriving community. Elk Grove's industrial occupancy rate has continued to climb and as of Q3 2018, is at a historic high 97%.

To learn more about the campaign and view commercial assets, visit <u>www.MakersWanted.org</u>.

Links and Resources

- Elk Grove Village, IL: <u>http://www.elkgrove.org/</u>
- Makers Wanted: <u>https://www.makerswanted.org/</u>
- Makers Wanted Bahamas Bowl: <u>https://www.bahamasbowl.com/</u>
- Elk Grove Village BizHub: <u>https://www.egvbizhub.com/</u>
- Elk Grove Village Strictly Business Podcast: <u>https://www.egvbizhub.com/strictly-business-podcast/</u>

Twitter:

@EGVBusinessPark

@TheBahamasBowl

Facebook:

https://www.facebook.com/elkgrovevillage

YouTube:

https://www.youtube.com/channel/UCcmweJRtpuMAQp18aMSxbfw



December 20, 2019

Welcome to the 2019 Makers Wanted Bahamas Bowl! You are in for a fantastic match-up between the Buffalo Bulls and the Charlotte 49ers — these two teams exemplify the hard work, passion, dedication and achievement that are the driving forces behind success in college football.

The excitement of today's bowl game is just one of many reasons to visit the Bahamas — there are so many beautiful places to relax and explore. We hope you take to the opportunity to discover for yourselves why the Bahamas are such a popular vacation destination.



Elk Grove Village is a different kind of destination — a premiere business community located next to O'Hare International Airport and an integral part of the Chicago Metropolitan Region's economy. Elk Grove Village is home to the largest industrial park in the U.S., encompassing over 6 square miles, more than 5,600 businesses and over 62 million sq. ft. of building under roof.

Today, we are proud to sponsor the bowl game that will support Buffalo and Charlotte to showcase their team's talents; but back home in Illinois, Elk Grove Village works every day to support local businesses and our community of makers in their efforts to grow and prosper.

We know you will enjoy today's game and your visit to the Bahamas. And when you get back to work, we hope you will let Elk Grove Village show how our proactive and business-friendly approach can create the foundation for the success of your business.

On behalf of Elk Grove Village, we wish you and your family a safe and happy holiday season!

Craig B. Johnson Mayor

THE BAHAMAS

About The Bahamas

Since attaining independence from the UK in 1973, The Bahamas, officially known as the Commonwealth of the Bahamas, has prospered through tourism, international banking, and investment management. The Bahamas relies on tourism to generate most of its economic activity and features world-renowned resorts. The country consists of more than 700 islands, cays, and islets over 100,000 square miles of the Atlantic Ocean just 50 miles off the coast of Florida. The capital of city of the Bahamas, Nassau, is located on the island of New Providence. The Prime Minister of the Bahamas is Dr. Hubert A. Minnis.



For more information on The Bahamas visit **bahamas.com**.

What Makes The Bahamas Unique?

The Bahamas is comprised of 700 islands sprinkled over 100,000 square miles of ocean starting just 50 miles off the coast of Florida. The archipelago is an ecological oasis featuring 2,000 breathtaking islands and cays and boasts the clearest water on the planet—with a visibility of over 200 feet. You can see your toes as easily as you can the world's third largest barrier reef.

We invite you to explore all of our islands. One step and you'll realize our beauty extends far beyond our extraordinary natural wonders. It's the smiles on the faces of the Bahamian people. The unique sounds of our rich culture. The warm hospitality of our heritage and our colorful history.

Our Proximity To The United States Of America

So close to home, yet feels so far away. Just 50 miles off the coast of Florida in the United States, our tropical archipelago is an easy and convenient destination to escape to year-round.

For centuries, our close proximity has attracted all kinds of people: Native Americans. Puritans. Explorers. Even pirates. Now it's your turn. Come discover all of our 700 islands and the hospitality of the Bahamian people. Paradise is just a short plane ride from Miami International Airport, South Florida. And many airlines now offer direct flights to Nassau/ Paradise Island, Grand Bahama Island or The Out Islands. You can also sail into one of our 32 ports of entry. Once you arrive, go island-hopping. Explore underwater. Or do nothing but relax on one of our pristine beaches.

Nassau/Paradise Island:

Relax in the tropical ease of our capital city and largest city. Distance: 179 miles from the Florida coast; 45-minute plane ride from Miami.

Weather

This is weather that you can quickly get used to. The trade winds have blessed us with warm year-round weather, with winter lows averaging a comfortable 70 degrees Fahrenheit and summer highs with high humidity at around 80–90, with a gentle dip at night of just 5 to 7 degrees. The result? A climate where you can have fun anytime of the day, any season.

NASSAU/PARADISE ISLAND

Bahamas/Nassau Quick Facts

- Bahamas Governor-General: The Hon. Cornelius A. Smith
- Prime Minister: Dr. The Hon. Hubert A. Minnis
- New Providence Island (Nassau) Population: 246,329 (2010)
- Tourist Visits: 3.7 million (2018)
- Average temperature high (December) 79°
- Average temperature low (December) 63°

Nassau & Paradise Island



With the lure of a big city and the ease of a tropical utopia, Nassau & Paradise Island are considered by many as, well, paradise. Nassau, the capital of The Bahamas, is a bustling metropolitan hub full of culture and modern amenities. To the north lies Paradise Island. Its name tells you everything. It's 685 acres of pure euphoria, developed almost exclusively to delight and accommodate visitors. The island boasts resorts, hotels, restaurants, shops, nightlife, a golf course, aquarium and a casino.

Nassau, the capital city of The Bahamas, is located on 21-mile-long New Providence, the Bahamas' 11th-largest island. Nassau's main harbor is protected by Paradise Island. The harbor attracted settlers in the early days, particularly pirates. In fact, Nassau's population consisted mainly of pirates until 1718, when The Bahamas first Royal Governor, Woodes Rogers expelled them, restored order and built Fort Nassau. The Bahamas for centuries adopted Rogers' motto, "Expulsis Piratis, Restituta Commercia," which means, "Pirates Expelled, Commerce Restored." Now, 246,000 people call New Providence Island home, with a large portion of them residing in Nassau.

Junkanoo, a Bahamian national festival, is a kaleidoscope of colors and sound. The rhythmic sounds of cowbells, goat skin drums and whistles, accompanied by an array of brass instruments, create a sweet musical beat that will move you; while brilliantly colored costumes capture your eye, and bring much visual delight. This bi-annual cultural highlight takes place on Bay Street in New Providence and other Family Islands during the early morning hours, from 1-9 am on Boxing Day (the day after Christmas) and New Year's Morning.



2019 MAKERS WANTED BAHAMAS BOWL MEDIA INFORMATION

MAKERS WANTED BAHAMAS BOWL COMMUNICATIONS STAFF: Your media hosts for the 2019 Makers Wanted Bahamas Bowl are:

COMMUNICATIONS OFFICE (Atlantis - Minos/Neptune Room) 242-363-2000 (x55446) Chris Pika, Director of Communications (US Cell: 678-908-4853) Jay Garneau, Communications Staff Tim Glon, Communications Staff Justin Rosenberg, Communications Staff Steven Wright, Communications Staff Scott Clarke, ESPN Events Photographer Kevin Kemp, Videographer - Bahamas Ministry of Tourism



THOMAS A. ROBINSON NATIONAL STADIUM PRESS TRIBUNE GAMEDAY PHONE: 242-326-7674

We are committed to help you have a great experience at the 2019 Makers Wanted Bahamas Bowl. To that end, we will provide the following to the media.

MEDIA SITE: All press releases, media guides/postseason guides and releases for the participating institutions and the bowl are available in PDF format at **www.bahamasbowl.com/media**. Media are encouraged to download digital copies to reduce paper use. The bowl also has a Dropbox account with additional team info.

MEDIA GUIDES/RELEASES: Media guides/postseason guides & releases for the participating institutions and the bowl will be available at both the Atlantis Media Information Center & gameday at Thomas A. Robinson National Stadium.

QUOTES: Quotes of all media availabilities during bowl week will be distributed in the Media Information Center and online at **www.bahamasbowl.com/media**.

PRESS CONFERENCE VIDEO: Video of the **December 5** team announcement press conference, the pre-bowl press conference **December 19** and both postgame press conferences will be available via **www.bahamasbowl.com/media** and the bowl's **YouTube** channel for media back in the United States unable to make the trip to the Bahamas.

MEDIA CREDENTIALS: All media attending the Makers Wanted Bahamas Bowl must apply for MEDIA/PHOTO credentials through the following web site: **sportssystems.com/bahamasbowl**. No exceptions.

Once the credential request is processed, **Chris Pika**, the Bowl's Communications Director (**chris.pika@bahamasbowl. com**), will forward a confirmation if the request is approved. Conference and/or individual school media badges will not be accepted as valid credentials.

MEDIA/PHOTO credentials will not be mailed in advance, but will be available for pickup at the Makers Wanted Bahamas Bowl Media Center located at the Atlantis Bahamas (Minos/Neptune rooms in the Convention Center) beginning **Monday, Dec. 16, 2019**. Working media members who have not picked up their credentials by **Thursday, Dec. 19, 2019** at 5:00 p.m. may do so on game day at the Thomas A. Robinson National Stadium Media Will-Call located just inside the Media Center in the Southwest corner of the stadium.

LOCKER ROOM/PRACTICE INTERVIEW POLICY: Throughout bowl week, working press must adhere to the policies established by each school regarding access to student-athletes and coaches. Please contact a member of each insitution's media relations/athletic communications staff for team policies.

2019 MAKERS WANTED BAHAMAS BOWL MEDIA INFORMATION

MEDIA CREDENTIAL DISTRIBUTION & WORKROOM: The Makers Wanted Bahamas Bowl Media Information Center will be located at Atlantis – Minos/Neptune (located in the Convention Center). Hours of operation are as follows:

(NOTE: Credentials will also be available for pickup at the December 19 Press Conference at Thomas A. Robinson National Stadium from 10:00-11 :00 a.m. prior to the start of the press conference)

Both press and photo credentials and other information must be picked up at the Makers Wanted Bahamas Bowl Media Center during hours of operation.

In order to serve the media in an efficient manner, the Media Information Center is equipped with a copier. Drinks and snacks will be available. There will be workstations available and ample electrical power for computers and other electrical equipment. Internet service will be available. **Snacks & refreshments will be available each afternoon at times listed above**.

MEDIA HOSPITALITY SUITE: Media hospitality will be located at Atlantis (**Coral Towers Room 6-237**). Drinks & snacks will be provided for credentialed media. Hours of operation are **9 p.m.-Midnight from Dec. 16-20**.

MEDIA HOTEL/TRANSPORTATION: The Atlantis Bahamas is the official media hotel of the Makers Wanted Bahamas Bowl. All media must make their requests for rooms through the online media credentialing process. There are an extremely limited number of media rooms at the Atlantis, and beat writers who staff their team's games during the 2019 season will have priority in the Atlantis media block.

The Makers Wanted Bahamas Bowl recommends using taxis or tour companies to travel throughout Nassau. All driving in the Bahamas is done from the left-hand side of the road.

The Makers Wanted Bahamas Bowl will provide transportation for traveling U.S. media representatives to key events: the **Ranfurly Homes for Children** visit and the **Youth Football Clinic** on **December 18** (leave for Ranfurly at 1:00 p.m. - bus from Ranfurly to the Youth Football Clinic - and return from the clinic to Atlantis at 4:30 p.m.), the **Makers Wanted Bahamas Bowl Press Conference** on **December 19** at Thomas A. Robinson National Stadium (leave for stadium at 9:45 a.m. and return to Atlantis at 1:00 p.m.) and the **2019 Makers Wanted Bahamas Bowl** on **December 20** (leave for stadium at 10:00 a.m. and return to Atlantis 3 hours after the conclusion of the game - approximately 8:00 - 8:30 p.m.). **Media buses will be staged at the Atlantis (Coral Towers lobby)**. All media members must show their credentials in order to use the transportation service.

GAMEDAY MEDIA TRIBUNE/MEDIA BOOTHS/MEDIA CENTER: Entrance into the Thomas A. Robinson National Stadium Media Tribune and Media Center is by credential only for the news media and communications staff. A limited number of telephones (restricted long distance) and email/copy service will be available to the working press.

The media tribune, press booths and media center will be open to the media at 10:30 a.m. Press releases, statistics, media guides and flip cards will be available. A pregame meal will be served only to accredited media approximately two hours prior to kickoff (Noon) in the Media Center, located in the Southwest corner of the stadium below the media tribune. Beverages and snacks will be available throughout the game.

2019 MAKERS WANTED BAHAMAS BOWL MEDIA INFORMATION

The Media Tribune at Thomas A. Robinson National Stadium is outside and under cover (similar to auxiliary press setups at Super Bowls and other major sporting events). Power, wireless and wired internet will be available to each individual seated in the media tribune. Booths for coaches, ESPN, radio networks and instant replay are located at the top of the Western Grandstand in the Media Booths. Seat and booth assignments will be made by the bowl.

The media workroom at Thomas A. Robinson National Stadium will remain open until **three hours** after the conclusion of the game. The media bus will leave the stadium heading back to Atlantis Coral Towers at **approximately 8:00 p.m.**

GAMEDAY MEDIA SERVICES: Flip cards, stats and game notes will be available prior to the start of the Makers Wanted Bahamas Bowl in the main press areas. Complete box scores and play-by-play will distributed to the media at the end of each quarter. Coaches and student-athlete quotes will be distributed shortly after the conclusion of the press conferences. If you need a box score emailed to your news organization, make a request to a Communications staffer.

INTERNET ACCESS: Wireless and wired access will be available to the media in Thomas A. Robinson National Stadium. The wireless access network and password will be distributed to the media on gameday at the stadium.

LIVE STATISTICS: The Makers Wanted Bahamas Bowl has contracted with StatBroadcast to provide instant stats information during the bowl to media in attendance in Nassau and back in the United States. To access the stat feed, point your browser to **bahamas.statbroadcast.com**.

PHOTOGRAPHERS/VIDEO: Makers Wanted Bahamas Bowl photo credentials must be visible at all times. Bowl organizers will adhere to the NCAA's sideline control policy, which states that:

Sideline photographers are restricted outside the 25-yard lines in the areas designated and are reminded to stay behind the dotted restraining line around the field. No media personnel, including journalists, radio and television personnel or their equipment, shall be in the team area or coaching box.

POSTGAME INTERVIEW POLICY: Following a 10-minute cooling-off period, postgame interviews will take place in the Media Center in the Thomas A. Robinson National Stadium. Only individuals displaying proper credentials will be permitted in the interview area. Security will be posted in these locations and will not allow anyone to obstruct entrances. The runner-up head coach and two student-athletes will go first, followed by the winning institution's head coach and three student-athletes. The game's Offensive and Defensive Players of the Game are required to attend as part of their team's student-athlete contingent. The Prime Minister's Trophy will be presented to the championship team along with awards to the offensive and defensive players of the game on field immediately following the game.

The cooling-off period for the runner-up team begins when the head coach enters the locker room immediately after the game. The winning head coach and student-athletes must proceed directly from the field to the interview room after the postgame trophy presentation unless requested for a short interview (not to exceed four minutes) by ESPN. Both teams' locker rooms are closed to the media.

Regardless of any personal regular-season radio or television contracts, the coach is first obligated to the entire media staffing the Makers Wanted Bahamas Bowl and must report to the interview room immediately after the 10-minute cooling off period. The coach cannot delay a postgame interview with the covering media to conduct a program for a single radio, newspaper, or television reporter unless requested to grant a short interview (not to exceed four minutes) by ESPN. After fulfilling the commitment to the entire media covering the game, the coach and student-athletes may participate in special interviews.

2019 MAKERS WANTED BAHAMAS BOWL MEDIA SCHEDULE

Members of the media with Makers Wanted Bahamas Bowl credentials are invited to cover the following events:

Makers Wanted Bahamas Bowl Team Announcement Press Conference

Makers Wanted Bahamas Bowl Team Welcome Reception

<u>this event. Please contact Chris Pika for access.</u>)

Makers Wanted Bahamas Bowl Player Beach Bash & Dinner

Community Relations Visit

Youth Football Clinic

Makers Wanted Bahamas Bowl Press Conference

Bus for U.S, Media leaves Atlantis Coral Towers lobby at 9:45 a.m. and leaves from Thomas A. Robinson National Stadium to Atlantis Coral Towers lobby at 1 p.m.

2019 Makers Wanted Bahamas Bowl

Makers Wanted Bahamas Bowl Postgame Press Conference

Note: A complete list of team activities will be available at the Makers Wanted Bahamas Bowl Media Center. While every activity will not be open to the media, every effort will be made to assist media in covering the teams during bowl week and on game day. For all event information listed above, please contact Chris Pika, Director of Communications at 678-908-4853 or <u>chris.pika@bahamasbowl.com</u>.

2019 MAKERS WANTED BAHAMAS BOWL SCHEDULE OF EVENTS

Schedule correct as of December 13, 2019 (Schedule subject to change)

MONDAY, DEC. 16		
9:00 a.m 5:00 p.m 12·45 n m	Media Center, Credentials & Hospitality . Charlotte Airport Arrival*Lyi	Atlantis - Minos/Neptune
1:30 p.m	. Buffalo Airport Arrival* Lyı	nden Pindling International Airport
2:15 p.m	. Charlotte Hotel Arrival*	Atlantis - Conference Center South
3:00 p.m	. Buffalo Hotel Arrival* am arrival times at airport/Atlantis are approximate and s	Atlantis - Loral Tower Subject to change)
	. Team Welcome ReceptionAtlantis	- Royal Towers Lower Main Lobby
	(Limited media availabilty - contact Chris Pika to cover ev	(Café at Great Hall of Waters)
9:00 p.m Midnight	Media Hospitality	
TUESDAY, DEC. 17		
	Media Center, Credentials & Hospitality	Atlantis – Minos/Neptune
9:00 – 11:30 a.m	. Charlotte Practice*	Roscow A.L. Davies Field
9:00 – 11:30 a.m	. Buffalo Practice* (* - team practice times/locations subject to chan	
4:00 – 6:00 p.m	. Player Beach Bash & Dinner	Atlantis – Lagoon & West Beach
0.00 mm Midwicht	(Limited media availabilty - contact Chris Pika to cover ev	vent)
9:00 p.m Mianight	Media Hospitality	Atlantis - Coral Towers 6-237
WEDNESDAY, DEC. 18		
9:00 a.m 5:00 p.m	Media Center, Credentials & Hospitality	Atlantis – Minos/Neptune
	. Buffalo Practice* . Charlotte Practice*	
	(* - team practice times/locations subject to chan	ige)
1:30 – 2:30 p.m	. Community Relations Visit	
3:30 – 5:00 p.m	<i>(Media encouraged to cover with privacy restrictions - cor</i> . Youth Football Clinic	Robinson Stadium Rugby Fields
-	(Media encouraged to cover - contact Chris Pika to cover of	event)
9:00 p.m Midnight	Media Hospitality	Atlantis - Coral Towers 6-237
THURSDAY, DEC. 19		
	. Charlotte Walk-Thru Practice Thor	
10:00 a.m. – 1:00 p.m 11:00 a.m. – Noon	. Media Credential Pickup Thor . Bowl Press Conferences Thomas A. Robins	nas A. Robinson National Stadium
	30 am; Coaches photo opportunity with Prime Minister's T	
	s can also be picked up at TARNS prior to the press confere	
Noon – 1:00 p.m 2:00 – 5:00 p.m	. Buffalo Walk-Thru Practice Thor Media Center, Credentials & Hospitality	mas A. Robinson National Stadium Atlantis – Minos/Nentune
	. Team Pep Rallies (subject to change)Atlan	
9:00 p.m Midnight	Media Hospitality	Atlantis - Coral Towers 6-237
FRIDAY, DEC. 20		
11:00 a.m	. Parking Gates Open Thor	mas A. Robinson National Stadium
11:30 a.m	. Media Areas OpenThor Media Credential Will-CallThomas A. Robinso	nas A. Robinson National Stadium
	. Stadium Gates Open Thoras A. Robinso	
2:00 p.m	Makers Wanted Bahamas BowlThom	nas A. Robinson National Stadium
Immediately Following Game .	. Postgame Trophy/Awards Presentation Thomas A. Rob	inson National Stadium – Midfield
Postgame + 3 Hours	. Postgame Press ConferencesThomas A. Robins . Media Postgame WorkroomThomas A. Robinson N	Vational Stadium Media Workroom
9:00 p.m Midnight	Media Hospitality	Atlantis - Coral Towers 6-237

NOTE: Media availability to observe practices is subject to the rules of the participating institutions

HELPFUL HINTS FOR THE MEDIA

PASSPORTS: The Makers Wanted Bahamas Bowl reminds all media that all U.S. citizens coming to the Bowl must have a valid United States Passport for the time of travel. It is possible to secure passports on short notice, but costs will be much higher for the individuals involved and delays in receiving passports are possible during the holiday season. For information on how to obtain a U.S. Passport, visit **passports.state.gov**. For obtaining an expedited passport in a hurry, visit **travel.state.gov/content/travel/en/passports/apply-renew-passport/hurry.html**.

UNITED STATES EMBASSY: The United States Embassy in the Bahamas is located at **42 Queen Street** in Nassau. The American Citizen Services Unit stands ready to help American citizens in The Bahamas – and their loved ones – in emergency situations. American citizens overseas, of course, remain subject to the laws of the country they are in. The American Citizens Services Unit can assist in areas, including: illness/injury, lost/stolen U.S. Passport, arrest/detention, victims of crime, etc.

In case of emergencies involving the death, injury, welfare, or arrest of an American citizen in The Bahamas, please call **242-322-1181**, ext. 1 during business hours (8 a.m.-5 p.m., Monday-Thursday; 8 a.m.-3:30 p.m., Friday), or **242-322-1181**, ext 43111 at all other times. (Please note that the Duty Officer who answers this number will not be able to assist with visa or routine passport matters.) The U.S. Embassy website is **bs.usembassy.gov**.

CELL PHONES/INTERNET: The Makers Wanted Bahamas Bowl staff reminds media that cell phone roaming rates for voice and data usage in the Bahamas can be extremely high per minute. All participants should check with their cell-phone service provider for pertinent information on current international/roaming rates. Phones can be used in "Airplane Mode" in the Bahamas (no data usage) in order to use phone cameras, etc. Atlantis Bahamas has WiFi in rooms (free)/some public areas (daily fee if not staying at Atlantis). Calling cards for public phones located in the resort can be purchased at the Atlantis. You can also use apps like Facebook Messenger, WhatsApp, etc. while using WiFi.

CURRENCY: The legal tender is the Bahamian dollar, which is equivalent to the U.S. dollar. U.S. currency is accepted throughout the Bahamas, as are most major credit cards and traveler's checks. ATMs are located at both Paradise Island and Cable Beach casinos, Rawson Square, major banks and in most hotels.

ELECTRICITY: With standard North American 120-volt/60-cycle AC electrical current, you will be able to operate American laptops, electronics, hairdryers, shavers and other small electrical appliances without adapters.

GETTING AROUND: From the Lynden Pindling International Airport, taxi rates are approximately \$32 to downtown Nassau, \$22 to Cable Beach and \$38 to Paradise Island (plus the \$2 bridge toll to PI) - based on two passengers (extra bags/passengers will cost more). Taxi service is available from the Atlantis to take you into Nassau to visit tourist areas, restaurants, etc. Shared van rides into downtown Nassau from the Atlantis run \$5 per person (you will be dropped off in downtown Nassau near the Government House), while solo taxi rides run \$13 to downtown with higher rates outside the downtown zone. Unshared rides from downtown Nassau back to the Atlantis are \$13 per person (not including the \$2 bridge toll for taxis to get back to Paradise Island).

Ferry boats (water taxis) can take you between Nassau and Paradise Island while at the same time giving you a waterfront view of Nassau Harbour. Tickets can be purchased at the tour desk at Festival Place and at Woodes Rogers Wharf right next door. Tickets cost \$6 per person (plus a suggested \$1 tip for the storyteller who usually accompanies the ride) and the trip is approximately 10 minutes each way. Ferries leave every half hour on the hour from 9:00 a.m. to 6:00 p.m.

City buses, known locally as "jitneys", run in downtown Nassau and Cable Beach several times a day. The cost for a one-way ride is \$1.50 per person, and exact change is required. Pay as you exit the bus.

TIPPING: Restaurants and hotels **automatically add 15%** to all food and beverage checks in lieu of gratuity. For exceptional service you may wish to leave something extra. Bellboys, doormen and porters usually receive \$3 per bag. Taxi drivers should be tipped about 15% of the fare.

CUSTOMS: U.S. citizens out of the country for 48 hours are allowed up to \$800 worth of duty-free merchandise. Less than 48 hours, the duty-free exemption is \$200. Limitations include 32 ounces of tobacco for those over 21 and no more than two liters of alcohol. To make traveling easier, consider packing things you're going to declare separately and keep all your sales receipts.

MEDICAL FACILITIES: Internationally trained doctors are available at the hotels and throughout the Nassau Paradise Island. Two hospitals are fully equipped to respond to emergency medical situations. Princess Margaret Hospital (public) and Doctor's Hospital (private) are both located in Nassau.

Page 16

DRIVING DIRECTIONS

Driving Directions From Lynden Pindling International Airport to the Atlantis Bahamas (11.8 miles):

Go north on US Departures Rd. (0.2 miles), at the roundabout, take first exit onto Windsor Field Rd. (0.4 miles), go through one roundabout (0.4 miles) and stay on Windsor Field Rd., at the next roundabout (0.7 miles), take the first exit to John F. Kennedy Drive and go through two roundabouts, at the third roundabout (4.3 miles), take the first exit onto Prospect Ridge Rd., at the next roundabout (0.8 miles), take the first exit onto West Bay St., continue on West Bay St. (1.9 miles), at the next roundabout, continue on West Bay St. (1.1 miles), turn left onto Marlborough St. (0.1 miles), road becomes Navy Lion Rd. (213 feet), turn right onto Bay St. (1.2 miles), turn left and cross the Sir Sidney Poitier Bridge (0.5 miles), take first right onto Paradise Beach Rd., at the roundabout (0.1 miles), take the first exit and continue (0.2 miles), Atlantis Resort will be on the left.

Driving Directions From Atlantis Bahamas to Thomas A. Robinson National Stadium/ Robinson Stadium Practice Field (4.6 miles):

Head east toward Casino Drive (0.2 miles), at the roundabout, take second exit onto Paradise Island Bridge – Southbound Rd., cross bridge (0.5 miles) – road becomes Mackey St., continue on Mackey St. (1.2 miles), turn right on Wulff Rd., continue on Wulff Rd. (1.3 miles), Wulff Rd. becomes Poinciana Dr., continue on Poinciana Dr. (0.5 miles), at the roundabout, take first exit onto Thompson Blvd., continue on Thompson Blvd. (0.7 miles), turn left on Bahamas Games Blvd., continue on Bahamas Games Blvd. (0.2 miles), Thomas A. Robinson National Stadium will be on the left. Robinson Stadium Practice Field is located behind the National Stadium. **NOTE: If taking cab/tour company to the National Stadium, have them drop you at Western Grandstand entrance (side of stadium with spires on top of the grandstand). If going to the Practice Field, have them drop you at the Eastern Grandstand entrance of the stadium.**

Driving Directions From Atlantis Bahamas to Roscow A.L. Davies Field (5.2 miles)

Head east toward Casino Drive (0.2 miles), at the roundabout, take second exit onto Paradise Island Bridge – Southbound Rd., cross bridge (0.4 miles) – road becomes Mackey St., continue on Mackey St. (1.2 miles), turn right on Wulff Rd., continue on Wulff Rd. (1.3 miles), Wulff Rd. becomes Poinciana Dr. Continue on Poinciana Dr.(0.5 miles), at the roundabout, take first exit onto Thompson Blvd., continue on Thompson Blvd. (0.4 miles), turn left on Moss St., stay on Moss St. (0.1 miles), turn right and follow road (0.7 miles), at roundabout, take first exit onto Celery Dr., stay on Celery Dr. (0.3 miles), Roscow A.L. Davies Field will be on the left.

2019-20 BOWL SCHEDULE

BOWL GAME	MATCHUP	LOCATION TIME/NETWO	<u>)RK</u>
FRIDAY, DEC. 20			
Makers Wanted Bahamas Bowl			
Tropical Smoothie Cafe Frisco Bowl	Utah State vs. Kent State	Frisco, Texas 7:30 p.m./ES	PN2
SATURDAY, DEC. 21			
Celebration Bowl			
New Mexico Bowl			
FBC Mortgage Cure Bowl			
Cheribundi Boca Raton Bowl			
Camellia Bowl			
Mitsubishi Motors Las Vegas Bowl			
R+L Carriers New Orleans Bowl	Appalachian State vs. UAB	New Orleans, La 9 p.m./E	SPN
MONDAY, DEC. 23			
Bad Boy Mowers Gasparilla Bowl	UCF vs. Marshall	Tampa, Fla 2:30 p.m./E	5PN
TUESDAY, DEC. 24			
SoFi Hawai'i Bowl	Hawai'i vs. BYU	Honolulu, Hawaii 8 p.m./E	5PN
THURSDAY, DEC. 26			
Walk-On's Independence Bowl			
Quick Lane Bowl	Pittsburgh vs. Eastern Michigan	Detroit, Mich 8 p.m./E	5PN
FRIDAY, DEC. 27			
Military Bowl, presented by Northrop Grumman			
New Era Pinstripe Bowl	Michigan State vs. Wake Forest	Bronx, N.Y 3:20 p.m./E	SPN
Academy Sports + Outdoors Texas Bowl			
San Diego County Credit Union Holiday Bowl			
Cheez-It Bowl	Air Force vs. Washington State	Phoenix, Ariz 10:15 p.m./E	5PN
SATURDAY, DEC. 28	-		
Camping World Bowl			
Goodyear Cotton Bowl Classic	Memphis vs. Penn State	Arlington, TexasNoon/E	5PN
College Football Playoff Semifinals			
Chick-fil-A Peach Bowl	CFP Semifinal: Oklahoma vs. LSU	Atlanta, Ga 4 or 8 p.m./E.	SPN
PlayStation Fiesta Bowl	CFP Semifinal: Clemson vs. Ohio State .	Glendale, Ariz 4 or 8 p.m./E	SPN
MONDAY, DEC. 30			
SERVPRO First Responder Bowl	WKU vs. Western Michigan	Dallas, Texas 12:30 p.m./E	SPN
Redbox Bowl			
Franklin American Mortgage Music City Bowl	Mississippi State vs. Louisville	Nashville, Tenn 4 p.m./E	SPN
Capital One Orange Bowl	Florida vs. Virginia	Miami Gardens, Fla 8 p.m./E	SPN
TUESDAY, DEC. 31			
Belk Bowl			
Tony the Tiger Sun Bowl			
AutoZone Liberty Bowl			
NOVA Home Loans Arizona Bowl	Wyoming vs. Georgia State	Tuscon, Ariz 4:30 p.m./CB	SSN
Valero Alamo Bowl	Utah vs. Texas	San Antonio, Texas 7:30 p.m./E	5PN
WEDNESDAY, JAN. 1			
Vrbo Citrus Bowl	Michigan vs. Alabama	Orlando, Fla1 p.m.//	ABC
Outback Bowl	Minnesota vs. Auburn	Tampa, Fla1 p.m./E	SPN
Rose Bowl Game, presented by Northwestern Mutu	alOregon vs. Wisconsin	Pasadena, Calif 5 p.m./E	5PN
Allstate Sugar Bowl			
THURSDAY, JAN. 2	, 2		
TicketSmarter Birmingham Bowl	Boston College vs. Cincinnati	Birmingham, Ala 3 p.m./E	SPN
TaxSlayer Gator Bowl			
FRIDAÝ, JAN. 3			
Famous Idaho Potato Bowl	Ohio vs. Nevada	Boise, Idaho	SPN
SATURDAY, JAN. 4			
Lockheed Martin Armed Forces Bowl	Southern Miss vs. Tulane	Fort Worth. Texas 11:30 a.m./E	SPN
MONDAY, JAN. 6			
LendingTree Bowl	Louisiana vs. Miami (Ohio)	Mobile, Ala	SPN
	(0)	·····	
	Fiesta/Peach Winners	New Orleans, La	SPN
	,		
MONDAY, JAN. 13 CFP National Championship NOTE: All times Eastern	Fiesta/Peach Winners	New Orleans, La 8 p.	.m./E

Game Entertainment

PREGAME

Bahamas All-Stars A youth development organization that uses performing arts as a vehicle to train, mentor and empower young people, the Bahamas All-Stars will perform a medley of songs along with the "Star-Spangled Banner" and the National Anthem of The Bahamas ("March On, Bahamaland") prior to the Bahamas Bowl.

DURING THE GAME

Band members from both Buffalo's "Thunder of the East" Marching Band and Charlotte's "Pride of Niner Nation" Marching Band will perform during the game to entertain the crowd at today's Makers Wanted Bahamas Bowl.





HALFTIME

Ira Storr and the Spank Band will bring

their popular brand of Bahamian rhythms to the Makers Wanted Bahamas Bowl halftime for the first time! Formed in 1998 in Nassau, the Spank Band brings a combination of rake-'n-scrape, Calypso and Junkanoo music to the stage, so get ready to get out of your seat and enjoy one of the best local acts in the Bahamas.

SERVPRO Honor-A-Responder Recipient

SERVPRO and the Makers Wanted Bahamas Bowl will honor Bahamas Red Cross Director General Caroline Turnquest with a special presentation for the Red Cross' work after Hurricane Dorian struck the Bahamas.

BETWEEN FIRST & SECOND OUARTERS

Junkanoo Rush Out - Valley Boys

The Bahamas national festival of Junkanoo is a kaleidoscope of colors and sound. One of the biggest Junkanoo groups in New Providence, the Valley Boys, will combine to show off their moves during a rush out between quarters of today's game that is a preview of Junkanoo. It is a performance you can't miss!

POSTGAME

Immediately following the Makers Wanted Bahamas Bowl, the bowl will present the Prime Minister's Trophy to the championship team as well as awards to the Offensive and Defensive Players of the Game.



MAKERS WANTED BAHAMAS BOWL RECORD BOOK

Game Date	Score	Attendance	Weather	Players of the Game
December 24, 2014	WKU 49, Central Michigan 48	13,667	Mostly Cloudy, 79°	QB Brandon Doughty, WKU (offense)
				DE Derik Overstreet, WKU (defense)
December 24, 2015	Western Michigan 45, Middle Tennessee 31	13,123	Mostly Cloudy, 81°	RB Jamauri Bogan, Western Michigan (offense)
				LB Grant DePalma, Western Michigan (defense)
December 23, 2016	Old Dominion 24, Eastern Michigan 20	13,422	Partly Cloudy, 80°	RB Ray Lawry, Old Dominion (offense)
				LB TJ Ricks, Old Dominion (defense)
December 22, 2017	Ohio 41, UAB 6	13,585	Partly Cloudy, 82°	RB Dorian Brown, Ohio (offense)
				S Javon Hagan, Ohio (defense)
December 21, 2018	FIU 35, Toledo 32	13,510	Partly Cloudy, 81°	QB Christian Alexander, FIU (offense)
				LB Edwin Freeman, FIU (defense)

	,,,,,,,,,,,,,,,,,,,,,,,,,,,,,,,,,
INDIVIDUAL	Most Passing Yards
	493-Cooper Rush, Central Michigan 2014 (28-45-1, 7 TD)
RUSHING	486-Brandon Doughty, WKU 2014 (31-42-0, 5 TD)
Most Rushing Attempts	327-Brent Stockstill, Middle Tennessee 2015 (26-39-1, 3 TD)
23-Ray Lawry, Old Dominion 2016 (133 yards)	300-Brogan Roback, Eastern Michigan 2016 (26-46-1, 2 TD)
19-Jamauri Bogan, Western Michigan 2015 (215 yards)	297-Zach Terrell, Western Michigan 2015 (18-26-1, 2 TD)
15-Anthony Jones, FIU 2018 (92 yards)	Most Passing Yards in a Half
14-Anthony Wales, WKU 2014 (95 yards)	350-Brandon Doughty, WKU 2014 (22-30-0, 5 TD; 1st half)
14-Bryant Koback, Toledo 2018 (42 yards)	Most Passing Yards in a Quarter
Most Rushing Yards	255-Cooper Rush, Central Michigan 2014 (13-17-0, 5 TD, 4th quarter) - NCAA bowl record
215-Jamauri Bogan, Western Michigan 2015 (19 attempts)	Most Touchdown Passes
152-Dorian Brown, Ohio 2017 (12 attempts)	7-Cooper Rush, Central Michigan 2014 - NCAA bowl record
133-Ray Lawry, Old Dominion 2016 (23 attempts)	5-Brandon Doughty, WKU 2014
95-Anthony Wales, WKU 2014 (14 attempts)	3-Brent Stockstill, Middle Tennessee 2015
92-Anthony Jones, FIU 2018 (15 attempts)	3-David Washington, Old Dominion 2016
Most Rushing Yards in a Half	3-Eli Peters, Toledo 2018
152-Jamauri Bogan, Western Michigan 2015 (17 attempts, 2nd half)	Highest Completion Percentage (minimum 20 attempts)
Most Rushing Yards – Quarterback	73.8-Brandon Doughty, WKU 2014 (31 of 42)
83-Christian Alexander, FIU 2018 (11 attempts)	69.2-Zach Terrell, Western Michigan 2015 (18 of 26)
43-Eli Peters, Toledo 2018 (5 attempts)	66.7-Brent Stockstill, Middle Tennessee 2015 (26 of 39)
31-A.J. Erdely, UAB 2017 (5 attempts)	65.4-Christian Alexander, FIU 2018 (17 of 26)
30-Nathan Rourke, Ohio (3 attempts)	62.2-Cooper Rush, Central Michigan 2014 (28 of 45)
28-Brogan Roback, Eastern Michigan 2016 (6 attempts)	Most Interceptions
Highest Rushing Yard Average Per Attempt (min. 10 attempts)	1-Cooper Rush, Central Michigan 2014
12.7-Dorian Brown, Ohio 2017 (12 for 152)	1-Brent Stockstill, Middle Tennessee 2015
11.3-Jamauri Bogan, Western Michigan 2015 (19 for 215)	1-Zach Terrell, Western Michigan 2015
7.5-Christian Alexander, FIU 2018 (11 for 83)	1-Brogan Roback, Eastern Michigan 2016
6.8-Anthony Wales, WKU 2014 (14 for 95)	1-David Washington, Old Dominion 2016
6.1-Anthony Jones, FIU 2018 (15 for 92)	
Most Touchdowns Rushing	RECEIVING
4-Jamauri Bogan, Western Michigan 2015	Most Receptions
4-Dorian Brown, Ohio, 2017	8-Corey Davis, Western Michigan 2015 (183 yards, 1 TD)
3-Anthony Jones, FIU 2018	8-Richie James, Middle Tennessee 2015 (126 yards, 2 TD)
1-Leon Allen, WKU 2014	7-Dieuly Aristilde, Eastern Michigan 2016 (80 yards, 0 TD)
1-Anthony Wales, WKU 2014	6-Titus Davis, Central Michigan 2014 (137 yards, 4 TD)
1-Richie James, Middle Tennessee 2015	6-Eddie Daugherty, Eastern Michigan 2016 (72 yards, 0 TD)
1-Maurice Alexander, FIU 2018	6-Andre Wilson, UAB 2017 (56 yards, 0 TD)
1-Bryant Koback, Toledo 2018	6-Andrew Meyer, Ohio 2017 (50 yards, 0 TD)
i Bryant Roback, Toleao 2010	6-Diontae Johnson, Toledo 2018 (98 yards, 1 TD)
PASSING	Most Receiving Yards
Most Pass Attempts	183-Corey Davis, Western Michigan 2015 (8 receptions, 1 TD)
46-Brogan Roback, Eastern Michigan 2016 (26-46-1, 300 yards, 2 TD)	155-Willie McNeal, WKU 2014 (5 receptions, 1 TD)
45-Cooper Rush, Central Michigan 2014 (28-45-1, 300 yards, 7 TD)	137-Titus Davis, Central Michigan 2014 (6 receptions, 4 TD)
45-Cooper Rush, central Michigan 2014 (20-45-1, 455 yalus, 7 15) 45-A.J. Erdely, UAB (24-45-0, 254 yards, 0 TD)	126-Richie James, Middle Tennessee 2015 (8 receptions, 2 TD)
42-Brandon Doughty, WKU 2014 (31-42-0, 486 yards, 5 TD)	109-Jesse Kroll, Central Michigan 2014 (4 receptions, 0 TD)
39-Brent Stockstill, Middle Tennessee 2015 (26-39-1, 327 yards, 3 TD)	Most Receiving Yards in a Half
Most Pass Attempts without an Interception	184-Corey Davis, Western Michigan 2015 (7 receptions, 1st half)
45-A.J. Erdely, UAB 2017	Most Touchdowns Receiving
Most Pass Completions	4-Titus Davis, Central Michigan 2014 (6 receptions, 137 yards) - tied NCAA bowl record
31-Brandon Doughty, WKU 2014 (31-42-0, 486 yards, 5 TD)	2-Richie James, Middle Tennessee 2015 (8 receptions, 126 yards)
28-Cooper Rush, Central Michigan 2014 (28-45-1, 493 yards, 7 TD)	2-Courtney Williams, Central Michigan 2014 (3 receptions, 70 yards)
26-Brent Stockstill, Middle Tennessee 2015 (26-39-1, 327 yards, 3 TD)	2-Jon'Vea Johnson, Toledo 2018 (3 receptions, 49 yards)
26-Brogan Roback, Eastern Michigan 2016 (26-46-1, 300 yards, 2 TD)	Highest Average Per Reception (minimum 3 receptions)
24-A.J. Erdely, UAB 2017 (24-45-0, 254 yards, 0 TD)	31.0-Willie McNeal, WKU 2014 (5 receptions, 155 yards)
Most Consecutive Completions	27.3-Jesse Kroll, Central Michigan 2014 (4 receptions, 109 yards)
9-Christian Alexander, FIU 2018	26.5-Papi White, Ohio 2017 (4 receptions, 106 yards)
	23.3-Courtney Williams, Central Michigan 2014 (3 receptions, 70 yards)
	22.9-Corey Davis, Western Michigan 2015 (8 receptions, 183 yards)
	I

MAKERS WANTED BAHAMAS BOWL RECORD BOOK

TOTAL OFFENSE

Most Plays

53-Cooper Rush, Central Michigan 2014 (8 rushes, 45 passes) 52-Brogan Roback, Eastern Michigan 2016 (6 rushes, 46 passes) 50-A.J. Erdely, UAB 2017 (5 rushes, 45 passes) 48-Brent Stockstill, Middle Tennessee 2015 (9 rushes, 39 passes) 44-Brandon Doughty, WKU 2014 (2 rushes, 42 passes)

Most Total Yards

519-Cooper Rush, Central Michigan 2014 (26 rushing, 493 passing) 490-Brandon Doughty, WKU 2014 (4 rushing, 486 passing) 349-Brent Stockstill, Middle Tennessee 2015 (22 rushing, 327 passing) 328-Brogan Roback, Eastern Michigan 2016 (28 rushing, 300 passing) 307-Eli Peters, Toledo 2018 (43 rushing, 264 passing)

Highest Average Per Play (minimum 40 plays)

11.1-Brandon Doughty, WKU 2014 (44 plays, 490 yards) 9.8-Cooper Rush, Central Michigan 2014 (53 plays, 519 yards) 7.3-Brent Stockstill, Middle Tennessee 2015 (48 plays, 349 yards) 7.2-Eli Peters, Toledo 2018 (43 plays, 307 yards) 6.3-Brogan Roback, Eastern Michigan 2016 (52 plays, 328 yards) Most Touchdowns Responsible For (TDs scored and passed for) 7-Cooper Rush, Central Michigan 2014 (7 pass) - tied NCAA bowl record 5-Brandon Doughty, WKU 2014 (5 pass) 4-Titus Davis, Central Michigan 2014 (4 receiving) 4-Jamauri Bogan, Western Michigan 2015 (4 rush) 4-Dorian Brown, Ohio 2017 (4 rush)

Most Points Responsible For (Points scored and passed for)

42-Cooper Rush, Central Michigan 2014 (7 passing TD) - tied NCAA bowl record 30-Brandon Doughty, WKU 2014 (5 passing TD) 24-Titus Davis, Central Michigan 2014 (4 receiving TD) 24-Jamauri Bogan, Western Michigan 2015 (4 rushing TD) 24-Dorian Brown, Ohio 2017 (4 rushing TD)

ALL-PURPOSE YARDS (Yards from rushing, receiving & runbacks) **Most Plavs**

25-Ray Lawry, Old Dominion 2016 (23 rushing, 2 receiving) 19-Jamauri Bogan, Western Michigan 2015 (19 rushing) 18-Leon Allen, WKU 2014 (13 rushing, 5 receiving) 16-Blake Banham, Eastern Michigan 2016 (13 rushing, 2 receiving, 1 punt return) 16-Bryant Koback, Toledo 2018 (14 rushing, 2 receiving) **Most All-Purpose Yards**

215-Jamauri Bogan, Western Michigan 2015 (215 rushing) 187-Richie James, Middle Tennessee 2015 (61 rushing, 126 receiving) 183-Corey Davis, Western Michigan 2015 (183 receiving) 175-Willie McNeal, WKU 2014 (155 receiving, 20 kickoff return) 165-Andre Wilson, UAB 2017 (58 receiving, 5 punt return, 102 kickoff return) Highest Average Per Play (minimum 10 plays) 18.7-Richie James, Middle Tennessee 2015 (187 yards, 10 plays)

15.0-Andre Wilson, UAB 2017 (165 yards, 11 plays) 11.3-Jamauri Bogan, Western Michigan 2015 (215 yards, 19 plays) 7.1-Anthony Wales, WKU 2014 (107 yards, 15 plays) 5.8-Ray Lawry, Old Dominion 2016 (147 yards, 25 plays)

TANDEM YARDS (Yardage from rushing and receiving) **Most Plays**

25-Ray Lawry, Old Dominion 2016 (133 rushing yards, 14 receiving yards) 19-Jamauri Bogan, Western Michigan 2015 (215 rushing yards) 18-Leon Allen, WKU 2014 (52 rushing yards, 45 receiving yards) 16-Bryant Koback, Toledo 2018 (42 rushing yards, 11 receiving yards) 15-Anthony Wales, WKU 2014 (95 rushing yards, 12 receiving yards) 15-Blake Banham, Eastern Michigan 2016 (63 rushing yards, 18 receiving yards) **Most Tandem Yards** 215-Jamauri Bogan, Western Michigan 2015 (19 rushing)

187-Richie James, Middle Tennessee 2015 (2 rushing, 8 receiving) 183-Corey Davis, Western Michigan 2015 (8 receiving) 152-Dorian Brown, Ohio 2017 (12 rushing)

147-Ray Lawry, Old Dominion 2016 (23 rushing, 2 receiving) Highest Average Per Play (minimum 10 plays)

18.7-Richie James, Middle Tennessee 2015 (10 plays, 187 yards)

12.7-Dorian Brown, Ohio 2017 (12 plays, 152 yards)

11.3-Jamauri Bogan, Western Michigan 2015 (19 plays, 215 yards)

7.1-Anthony Wales, WKU 2014 (15 plays, 107 yards)

5.8-Ray Lawry, Old Dominion 2016 (25 plays, 147 yards)

SCORING

Most Points Scored - Non-Kicker

24-Titus Davis, Central Michigan 2014 (4 receiving TD) 24-Jamauri Bogan, Western Michigan 2015 (4 rushing TD) 24-Dorian Brown, Ohio 2017 (4 rushing TD) 18-Richie James, Middle Tennessee 2015 (1 rushing TD, 2 receiving TD) 18-Anthony Jones, FIU 2018 (3 rushing TD) Most Points - Kicker 9-Andrew Haldeman, Western Michigan 2015 (1 FG, 6 PAT) 8-Paul Fricano, Eastern Michigan 2016 (2 FG, 2 PAT) 7-Cody Clark, Middle Tennessee 2015 (1 FG, 4 PAT) 6-Brian Eavey, Central Michigan 2014 (6 PAT) 6-Garrett Schwettman, WKU 2014 (6 PAT) 6-Brad Davis, Old Dominion 2016 (1 FG, 3 PAT) 6-Nick Vogel, UAB 2017 (2 FG) 6-Jameson Vest, Toledo 2018 (1 FG, 3 PAT) Most Points Rushing 24-Jamauri Bogan, Western Michigan 2015 24-Dorian Brown, Ohio 2017 18-Anthony Jones, FIU 2018 6-Leon Allen, WKU 2014 6-Anthony Wales, WKU 2014 6-Richie James, Middle Tennessee 2015 6-Maurice Alexander, FIU 2018 6-Bryant Koback, Toledo 2018 Most Points Receiving 24-Titus Davis, Central Michigan 2014 12-Courtney Williams, Central Michigan 2014 12-Richie James, Middle Tennessee 2015 12-Jon'Vea Johnson, Toledo 2018 **Most Touchdowns**

4-Titus Davis, Central Michigan 2014 (4 receiving TD) 4-Jamauri Bogan, Western Michigan 2015 (4 rushing TD) 4-Dorian Brown, Ohio 2017 (4 rushing TD) 3-Richie James, Middle Tennessee 2015 (1 rushing TD, 2 receiving TD) 3-Anthony Jones, FIU 2018 (3 rushing TD)

FIELD GOALS/EXTRA POINTS

Most Field Goals

2-Paul Fricano, Eastern Michigan 2016 (24 yards, 19 yards) 2-Nick Vogel, UAB 2017 (34 yards, 25 yards) 1-Cody Clark, Middle Tennessee 2015 (23 yards) 1-Andrew Haldeman, Western Michigan 2015 (47 yards) 1-Brad Davis, Old Dominion 2016 (34 yards) 1-Jameson Vest, Toledo 2018 (28 yards) Most Field Goal Attempts 3-Nick Vogel, UAB 2017 (47, blocked; 34, good; 25, good) 2-Andrew Haldeman, Western Michigan 2015 (30, miss; 47, good) 2-Paul Fricano, Eastern Michigan 2016 (24, good; 19, good) 1-Garrett Schwettman, WKU 2014 (36, miss) 1-Cody Clark, Middle Tennessee 2015 (23, good) 1-Brad Davis, Old Dominion 2016 (34, good) 1-Jameson Vest, Toledo 2018 (28, good) **Longest Field Goal** 47-Andrew Haldeman, Western Michigan 2015 34-Brad Davis, Old Dominion 2016 34-Nick Vogel, UAB 2017 28-Jameson Vest, Toledo 2018 24-Paul Fricano, Eastern Michigan 2016 Longest Field Goal Attempt 47-Andrew Haldeman, Western Michigan 2015 (made) 47-Nick Vogel, UAB 2017 (blocked) 36-Garrett Schwettman, WKU 2014 (missed) 34-Brad Davis, Old Dominion 2016 (made) 34-Nick Vogel, UAB 2017 (made) **Most Extra-Point Kick Attempts** 6-Brian Eavey, Central Michigan 2014 (6 made) 6-Garrett Schwettman, WKU 2014 (6 made) 6-Andrew Haldeman, Western Michigan 2015 (6 made) 6-Louie Zervos, Ohio 2017 (5 made) 5-Jose Borregales, FIU 2018 (5 made)

MAKERS WANTED BAHAMAS BOWL RECORD BOOK

Most Extra Point Kicks Made

6-Brian Eavey, Central Michigan 2014 (6 attempts)
6-Garrett Schwettman, WKU 2014 (6 attempts)
6-Andrew Haldeman, Western Michigan 2015 (6 attempts)
5-Louie Zervos, Ohio 2017 (6 attempts)
5-Jose Borregales, FIU 2018 (5 attempts)
Most Two-Point Conversions
1-Eli Peters, FIU 2018 (pass attempt completed)

Most Two-Point Conversion Attempts

1-Cooper Rush, Central Michigan 2014 (pass attempt failed) 1-Eli Peters, FIU 2018 (pass attempt completed)

PUNTING

Most Punts5-Matt Bonadies, Middle Tennessee 2015 (224 yards, 44.8 average)5-Joel Dixon, UAB 2017 (209 yards, 41.8 average)5-Bailey Flint, Toledo 2018 (227 yards, 45.4 average)4-Ron Coluzzi, Central Michigan 2014 (77 yards, 19.2 average)4-J. Schroeder, Western Michigan 2015 (122 yards, 30.5 average)4-Bailey Cate, Old Dominion 2016 (158 yards, 39.5 average)4-Michael Farkas, Ohio 2017 (173 yards, 43.2 average)4-Stone Wilson, FIU 2018 (167 yards, 41.8 average)

Longest Punt

54-Michael Farkas, Ohio 2017 54-Bailey Flint, Toledo 2018 52-Matt Bonadies, MIddle Tennessee 2015

52-Matt Bonadies, Middle Tennessee 201 52-Stone Wilson, FIU 2018

50-Joel Dixon, UAB 2017

Highest Punting Average (minimum 3 punts)

45.4-Bailey Flint, Toledo 2018 (5 punts, 227 yards) 44.8-Matt Bonadies, Middle Tennessee 2015 (5 punts, 224 yards) 43.2-Michael Farkas, Ohio 2017 (4 punts, 173 yards) 41.8-Joel Dixon, UAB 2017 (5 punts, 209 yards) 41.8-Stone Wilson, FIU 2018 (4 punts, 167 yards)

PUNT RETURNS

Most Punt Returns

2-Ed Batties, Middle Tennessee 2015 (5 yards)

Most Punt Return Yards 34-Kylan Nelson, Ohio 2017 (1 return) 23-Papi White, Ohio 2017 (1 return) 21-Diontae Johnson, Toledo 2018 (1 return) 5-Ed Batties, Middle Tennessee 2015 (2 returns) 5-Andre Wilson, UAB 2017 (1 return)

Highest Punt Return Average (minimum 2 returns) 2.5-Ed Batties, Middle Tennessee 2015 (2 returns, 5 yards)

2.5-Ed Battles, Middle Tennessee 2015 (2 return **Punt Returns for Touchdown** Has not occurred

KICK RETURNS

Most Kickoff Returns

5-Jaron Johnson, Eastern Michigan 2016 (89 yards) 4-Darius Phillips, Western MIchigan 2015 (88 vards) 4-Andre Wilson, UAB 2017 (102 yards) 3-Zach Pascal, Old Dominion 2016 (78 yards) 2-Ed Batties, Middle Tennessee 2015 (56 yards) 2-Amari Coleman, Central Michigan 2014 (33 yards) 2-Courtney Williams, Central Michigan 2014 (28 yards) 2-Demetrius Davis, UAB 2017 (19 yards) 2-Bryce Singleton, FIU 2018 (20 yards) **Most Kickoff Return Yards** 102-Andre Wilson, UAB 2017 (4 returns) 89-Jaron Johnson, Eastern Michigan 2016 (5 returns) 88-Darius Phillips, Western Michigan 2015 (4 returns) 78-Zach Pascal, Old Dominion 2016 (3 returns) 56-Ed Batties, Middle Tennesee 2015 (2 returns) Highest Kickoff Return Average (minimum 2 returns) 28.0-Ed Batties, Middle Tennessee 2015 (2 returns, 56 yards) 26.0-Zach Pascal, Old Dominion 2016 (3 returns, 78 yards) 25,5-Andre Wilson, UAB 2017 (4 returns, 102 yards) 22.0-Darius Phillips, Western Michigan 2015 (4 returns, 88 yards) 17.8-Jaron Johnson, Eastern Michigan 2016 (5 returns, 89 yards)

Kickoff Returns for Touchdown

LONGEST PLAYS

Longest Rush 74t-Dorian Brown, Ohio 2017 62t-Jamauri Bogan, Western Michigan 2015 61-Jamauri Bogan, Western Michigan 2015 46t-Jamauri Bogan, Western Michigan 2015 46t-Richie James, Middle Tennessee 2015 Longest Rushing Touchdown 74t-Dorian Brown. Ohio 2017 62t-Jamauri Bogan, Western Michigan 2015 46t-Jamauri Bogan, Western Michigan 2015 46t-Richie James, Middle Tennessee 2015 30t-Anthony Jones, FIU 2018 Longest Pass 80t-Zach Terrell to Corey Davis, Western Michigan 2015 75t-Cooper Rush to Jesse Kroll (47 yards), lateral to Deon Butler (11 yards), lateral to Courtney Williams (2 yards) and lateral to Titus Davis (15 yards), Central Michigan 2014 68t-Zach Terrell to Daniel Braverman, Western Michigan 2015 56t-Nathan Rourke to Papi White, Ohio 2017 55t-Brandon Doughty to Willie McNeal, WKU 2014 Longest Passing Touchdown 80t-Zach Terrell to Corey Davis, Western Michigan 2015 75t-Cooper Rush to Jesse Kroll (47 yards), lateral to Deon Butler (11 yards), lateral to Courtney Williams (2 yards) and lateral to Titus Davis (15 yards), Central Michigan 2014 68t-Zach Terrell to Daniel Braverman, Western Michigan 2015 56t-Nathan Rourke to Papi White, Ohio 2017 55t-Brandon Doughty to Willie McNeal, WKU 2014 Longest Punt Returns 34-Kylan Nelson, Ohio 2017 23-Papi White, Ohio 2017 21-Diontae Johnson, Toledo 2018 5-Ed Batties, Middle Tennessee 2015 5-Andre Wilson, UAB 2017 Longest Kickoff Returns 45-Andre Wilson, UAB 2017 32-Ed Batties, Middle Tennessee 2015 29-Darius Phillips, Western Michigan 2015 29-Zach Pascal, Old Dominion 2016 28-Darius Phillips, Western Michigan 2015 Longest Interception Returns 29-Rontavious Atkins, Western Michigan 2015 27-Vince Calhoun, Eastern Michigan 2016 16-Cam Thomas, WKU 2014 **Longest Fumble Returns** 27-Tony Annese, Central Michigan 2014 5-DeDarallo Blue, Toledo 2018 1-Darius Phillips, Western Michigan 2015 DEFENSE **Most Total Tackles** 12-Grant DePalma (LB), Western Michigan 2015 11-Jamez Brickhouse (CB), Old Dominion 2016 11-Christian Byrum (S), Old Dominion 2016 10-Justin Cherocci (LB), Central Michigan 2014 9-Tony Annese (S), Central Michigan 2014 9-Anthony Wilson (LB), Old Dominion 2016 9-Javon Hagan (S), Ohio 2017

Most Solo Tackles

8-Jamez Brickhouse (CB), Old Dominion 2016 6-Javon Hagan (S), Ohio 2017 6-Tuzar Skipper (DE), Toledo 2018 5-Daeshawn Bertram (LB), WKU 2014 5-Rontavious Atkins (S), Western Michigan 2015 5-Grant DePalma (LB), Western Michigan 2015 5-Jamarcus Howard (CB), Middle Tennessee 2015 5-Anthony Wilson (LB), Old Dominion 2016 5-Edwin Freeman (LB), FIU 2018

MAKERS WANTED BAHAMAS BOWL RECORD BOOK

Most Assisted Tackles

8-Christian Byrum (S), Old Dominion 2016 7-Grant DePalma (LB), Western Michigan 2015 6-Tony Annese (S), Central Michigan 2014 6-Justin Cherocci (LB), Central Michigan 2014 6-Branden Leston (S), WKU 2014 6-Anthony Rush (DT), UAB 2017 6-Sage Lewis (LB), FIU 2018 Most Tackles for Loss 2.5-Derik Overstreet (DE), WKU 2014 (-14 yards) 2-Cleveland Smith (DT), Western Michigan 2015 (-2 yards) 2-Pat O'Connor (DE), Eastern Michigan 2016 (-4 yards) 2-Chad Moore (LB), Ohio 2017 (-3 yards) 1.5-Dejon Brown (LB), WKU 2014 (-4 yards) 1.5-Gavin Rocker (DE), WKU 2014 (-4 yards) 1.5-Keion Adams (DE), Western Michigan 2015 (-10 yards) 1.5-Anthony Johnson (DT), FIU 2018 (-3 yards) Most Quarterback Sacks 2-Derik Overstreet (DE), WKU 2014 (-13 yards) 1-by seven players Most Pass Breakups 4-Wonderful Terry (CB), WKU 2014 2-Ronald Zamort (CB), Western Michigan 2015 2-Javon Hagan (S), Ohio 2017 2-Jalen Fox (CB), Ohio 2017 2-Duke Culver (S), UAB 2017 Most Interceptions 1-Cam Thomas (CB), WKU 2014 (16 yards)

1-Justin Akins (DE), Middle Tennessee 2015 (0 yards) 1-Rontavious Atkins (S), Western MIchigan 2015 (29 yards) 1-Vince Calhoun (S) Eastern Michigan 2016 (27 yards) 1-Denzel Williams (S), Old Dominion 2016 (O yards) Interceptions Returned for Touchdown

Has not occurred Most Fumbles Forced 1-by 11 players **Most Fumbles Recovered** 1-Tony Annese (S), Central Michigan 2014 (27 yards) 1-Justin Cherocci (LB), Central Michigan 2014 (Oyards)

1-Darius Phillips (CB), Western Michigan 2015 (1 yard) 1-DeDarallo Blue (STAR), Toledo 2018 (5 yards)

1-Rishard Dames (CB), FIU 2018 (0 yards)

Fumbles Returned for Touchdown Has not occurred

HALFTIME

Most Yards Rushing 79-Dorian Brown, Ohio 2017 (4 attempts) **Most Yards Passing** 305-Brandon Doughty, WKU 2014 (22-28-0, 5 TD) **Most Pass Completions** 22-Brandon Doughty, WKU 2014 (28 attempts) Most Pass Receptions 7-Corey Davis, Western Michigan 2015 (184 yards) Most Yards Receiving 184-Corey Davis, Western Michigan 2015 (7 receptions) **Most Total Offense Yards** 353-Brandon Doughty, WKU 2014 (3 rushing, 350 passing)

MILESTONE GAMES

100-Yard Rushing Games 215-Jamauri Bogan, Western Michigan 2015 (19 attempts, 4 TD) 152-Dorian Brown, Ohio 2017 (12 attempts, 4 TD) 133-Ray Lawry, Old Dominion 2016 (23 attempts, 0 TD) **100-Yard Receiving Games** 183-Corey Davis, Western Michigan 2015 (8 receptions, 1 TD) 155-Willie McNeal, WKU 2014 (5 receptions, 1 TD) 137-Titus Davis, Central Michigan 2014 (4 receptions, 4 TD) 126-Richie James, Middle Tennessee 2015 (8 receptions, 2 TD) 109-Jesse Kroll, Central Michigan 2014 (4 receptions, 0 TD) 106-Papi White, Ohio 2017 (4 receptions, 1 TD) 101-Daniel Braverman, Western Michigan 2015 (5 receptions, 1 TD) **300-Yard Passing Games** 493-Cooper Rush, Central Michigan 2014 (28-45-1, 7 TD) 486-Brandon Doughty, WKU 2014 (31-42-0, 5 TD)

327-Brent Stockstill, MIddle Tennessee 2015 (26-39-1, 3 TD) 300-Brogan Roback, Eastern Michigan 2016 (26-46-1, 2 TD)

MAKERS WANTED BAHAMAS BOWL WINNING HEAD COACHES



2014: WKU Jeff Brohm



2015: Western Michigan P.J. Fleck



2016: Old Dominion **Bobby Wilder**



2017: Ohio Frank Solich



2018: FIU **Butch Davis**

Page 23

MAKERS WANTED BAHAMAS BOWL RECORD BOOK

TEAM

SCORING

Most Points Scored 49-WKU 2014 48-Central Michigan 2014 45-Western MIchigan 2015 41-Ohio 2017 35-FIU 2018 Most Points Scored in Defeat 48-Central Michigan 2014 **Most Points Scored - Half** 42-WKU 2014 (1st half) 34-Central Michigan 2014 (2nd half) 28-Western MIchigan 2015 (2nd half) Most Points Scored - 1st Quarter 21-WKU 2014 17-MIddle Tennessee 2015 17-Western Michigan 2015 Most Points Scored - 2nd Quarter 21-WKU 2014 14-0hio 2017 14-FIU 2018 Most Points Scored - 3rd Quarter 17-Eastern Michigan 2016 14-0hin 2017 Most Points Scored - 4th Quarter 34-Central Michigan 2014 21-Western Michigan 2015 **Most Consecutive Points Scored** 34-Central Michigan 2014 (11:37-0:00 4th quarter) 21-Western Michigan 2015 (8:07 1st quarter-10:03 2nd quarter) 21-Western Michigan 2015 (0:41 2nd quarter-8:55 3rd ouarter) Most Touchdowns 7-WKU 2014 7-Central Michigan 2014 6-Western Michigan 2015 6-Ohio 2017 5-FIU 2018 Largest Deficit Overcome to Win

10-FIU 2018 (0-10; 0:12, 1st quarter)

FIRST DOWNS

Most First Downs 30-WKU 2014 28-Central Michigan 2014 28-Eastern Michigan 2016 26-FIU 2018 24-Ohio 2017 **Most Rushing First Downs** 13-Old Dominion 2016 11-Ohio 2017 10-Western Michigan 2015 10-FIU 2018 8-Eastern Michigan 2016 8-Toledo 2018 **Most Passing First Downs** 22-WKU 2014 20-Central Michigan 2014 16-Eastern Michigan 2016 13-FIU 2018 12-Toledo 2018 Most First Downs by Penalty 4-Eastern Michigan 2016 4-Ohio 2017 4-UAB 2017 3-FIU 2018 2-Central Michigan 2014 2-WKU 2014

RUSHING

Most Attempts 43-FIU 2018 41-Western Michigan 2015 39-Old Dominion 2016 38-Eastern Michigan 2016 32-WKU 2014 32-Ohio 2017 **Most Net Rushing Yards** 282-Western Michigan 2015 249-Ohio 2017 236-FIU 2018 206-Old Dominion 2016 170-Eastern Michigan 2016 Most Rushing Yards in a Half 183-Western Michigan 2015 (2nd half) 145-Ohio 2017 (1st half) 143-FIU 2018 (2nd half) 121-Old Dominion 2016 (2nd half) 114-Eastern Michigan 2016 (2nd half) **Highest Average Per Rush** 7.8-Ohio 2017 (32 for 249) 6.9-Western Michigan 2015 (41 for 282) 5.5-FIU 2018 (43 for 236) 5.3-Old Dominion 2016 (39 for 206) 5.0-WKU 2014 (32 for 161) **Most Touchdowns Rushing** 4-Western Michigan 2015 4-Ohio 2017 4-FIU 2018 2-WKU 2014

1-Middle Tennessee 2015 1-Toledo 2018

PASSING/RECEIVING Most Pass Attempts

47-Eastern Michigan 2016 45-Central Michigan 2014 45-UAB 2017 47-W/KII 2014 39-Middle Tennessee 2015 **Most Pass Completions** 31-WKU 2014 28-Central Michigan 2014 26-Middle Tennessee 2015 26-Eastern Michigan 2016 24-UAB 2017 **Most Net Passing Yards** 493-Central Michigan 2014 486-WKU 2014 331-Western Michigan 2015 327-Middle Tennessee 2015 300-Eastern Michigan 2016 Most Net Passing Yards in a Half 350-WKU 2014 (1st half) 291-Central Michigan 2014 (2nd half) 233-Western Michigan 2015 (1st half) 203-Central Michigan 2014 (1st half) 198-Middle Tennessee 2015 (1st half) Most Touchdown Passes 7-Central Michigan 2014 - NCAA bowl record 5-WKU 2014 3-Middle Tennessee 2015 3-Old Dominion 2016 3-Toledo 2018 Highest Completion Percentage (min. 20 attempts) 73.8-WKU 2014 (31 of 42) 70.4-Western Michigan 2015 (19 of 27) 66.7-Middle Tennessee 2015 (26 of 39) 66.7-FIU 2018 (18 of 27) 63.6-Ohio 2017 (14 of 22)

Highest Average Per Attempt 12.3-Western Michigan 2015 (27 for 331) 11.6-WKU 2014 (42 for 486) 11.0-Central Michigan 2014 (45 for 493) 9.5-Ohio 2017 (22 for 210) 9.4-Old Dominion 2016 (20 for 188) **Highest Average Per Completion** 17.6-Central Michigan 2014 (28 for 493) 17.4-Western Michigan 2015 (19 for 331) 17.1-Old Dominion 2016 (11 for 188) 15.7-WKU 2014 (31 for 486) 15.0-Ohio 2017 (14 for 210) Most Interceptions 1-Central Michigan 2014 1-Middle Tennessee 2015 1-Western Michigan 2015 1-Eastern Michigan 2016 1-Old Dominion 2016 TOTAL OFFENSE **Most Plavs** 85-Eastern Michigan 2016 74-Central Michigan 2014 74-WKU 2014 70-UAB 2017 70-FIU 2018 **Most Total Yards** 647-WKU 2014 613-Western Michigan 2015 607-Central Michigan 2014 470-Eastern Michigan 2016 459-Ohio 2017 459-FIU 2018 **Highest Average Per Play** 9.0-Western Michigan 2015 (68 for 613) 8.7-WKU 2014 (74 for 647) 8.5-Ohio 2017 (54 for 459)

8.2-Central Michigan 2014 (74 for 607)

6.8-Middle Tennessee 2015 (65 for 442)

FUMBLES

Most Fumbles 4-FIU 2018 3-WKU 2014 2-Western Michigan 2015 2-Ohio 2017 1-by four teams **Most Fumbles Lost** 2-WKU 2014 1-Middle Tennessee 2015 1-FIU 2018 1-Toledo 2018

PENALTIES

Most Penalties 9-WKU 2014 9-Western Michigan 2015 8-Central Michigan 2014 8-UAB 2017 7-FIU 2018 **Most Penalty Yards** 105-WKU 2014 77-Central Michigan 2014 70-Ohio 2017 65-Old Dominion 2016 62-Western Michigan 2015

Page 24

MAKERS WANTED BAHAMAS BOWL RECORD BOOK

PUNTING

Most Punts 5-Middle Tennessee 2015 5-UAB 2017 5-Toledo 2018 4-Central Michigan 2014 4-Western Michigan 2015 4-Old Dominion 2016 4-Ohio 2017 4-FIU 2018 **Most Punting Yards** 227-Toledo 2018 224-Middle Tennessee 2015 209-IIAB 2017 173-Ohio 2017 167-FIU 2018 Highest Punting Average 45.4-Toledo 2018 (5 for 227) 44.8-Middle Tennessee 2015 (5 for 224) 43.2-Ohio 2017 (4 for 173) 41.8-UAB 2017 (5 for 209) 41.8-FIU 2018 (4 for 167) **Highest Net Punting Average** 40.0-Middle Tennessee 2015 39.5-Old Dominion 2016 37.4-Toledo 2018 37.0-Ohio 2017 36.5-FIU 2018 **Most Punts Inside the 20** 2-Middle Tennessee 2015 2-Eastern Michigan 2016 2-Old Dominion 2016 2-Toledo 2018 1-by three teams PUNT RETURNS Most Punt Returns 2-Middle Tennessee 2015 2-Ohio 2017 1-bv five teams **Most Punt Return Yards** 57-Ohio 2017 21-Toledo 2018 5-Middle Tennessee 2015 5-UAB 2017

4-Western Michigan 2015 **Highest Punt Return Average** 28.5-Ohio 2017 (2 for 57 yards) 21.0-Toledo 2018 (1 for 21 vards) 5.0-UAB 2017 (1 for 5 yards)

4.0-Western Michigan 2015 (1 for 4 yards) 2.5-Middle Tennessee 2015 (2 for 5 yards) **Punt Returns for Touchdown** Has not occurred

KICK RETURNS

Most Kickoff Returns 6-UAB 2017 5-Western Michigan 2015 5-Eastern Michigan 2016 4-Central Michigan 2014 3-Old Dominion 2016 3-FIU 2018 **Most Kickoff Return Yards** 121-UAB 2017 111-Western Michigan 2015 89-Eastern Michigan 2016 78-Old Dominion 2016 61-Central Michigan 2014

Highest Kickoff Return Average

28.0-Middle Tennessee 2015 (2 for 56) 26.0-Old Dominion 2016 (3 for 78) 22.2-Western Michigan 2015 (5 for 111) 22.0-Toledo 2018 (1 for 22) 20.2-UAB 2017 (6 for 121) **Kickoff Returns for Touchdown** Has not occurred

INTERCEPTIONS

Most Interceptions 1-WKU 2014 1-Middle Tennessee 2015 1-Western Michigan 2015 1-Eastern Michigan 2016 1-Old Dominion 2016 **Most Interception Return Yards** 29-Western Michigan 2015 27-Eastern Michigan 2016 16-WKU 2014 Interceptions Returned for Touchdown Has not occurred

FUMBLES (DEFENSE)

Most Fumbles Forced 3-Toledo 2018 2-UAB 2017 1-by six teams **Most Fumbles Recovered** 2-Central Michigan 2014 1-Western Michigan 2015 1-FIU 2018 1-Toledo 2018 Most Fumbles Returned 2-Central Michigan 2014 1-Western Michigan 2015 1-FIU 2018 1-Toledo 2018 Most Fumble Return Yardage 27-Central Michigan 2014 5-Toledo 2018 1-Western Michigan 2015 **Fumbles Returned for Touchdown** Has not occurred

TIME OF POSSESSION

Most Time of Possession 34:48-Western Michigan 2015 33:11-FIU 2018 32:51-Central Michigan 2014 32:30-Eastern Michigan 2016 30:26-Ohio 2017

THIRD-DOWN CONVERSIONS

Most Third-Down Conversions 13-Eastern Michigan (20 attempts) 9-FIU 2018 (15 attempts) 8-WKU 2014 (12 attempts) 6-Central Michigan 2014 (12 attempts) 5-Middle Tennessee 2015 (14 attempts) 5-Old Dominion 2016 (11 attempts) **Most Third-Down Conversion Attempts** 20-Eastern Michigan 2016 (13 made) 15-UAB 2017 (3 made) 15-FIU 2018 (9 made) 14-Middle Tennessee 2015 (5 made) 12-Central Michigan 2014 (6 made) 12-WKU 2014 (8 made) 12-Western Michigan 2015 (3 made)

FOURTH-DOWN CONVERSIONS

Most Fourth-Down Conversions 2-Toledo 2018 (2 attempts) 1-Central Michigan 2014 (2 attempts) 1-WKU 2014 (1 attempt) 1-Western Michigan 2015 (1 attempt) 1-Old Dominion 2016 (1 attempt) 1-FIU 2018 (2 attempts) Most Fourth-Down Conversion Attempts 2-Central Michigan 2014 (1 made) 2-Middle Tennessee 2015 (0 made) 2-UAB 2017 (0 made) 2-FIU 2018 (1 made) 2-Toledo 2018 (2 made)

FIELD GOALS/EXTRA POINTS Most Field Goals

2-Eastern Michigan 2016 (2 attempts) 2-UAB 2017 (3 attempts) 1-Middle Tennessee 2015 (1 attempt) 1-Western Michigan 2015 (2 attempts) 1-Old Dominion 2016 (1 attempt) 1-Toledo 2018 (1 attempt) **Most Field Goal Attempts** 3-UAB 2017 (2 made) 2-Western Michigan 2015 (1 made) 2-Eastern Michigan 2016 (2 made) 1-WKU 2014 (0 made) 1-Middle Tennessee 2015 (1 made) 1-Old Dominion 2016 (1 made) 1-Toledo 2018 (1 made) Most Extra-Point Kick Attempts 7-WKU 2014 (7 made) 6-Central Michigan 2014 (6 made) 6-Western Michigan 2015 (6 made) 6-Ohio 2017 (5 made) 5-FIU 2018 (5 made) Most Extra-Point Kicks Made 7-WKU 2014 (7 attempts) 6-Central Michigan 2014 (6 attempts) 6-Western Michigan 2015 (6 attempts) 5-Ohio 2017 (6 attempts) 5-FIU 2018 (5 attempts) Most Two-Point Conversions 1-Toledo 2018 (1 attempt) Most Two-Point Conversion Attempts 1-Central Michigan 2014 (0 made) 1-Toledo 2018 (1 made)

DEFENSE

Most Total Tackles 90-Old Dominion 2016 76-Middle Tennessee 2015 74-WKU 2014 71-Toledo 2018 69-Central Michigan 2014 Most Solo Tackles 44-Old Dominion 2016 41-Ohio 2017 40-Middle Tennessee 2015 39-Central Michigan 2014 38-Western Michigan 2015 Most Assisted Tackles 46-Old Dominion 2016 42-WKU 2014 38-Eastern Michigan 2016 38-Toledo 2018 36-Middle Tennessee 2015

Page 25

MAKERS WANTED BAHAMAS BOWL RECORD BOOK

Most Tackles for Loss 8-WKU 2014 (-27 yards) 6-Western Michigan 2015 (-22 yards) 5-Eastern Michigan 2016 (-16 yards) 5-FIU 2018 (-14 yards) 4-Middle Tennessee 2015 (-7 yards) Most Tackles for Loss Yardage -27-WKU 2014 (8 tackles) -22-Western Michigan 2015 (6 tackles) -16-Eastern Michigan 2016 (5 tackles) -14-UAB 2017 (3 tackles) -14-FIU 2018 (5 tackles) Most Quarterback Sacks 4-WKU 2014 (-19 yards) 3-Western Michigan 2015 (-19 yards) 2-Middle Tennessee 2015 (-5 yards) 1-Eastern Michigan 2016 (-5 yards) 1-FIU 2018 (-6 yards) Most Sack Yardage -19-WKU 2014 (4 sacks) -19-Western Michigan 2015 (3 sacks) -6-FIU 2018 (1 sack) -5-Middle Tennessee 2015 (2 sacks) -5-Eastern Michigan 2016 (1 sack) Most Pass Breakups 7-0hio 2017 6-WKU 2014 6-Western Michigan 2015 5-FIU 2018 4-Middle Tennessee 2015

COMBINED

SCORING

Most Points Scored 97-WKU 49, Central Michigan 48 2014 Most Points Scored - Half 56-WKU 42, Central Michigan 14 2014 (1st half) Most Points Scored - First Quarter 34-Middle Tennessee 17, Western Michigan 17 2015 Most Points Scored - Second Quarter 28-WKU 21, Central Michigan 7 2014 Most Points Scored - Third Quarter 24-Eastern Michigan 17, Old Dominion 7 2016 Most Points Scored - Fourth Quarter 34-Central Michigan 34, WKU 0 2014 Most Touchdowns 14-WKU 7, Central Michigan 7 2014

FIRST DOWNS

Most First Downs 58-WKU 30, Central Michigan 28 2014 Most Rushing First Downs 21-Old Dominion 13, Eastern Michigan 8 2016 Most Passing First Downs 42-WKU 22, Central Michigan 20 2014 Most First Downs by Penalty 8-Ohio 4, UAB 4 2017

RUSHING Most Attempts 77-Old Dominion 39, Eastern Michigan 38 2016 Most Net Rushing Yards 397-Western Michigan 282, Middle Tennessee 115 2015 Most Rushing Yards in a Half

235-Old Dominion 121, Eastern Michigan 114 2016 (2nd half) Most Touchdowns Rushing

5-Western Michigan 4, Middle Tennessee 1 2015 5-FIU 4, Toledo 1 2018 PASSING/RECEIVING

Most Pass Attempts 87-Central Michigan 45, WKU 42 2014 **Most Pass Completions** 59-WKU 31, Central Michigan 28 2014 **Most Net Passing Yards** 979-Central Michigan 493, WKU 486 2014 - NCAA bowl record Most Net Passing Yards in a Half 553-WKU 350, Central Michigan 203 2014 (first half) **Most Touchdown Passes** 12-Central Michigan 7, WKU 5 2014 - NCAA bowl record **Highest Completion Percentage** 68.2-45 of 66; Middle Tennessee (26/39), Western Michigan (19/27) 2015 **Highest Average Per Attempt** 11.3-87 for 979; WKU (42-486), Central Michigan (45-493) 2014 **Highest Average Per Completion** 16.6-59 for 979; Central Michigan (28-493), WKU (31-486) 2014 Most Interceptions 2-Middle Tennessee 1, Western Michigan 1 2015 2-Eastern Michigan 1, Old Dominion 1 2016 **TOTAL OFFENSE** Most Plays

148-Central Michigan 74, WKU 74 2014 Most Total Yards 1254-WKU 647, Central Michigan 607 2014 Highest Average Per Play 8.5-148 for 1254; WKU (74-647), Central Michigan (74-607) 2014

FUMBLES Most Fumbles 5-FIU 4, Toledo 1 2018 Most Fumbles Lost 2-WKU 2, Central Michigan 0 2014 2-FIU 1, Toledo 1 2018

PENALTIES

Most Penalties 17-WKU 9, Central Michigan 8 2014 Most Penalty Yards 182-WKU 105, Central Michigan 77 2014

PUNTING Most Punts 9-Middle Tennessee 5, Western Michigan 4 2015 9-UAB 5, Ohio 4 2017 9-Toledo 5, FIU 4 2018 Most Punting Yards 394-Toledo 227, FIU 167 2018 Highest Punting Average 43.8-9 for 394; Toledo (5-227), FIU (4-167) 2018 Most Punts Inside the 20 4-Eastern Michigan 2, Old Dominion 2 2016

PUNT RETURNS Most Punt Returns 3-Middle Tennessee 2, Western Michigan 1 2015 3-Ohio 2, UAB 1 2017 Most Punt Return Yards 62-Ohio 57, UAB 5 2017 Highest Punt Return Average 20.7-3 for 62; Ohio (2-57), UAB (1-5) 2017 Punt Returns for Touchdown Has not occurred KICK RETURNS Most Kickoff Returns 8-Eastern Michigan 5, Old Dominion 3 2016 8-UAB 6, Ohio 2 2017 Most Kickoff Return Yards 167-Western Michigan 111, Middle Tennessee 56 2015 167-Eastern Michigan 89, Old Dominion 78 2016 Highest Kickoff Return Average 23.9-7 for 167; Western Michigan (5-111), Middle Tennessee (2-56) 2015 Kickoff Returns for Touchdown Has not occurred

INTERCEPTIONS

Most Interceptions 2-Middle Tennessee 1, Western Michigan 1 2015 2-Eastern Michigan 1, Old Dominion 1 2016 Most Interception Return Yards 29-Western Michigan 29, Middle Tennessee 0 2015 Interceptions Returned for Touchdown Has not occurred

FUMBLES (DEFENSE) Most Fumbles Forced 4-Toledo 3, FIU 1 2018 Most Fumbles Recovered 2-Central Michigan 2, WKU 0 2014

2-FIU 1, Toledo 1 2018 Most Fumbles Returned 2-Central Michigan 2, WKU 0 2014 2-FIU 1, Toledo 1 2018

Most Fumble Return Yardage 27-Central Michigan 27, WKU 0 2014 Fumbles Returned for Touchdowns Has not occurred

THIRD-DOWN CONVERSIONS Most Third-Down Conversions 18-Eastern Michigan 13, Old Dominion 5 2016 Most Third-Down Conversion Attempts 31-Eastern Michigan 20, Old Dominion 11 2016

FOURTH-DOWN CONVERSIONS Most Fourth-Down Conversions 3-Toledo 2, FIU 1 2018 Most Fourth-Down Conversion Attempts 4-FIU 2, Toledo 2 2018

FIELD GOALS/EXTRA POINTS Most Field Goals

3-Eastern Michigan 2, Old Dominion 1 2016
Most Field Goal Attempts
3-Western Michigan 2, MIddle Tennessee 1 2015
3-Eastern Michigan 2, Old Dominion 1 2016
3-UAB 3, Ohio 0 2017

Most Extra-Point Kick Attempts 13-WKU 7, Central Michigan 6 2014 Most Extra Point Kicks Made 13-WKU 7, Central Michigan 6 2014 Most Two-Point Conversions 1-Toledo 1, FIU 0 2018 Most Two-Point Conversion Attempts 1-Central Michigan 1, WKU 0 2014

DEFENSE

Most Total Tackles 158-Old Dominion 90, Eastern Michigan 68 2016 Most Solo Tackles 78-Middle Tennessee 40, Western Michigan 38 2015 Most Assisted Tackles 84-Old Dominion 46, Eastern Michigan 38 2016

PLAYS

Most Plays (All Drives)

MAKERS WANTED BAHAMAS BOWL RECORD BOOK

Most Tackles for Loss

11-WKU 8, Central Michigan 3 2014 Most Tackle for Loss Yardage 29-Western Michigan 22, Middle Tennessee 7 2015 Most Quarterback Sacks 5-Western Michigan 3, Middle Tennessee 2 2015 Most Sack Yardage 24-Western Michigan 19, Middle Tennessee 5 2015 Most Pass Breakups 10-Western Michigan 6, Middle Tennessee 4 2015 10-Ohio 7, UAB 3 2017

DRIVES

16-Old Dominion (58 yards, 7:17; FG) 2016

1-Central Michigan (80 yards, 0:01; TD) 2014

Fewest Plays (Scoring Drives Only)

1-WKU (21 yards, 0:10; TD) 2014

1-Ohio (74 yards, 0:15; TD) 2017

1-Ohio (25 yards, 0:09; TD) 2017

YARDS

Most Yards (All Drives) 96-FIU (7 plays, 3:21; TD) 2018 Fewest Yards (Scoring Drives Only) 4-Western Michigan (2 plays, 0:47; TD) 2015

TIME

Longest Drive Time (All Drives) 7;17-Old Dominion (16 plays, 58 yards, FG) 2016 Shortest Drive Time (Scoring Drives Only) 0:01-Central Michigan (1 play, 80 yards, TD) 2014

MAKERS WANTED BAHAMAS BOWL MISCELLANEOUS INFORMATION

BOWL FIRSTS

Coin Toss: Central Michigan won the toss and elected to kickoff 2014 Player to Touch Football: Central Michigan K Ron Coluzzi (touchback) 2014 Offensive Play: WKU QB Brandon Doughty (incomplete pass intended for Willie McNeal) 2014

Touchdown/Passing TD: WKU QB Brandon Doughty 14-yard pass to WR Jared Dangerfield (11:23-1st quarter) 2014

Rushing Touchdown: WKU RB Leon Allen 1-yard run (0:04-2nd quarter) 2014

Interception Return Touchdown: has not occurred

Fumble Return Touchdown: has not occurred

Kickoff Return Touchdown: has not occurred

Punt Return Touchdown: has not occurred

Extra Point: WKU K Garrett Schwettman (11:23-1st quarter) 2014

2-Point Conversion: Toledo QB Eli Peters pass to WR Cody Thompson (7:21-4th quarter) 2018

Field Goal: Western Michigan K Andrew Haldeman (47 yards; 1:23-1st quarter) 2015 Safety: has not occurred

Turnover: WKU's Cam Thomas interception of Central Michigan QB Cooper Rush pass in the end zone and returned 16 yards (4:41-1st quarter) 2014

NFL DRAFT HISTORY (23 + 1 SUPPLEMENTAL)

2015 (1): Round 6, No. 199 overall: Central Michigan NT Leterrius Walton (Pittsburgh Steelers)*

2016 (7): Round 3, No. 64 overall: Middle Tennessee S **Kevin Byard** (Tennessee Titans)*; Round 4, No. 110 overall: WKU TE **Tyler Higbee** (Los Angeles Rams)*; Round 4, No. 121 overall: Western Michigan T **Willie Beavers** (Minnesota Vikings)*; Round 6, No. 212 overall: Central Michigan S **Kavon Frazier** (Dallas Cowboys)*; Round 7, No. 223 overall: WKU QB **Brandon Doughty** (Miami Dolphins); Round 7, No. 230 overall: Western Michigan WR **Daniel Braverman** (Chicago Bears)*; Round 7, No. 249 overall: WKU CB **Prince Charles Iworah** (San Francisco 49ers)*

2017 (6): Round 1, No. 5 overall: Western Michigan WR **Corey Davis** (Tennessee Titans)*; Round 2, No. 38 overall: WKU G **Forrest Lamp** (Los Angeles Chargers)*; Round 2, No. 64 overall: Western Michigan G **Taylor Moton** (Carolina Panthers)*; Round 3, No. 72 overall: WKU WR **Taywan Taylor** (Tennessee Titans)*; Round 7, No. 248 overall: Western Michigan LB **Keion Adams** (Pittsburgh Steelers); Round 7, No. 250 overall: Eastern Michigan DE **Pat O'Connor** (Detroit Lions)*

2018 (4): Round 3, No. 92 overall: Western Michigan T **Chukwuma Okorafor** (Pittsburgh Steelers)*; Round 5, No. 170 overall: Western Michigan CB **Darius Phillips** (Cincinnati Bengals)*; Round 7, No. 227 overall: Ohio LB **Quentin Poling** (Miami Dolphins)*; Round 7, No. 240 overall: Middle Tennessee WR **Richie James** (San Francisco 49ers)*

2018 Supplemental Draft (1): Round 3: Western Michigan CB Sam Beal (New York Giants)*

2019 (5): Round 3, No. 66 overall: Toledo WR Diontae Johnson (Pittsburgh Steelers)*; Round 3, No. 95 overall: Old Dominion DE Oshane Ximines (New York Giants)*; Round 4, No. 106 overall: Eastern Michigan DE Maxx Crosby (Oakland Raiders)*; Round 6, No. 184 overall: Old Dominion WR Travis Fulgham (Detroit Lions); Round 6, No. 185 overall: Toledo CB Ka'dar Hollman (Green Bay Packers)*

* - has played in a NFL regular season or postseason game (21)

NFL PLAYER HISTORY (30)

(Debut season of players who played in at least one NFL game) 2015 (2): WKU TE Mitchell Henry (Denver)*; Central Michigan NT Leterrius Walton (Pittsburgh)

2016 (6): Western Michigan T Willie Beavers (Minnesota); Western Michigan WR Daniel Braverman (Chicago); Middle Tennessee S Kevin Byard (Tennessee); Central Michigan S Kavon Frazier (Dallas); WKU TE Tyler Higbee (LA Rams); WKU CB Prince Charles Iworah (San Francisco)

2017 (7): Old Dominion DT Raashard Coward (Chicago)*; Western Michigan WR Corey Davis (Tennessee); Western Michigan G Taylor Moton (Carolina); Eastern Michigan DE Pat O'Connor (Tampa Bay); Central Michigan QB Cooper Rush (Dallas)*; WKU WR Taywan Taylor (Tennessee); WKU OL Darrell Williams (San Francisco)*

2018 (8): Western Michigan TE Donnie Ernsberger (Tampa Bay)*; Middle Tennessee WR Richie James (San Francisco); WKU G Forrest Lamp (LA Chargers); Western Michigan T Chukwuma Okorafor (Pittsburgh); Old Dominion WR Zach Pascal (Indianapolis)*; Western Michigan CB Darius Phillips (Cincinnati); UAB CB Darious Williams (Baltimore)*; Eastern Michigan T Andrew Wylie (Kansas City)* 2019 (7): Western Michigan CB Sam Beal (New York Giants); Eastern Michigan DE Maxx Crosby (Oakland); Toledo CB Ka'dar Hollman (Green Bay); Toledo WR Diontae Johnson (Pittsburgh); Ohio LB Quentin Poling (Oakland); Toledo LB Tuzar Skipper (Pittsburgh)*; Old Dominion DE Oshane Ximines (New York Giants) * - undrafted players (9)

TV/RADIO COVERAGE HISTORY

2014 (ESPN/ESPN Radio)

TV (ESPN): Steve Levy, Lou Holtz and Mark May; Sideline: Laura Rutledge; Producer: Bart Fox; Director: Paul Druchniak

Radio (ESPN Radio): John Brickley and Pete Najarian

2015 (ESPN/Popeyes Bahamas Bowl Radio Network)

TV (ESPN): Steve Levy, Mack Brown and Mark May; Sideline: Kaylee Hartung; Producer: Brett Wilensky; Director: Jeff Montoni

Radio (PBB Radio Network): Brian Hanni and Rob Best

2016 (ESPN/Popeyes Bahamas Bowl Radio Network)

TV (ESPN): Steve Levy and Mack Brown; Sideline: Kaylee Hartung;

Producer: Adam Coppinger; Director: Brett Lancaster Radio (PBB Radio Network): Brian Hanni and Rob Best

2017 (ESPN/Bahamas Bowl Radio Network)

TV (ESPN): Steve Levy and Desmond Howard; Sideline: Laura Rutledge; Producer: Adam Coppinger; Director: Brett Lancaster

Radio (BB Radio Network): Kyle Wiggs and Rob Best

2018 (ESPN/Makers Wanted Bahamas Bowl Radio Network) TV (ESPN): Steve Levy and Desmond Howard; Sideline: Laura Rutledge;

Producer: Adam Coppinger; Director: Brett Lancaster

Radio (MWBB Radio Network): Kyle Wiggs and Rob Best

2019 (ESPN/Makers Wanted Bahamas Bowl Radio Network) TV (ESPN): Steve Levy and Greg McElroy; Sideline: Dianna Russini; Producer: Adam Coppinger; Director: Brett Lancaster

Radio (MWBB Radio Network): Kyle Wiggs and Rob Best

MAKERS WANTED BAHAMAS BOWL MISCELLANEOUS INFORMATION

BOWL TRENDS

(Record for team holding advantage; ties in parenthesis)

 First Downs (1):
 3-1

 Rushing Yards:
 5-0

 Passing Yards:
 1-4

 Total Offense:
 4-1

 QB Sacks (1):
 3-1

 Fewest Turnovers (3):
 1-1

 Third Down Efficiency Pct.:
 4-1

 Least Total Penalties:
 1-4

 Time of Possession:
 3-2

Total Points:

331 (66.2 combined points per game) **Total Points By Quarter/Half:** 1st - 88; 2nd - 66; First half - 154; 3rd - 76; 4th - 101; Second half - 177 **One-Point Games:**

2014 (WKU 49, Central Michigan 48) Teams scoring following opening kickoff: 4 times in 5 years 2014 (WKU), 2015 (Middle Tennessee), 2016 (Old Dominion), 2017 (Ohio) Teams scoring on first possession (including opening kickoff): 7 times in 5 years 2014 (WKU, Central Michigan), 2015 (Middle Tennessee, Western Michigan), 2016 (Old Dominion), 2017 (Ohio), 2018 (Toledo) Teams scoring first won 3 times in 5 years: 2014 (WKU), 2016 (Old Dominion), 2017 (Ohio) Teams leading after one quarter won 3 times in 5 years: 2014 (WKU), 2016 (Old Dominion), 2017 (Ohio) Ties after one quarter: 2015 (17-17; Western Michigan won 45-31)

Teams leading at halftime won 4 times in 5 years: 2014 (WKU), 2016 (Old Dominion), 2017 (Ohio), 2018 (FIU) Ties at halftime:

2015 (17-17; Western Michigan won 45-31) Teams leading after three quarters won 3 times in 5 years: 2014 (WKU), 2017 (Ohio), 2018 (FIU)

Ties after three quarters:

2015 (24-24; Western Michigan won 45-31); 2016 (17-17; Old Dominion won 24-20)

CONFERENCE MATCHUP HISTORY

2014: Mid-American Conference (visitor) vs. Conference USA (home) 2015: Conference USA (visitor) vs. Mid-American Conference (home) 2016: Mid-American Conference (visitor) vs. Conference USA (home) 2017: Conference USA (visitor) vs. Mid-American Conference (home) 2018: Conference USA (visitor) vs. Mid-American Conference (home) 2019: Mid-American Conference (visitor) vs. Conference USA (home)

OFFICIATING CREWS

2014 (American Athletic Conference)

Referee: John McDaid; Umpire: Greg Benner; Center Judge: Larry Hayes; Head Linesman: Lyndell Shelton; Line Judge: Jeff Cooney; Field Judge: Dan Gallagher; Side Judge: Mark Windham; Back Judge: Jim Downey

2015 (Mountain West Conference)

Referee: Brandon Cruse; Umpire: Richard Podraza; Center Judge: Mike Contreraz; Head Linesman: Doug Moore; Line Judge: Derek Anderson; Field Judge: Richard Almeroth; Side Judge: Tutashinda Salaam; Back Judge: Daniel Young; Alternate: David Alvarez

2016 (Sun Belt Conference)

Referee: Chuck Lewis; Umpire: Chad Walker; Center Judge: Joe Baden; Head Linesman: Scott Petersen; Line Judge: Dion Quinn; Field Judge: Dan Moore; Side Judge: Chip Shields; Back Judge: Matt Hollifield; Alternate: Ted Pitts

2017 (American Athletic Conference)

Referee: Charles Lamertina; Umpire: Ken Huffines; Center Judge: Mark Mobra; Head Linesman: Dan Harrington; Line Judge: Baron Ballester; Field Judge: Chris Bikowski; Side Judge: Ken Bushey; Back Judge: Jim Sima; Alternate: Charles Lewis

2018 (Mountain West Conference)

Referee: Michael VanderVelde; Umpire: Rico Orsot; Center Judge: Abram Anaya; Head Linesman: Bill Scott; Line Judge: John Kilmer; Field Judge: Robert Asel; Side Judge: Dave Curschman; Back Judge: Robert Lewis; Alternate: Scott Melancon

MAKERS WANTED BAHAMAS BOWL OFFENSIVE PLAYERS OF THE GAME



2014: WKU QB Brandon Doughty



2015: Western Michigan RB **Jamauri Bogan**



2016: Old Dominion RB **Ray Lawry**



2017: Ohio RB **Dorian Brown**



2018: FIU QB Christian Alexander

MAKERS WANTED BAHAMAS BOWL DEFENSIVE PLAYERS OF THE GAME



2014: WKU DE **Derik Overstreet**



2015: Western Michigan LB **Grant DePalma**



2016: Old Dominion LB **TJ Ricks**



2016: Ohio S **Javon Hagan**



2016: FIU LB **Edwin Freeman**

2014 POPEYES BAHAMAS BOWL: WKU 49, CENTRAL MICHIGAN 48 (DEC. 24, 2014)

WKU survived a furious Central Michigan fourth-quarter comeback, which included a 75-yard last-gasp relay play for a touchdown as time expired, but a broken-up 2-point conversion attempt following the improbable TD gave the Hilltoppers a 49-48 victory and the inaugural Popeyes Bahamas Bowl title.

The four-person relay by the Chippewas was an immediate hit on ESPN and social media. The final TD was named the play of the bowl season by ESPN's SportsCenter and was a finalist for a Best Play ESPY.

WKU (8-6) finally put an end to Central Michigan's 34-point fourth quarter with a defensive stop in the back corner of the end zone.

Trailing 49-42 with one second remaining, the Central Michigan offense lined up for one final prayer from its 25 that was answered.

Quarterback **Cooper Rush** heaved one last gasp pass 47 yards down the field where it was caught by **Jesse Kroll** at the Hilltoppers 28. Then chaos ensued. After laterals from Kroll, **Deon Butler** and **Courtney Williams**, **Titus Davis** raced 15 yards, dove and grazed the pylon – launching the crowd into pandemonium.

With the WKU lead trimmed to an unimaginably thin 49-48, the Chippewas (7-6) threw caution to the wind and tried for a 2-point conversion in hopes of winning the game. Rush threw for Kroll, but WKU defensive back **Wonderful Terry** broke up the fade-route pass to give WKU its first FBS bowl victory in school history under first-year head coach Jeff Brohm.

CMU head coach **Dan Enos** discussed the decision to go for two and the victory. "We didn't want to go to overtime because we had had trouble stopping them all day," explained Enos. "I looked at the players and said, 'What do you got?' and they said, 'Let's do it. Let's win this game.'"

Popeyes Bahamas Bowl Player of the Game honors went to WKU's **Brandon Doughty** (offense) and WKU defensive end **Derik Overstreet** (defense). Doughty threw for 486 yards, 350 in the first half with five touch-downs, all to different receivers. Overstreet recorded five tackles and 2.5 tackles for loss that included two second-half sacks.

Before the nightmarish fourth quarter, the Hilltoppers played as crisp and dominant a game as they had all season long.

Doughty threw five touchdown passes in the first half to Jared Dangerfield, Joel German, Antwane Grant, Mitchell Henry and Willie McNeal to go with a rushing TD from Leon Allen as WKU scored on each of their six first-half possessions against the MAC's top defense for a 42-14 halftime lead. Rush also threw for a pair of scores to Davis and Williams in the half.

That Hilltopper advantage was extended to 49-14 after Allen scored on a 21-yard run midway through the third quarter.

The fourth quarter was a different story, as Rush connected with Davis for touchdowns twice to cut WKU's lead to 49-28. Then defensive end **Joe Ostman** flipped a 52-yard completion to WKU's McNeal inside out by forcing a fumble at the Central Michigan 13, which was recovered by Chippewas corner **Tony Annese**. Annese returned the fumble back to the CMU 36, and from there, Central Michigan marched down the field to score on a Rush TD pass to Williams to trail by 14.

WKU was forced to punt on their ensuing possession, and a four-play, 55-second drive capped by a 7-yard TD strike from Rush to **Anthony Gar-land** with 1:09 left gave Central Michigan hope.

WKU successfully recovered the CMU onside kick after the score and milked the clock before being forced to punt, which set up the final frenzied play for the Chippewas that left the stadium breathless and WKU in possession of the inaugural Popeyes Bahamas Bowl trophy.

Rush set FBS bowl records for touchdown passes with seven and most net passing yards with 255 in the fourth quarter alone. The combined 971 passing yards and 12 TD passes for Doughty and Rush also broke FBS twoteam bowl records.

2014 GAME SUMMARY

			1	2	3	4	F (Record)
Central	Michig	an (MAC)	7	7	0	34	48 (7-6)
WKU (C	-USA)		21	21	7	0	49 (8-5)
•		3,667; Tim	e: 3:39: V	Veather: N	Mostly clo	udv. 79 d	
		Central Mi			,		-5.005
		er of the G	5				
	-	er of the G				J ,	
Detensi	ve Play	er of the G	ame: w		ik üversti	eet	
Cearing (сми-wки
Scoring S		Scoring Pla			we-Varde	Time)	CMU-WKU Score
		-		-	•	-	
1-11:23	WKU	Dangerfield	•	5			
1-10:00	CMU	Davis 21 pa		• /	,		7-7
1-8:07	WKU	German 12	•	5,			
1-1:13	WKU	Grant 19 pa	ass from D	oughty (Sc	hwettman	kick) 9-84	-3:28 7-21
2-10:03	WKU	Henry 16 p	ass from D	Doughty (So	hwettmar	ı kick) 10-8	1-3:23 7-28
2-2:55	CMU	Williams 3) pass fro	m Rush (Ea	vey kick) 1	2-79-6:59	14-28
2-0:41	WKU	McNeal 55	pass from	n Doughty (!	Schwettma	an kick) 3-6	59-1:14 14-35
2-0:04	WKU	Allen 1 rus	ו (Schwet	tman kick)	6-62-0:42		14-42
3-8:55	WKU	Allen 21 ru	sh (Schwe	ttman kick) 1-21-0:10	D	14-49
4-11:37	CMU	Davis 12 pa	iss from R	lush (Eavey	kick) 10-8	0-4:42	21-49
4-8:03	CMU	Davis 23 pa	iss from R	lush (Eavey	kick) 5-50	-2:04	28-49
4-3:06	CMU	Williams 1) pass fro	m Rush (Ea	vey kick) 7	-64-3:10	35-49
4-1:09	CMU	Garland 7 p	ass from	Rush (Eave	y kick) 4-5	5-0:51	42-49
4-0:00	CMU	Kroll 47 pa	ss from Ri	ush, Butler	11 lateral,		

Williams 2 lateral, Davis 15 lateral (pass failed) 1-80-0:01 48-49

TEAM STATISTICS

	СМИ	WKU
FIRST DOWNS	28	30
RUSHING ATT-YARDS-TD	29-114-0	32-161-2
NET YARDS PASSING	493	486
Comp-Att-Int	28-45-1	31-42-0
Passing Touchdowns	7	5
TOTAL OFFENSE PLAYS-YARDS	74-607	74-647
Average Gain Per Play	8.2	8.7
Fumbles: Number-Lost	1-0	3-2
Penalties: Number-Yards	8-77	9-105
PUNTS-YARDS	4-77	3-84
Average Yards Per Punt	19.2	28.0
Punt returns: Number-Yards-TD	0-0-0	0-0-0
Kickoff returns: Number-Yards-TD	4-61-0	1-20-0
Interceptions: Number-Yards-TD	0-0-0	1-16-0
Fumble Returns: Number-Yards	2-27	0-0
Time of Possession	32:51	27:09
3rd Down Conversions	6-12	8-12
4th Down Conversions	1-2	1-1
Sacks by: Number-Yards	0-0	4-19

INDIVIDUAL STATISTICS

RUSHING (Attempts-Yards)

CMU - Martez Walker 9-68, Cooper Rush 8-26, Devon Spalding 8-12, Saylor Lavaliii 4-8. WKU - Anthony Wales 14-95 1 TD, Leon Allen 13-52 1 TD, Taywan Taylor 1-11, Brandon Doughty 2-4, Kylen Towner 1-1.

PASSING (Completions-Attempts-Interceptions)

CMU - Rush 28-45-1, 493 yds., 7 TD.

WKU - Doughty 31-42-0, 486 yds., 5 TD.

RECEIVING (Receptions-Yards)

CMU - Titus Davis 6-137 4 TD, Jesse Kroll 4-109, Courtney Williams 3-70 2 TD, Deon Butler 4-69, Anthony Rice 3-32, Mike Kinville 2-26, Joe Bacci 1-21, Spalding 2-17, Anthony Garland 1-7 1 TD, Lavallii 2-5. WKU - Willie McNeal 5-155 1 TD, Jared Dangerfield 5-87 1 TD, Mitchell Henry 3-47 1 TD, Allen 5-45, Nicholas Norris 3-33, Antwane Grant 2-30 1 TD, Taylor 1-28, Joel German 4-27 1 TD, Tim Gorski 1-18, Wales 1-12, Tyler Higbee 1-4.

PUNTING (Punts-Average-Long)

CMU - Ron Coluzzi 4-19.3, 25 long. WKU - Joseph Occhipinti 3-28.0, 41 long.

2015 POPEYES BAHAMAS BOWL: WESTERN MICHIGAN 45, MIDDLE TENNESSEE 31 (DEC. 24, 2015)

Jamauri Bogan rushed 19 times for a career-high 215 yards and four touchdowns to power Western Michigan to a 45-31 victory over Middle Tennessee in the 2015 Popeyes Bahamas Bowl.

It was one big play after another in the contest, as the two teams combined for 1,055 yards of total offense and seven scoring plays of 29 or more yards.

But it was a pair of 1-yard plunges just 1:12 apart in the fourth quarter by the redshirt freshman Bogan that made the difference.

After his 61-yard run set Western Michigan (8-5) up in the red zone, Bogan banged in from a yard out with 6:12 left in the game to give the Broncos a 38-31 advantage.

Three plays later, safety **Rontavious Atkins** intercepted MTSU quarterback **Brent Stockstill** and returned the ball 29 yards to the 4-yard line. It took two runs for Bogan to find the end zone, gaining three yards on first down before finding paydirt on second down with 5:00 left to play.

The Bronco defense held on downs on Middle Tennessee's ensuing possession and the WMU offense ran out the clock to seal the victory.

"This is what 'Row the Boat' is all about," WMU head coach **P.J. Fleck** said. "This is why it was invented. This is what it's for. There was all types of adversity in that football game that our kids could have given up, could have folded. Two years ago, we probably would have. Last year, we would have done it some of the time. This year, no way."

Bogan was named the Offensive Player of the Game of the game for his efforts, while WMU linebacker **Grant DePalma** was named the game's Defensive Player of the Game. DePalma led all tacklers with 12 stops (five solo) and a tackle for loss.

WMU quarterback **Zach Terrell** was 18-of-26 passing for 297 yards and a pair of touchdowns. **Corey Davis** caught eight balls for 183 yards and a TD.

Stockstill had a solid day for Middle Tennessee (7-6), completing 26of-39 passes for 327 yards and three scores to lead the Blue Raider offens. His top target was **James Richie**, who caught eight passes for 126 yards and two scores and ran twice for 61 yards and a third touchdown.

The two teams combined for 475 yards of total offense and 34 points in the first quarter.

It took MTSU only 1:17 to get on the board when James scored the first of his three touchdowns on a 46-yard run to quickly make it 7-0.

Bogan answered just three plays later, running up the middle for 62 yards and a TD, and it was 7-7 with only 2:17 gone in the contest.

Stockstill hit James on a 44-yard scoring pass just 1:39 later to put Middle Tennessee back on top 14-7.

Andrew Haldeman drilled a 47-yard field goal with 3:23 left in the first quarter to pull Western Michigan within 14-10.

Cody Clark kicked a 23-yard field goal on the Blue Raiders' next possession to extend the lead to 17-10 with 1:04 left in the quarter.

The Broncos quickly tied the game at 17-all when Terrell hit Davis on an 80-yard pass and run with three seconds left in the opening quarter. Davis caught the ball on a 5-yard hitch pattern, broke a tackle and raced the remaining 75 yards down the sideline for the score.

WMU struck quickly in the second half on another 46-yard run by Bogan to go up 24-17 with 2:57 gone.

After a short punt set MTSU up at the Western Michigan 32-yard line, it took just two plays for the Blue Raiders to tie the game. Stockstill hit **Christian Collis** on a 17-yard pass with 28 seconds left in the third quarter to tie the game at 24-24.

Terrell hit Braverman on a 68-yard scoring pass to put WMU back on top 31-24 with 12:47 to play in the game.

Again, MTSU answered when Stockstill hit James on a 29-yard pass with 9:41 left in the game to tie it at 31-31.

Western Michigan finished the day with an impressive 613 yards of total offense, and the Broncos, second in FBS in time of possession, held the ball for nearly 35 minutes.

2015 GAME SUMMARY

	1	2	3	4	F (Record)	
Middle Tennessee (C-USA)	17	0	7	7	31 (7-6)	
Western Michigan (MAC)	17	0	7	21	45 (8-5)	
Attendance: 13,321; Time: 3:38; Weather: Mostly cloudy, 81 degrees						
Head Coaches: Middle Tennessee-Rick Stockstill; Western Michigan-P.I. Fleck						

Offensive Player of the Game: Western Michigan RB Jamauri Bogan Defensive Player of the Game: Western Michigan LB Grant DePalma

Scoring Summary N				
Qtr-Time	Team	Scoring Play - Scoring Drive (Plays-Yards-Time)	Score	
1-13:43	MT	James 46 rush (Clark kick) 5-75-1:17	7-0	
1-12:43	WMU	Bogan 62 rush (Haldeman kick) 3-71-1:00	7-7	
1-11:04	MT	James 44 pass from Stockstill (Clark kick) 5-75-1:39	14-7	
1-3:23	WMU	Haldeman 47 FG 6-28-2:32	14-10	
1-1:04	MT	Clark 23 FG 6-69-2:19	17-10	
1-0:03	WMU	Davis 80 pass from Terrell (Haldeman kick) 2-85-1:01	17-17	
3-12:03	WMU	Bogan 46 rush (Haldeman kick) 6-69-2:57	17-24	
3-0:18	MT	Collis 17 pass from Stockstill (Clark kick) 2-32-0:28	24-24	
4-12:47	WMU	Braverman 68 pass from Terrell (Haldeman kick) 5-75-2:3	1 24-31	
4-9:41	MT	James 29 pass from Stockstill (Clark kick) 6-70-3:06	31-31	
4-6:12	WMU	Bogan 1 rush (Haldeman kick) 6-82-3:29	31-38	
4-5:00	WMU	Bogan 1 rush (Haldeman kick) 2-4-0:47	31-45	

. . . .

.....

TEAM STATISTICS

	MT	WMU
FIRST DOWNS	18	18
RUSHING ATT-YARDS-TD	26-115-1	41-282-4
NET YARDS PASSING	327	331
Comp-Att-Int	26-39-1	19-27-1
Passing Touchdowns	3	2
TOTAL OFFENSE PLAYS-YARDS	65-442	68-613
Average Gain Per Play	6.8	9.0
Fumbles: Number-Lost	1-1	2-0
Penalties: Number-Yards	5-40	9-62
PUNTS-YARDS	5-224	4-122
Average Yards Per Punt	44.8	30.5
Punt returns: Number-Yards-TD	2-5-0	1-4-0
Kickoff returns: Number-Yards-TD	2-56-0	5-111-0
Interceptions: Number-Yards-TD	1-0-0	1-29-0
Fumble returns: Number-Yards	0-0	1-1
Time of Possession	25:12	34:48
3rd Down Conversions	5-14	3-12
4th Down Conversions	0-2	1-1
Sacks by: Number-Yards	2-5	3-19

INDIVIDUAL STATISTICS

RUSHING (Attempts-Yards)

MT - Richie James 2-61 1 TD, Shane Tucker 10-30, Brent Stockstill 9-22, Jordan Parker 5-2. WMU - Jamauri Bogan 19-215 4 TD, Jarvion Franklin 7-36, Levante Bellamy 5-24, Tom Flacco 2-10, Zach Terrell 3-4, Donnie Ernsberger 1-2, Team 4-(-9).

PASSING (Completions-Attempts-Interceptions)

MT - Stockstill 26-39-1, 327 yds., 3 TD.

WMU - Terrell 18-26-1, 297 yds., 2 TD; Flacco 1-1-0, 34 yds., 0 TD.

RECEIVING (Receptions-Yards)

MT - James 8-126 2 TD, Ed Batties 5-88, Parker 3-18, Demetrius Frazier 3-11, Shane Tucker 3-7, Christian Collis 2-49 1 TD, Terry Pettis 1-19, Grammer 1-9. WMU - Corey Davis 8-183 1 TD, Daniel Braverman 5-101, 1 TD, Jeremiah Mullinax 2-20, Kendrick Roberts 1-9, Franklin 1-7, Michael Henry 1-6, Bellamy 1-5.

PUNTING (Punts-Average-Long)

MT - Matt Bonadies 5-44.8, 52 long. WMU - J. Schroeder 4-30.5, 36 long.

2016 POPEYES BAHAMAS BOWL: OLD DOMINION 24, EASTERN MICHIGAN 20 (DEC. 23, 2016)

Old Dominion, making the school's first bowl appearance since the football program restarted in 2009, held off Eastern Michigan 24-20 to win the 2016 Popeyes Bahamas Bowl.

"I just want to say how excited we are to win the game, but number two how grateful we are for how we were treated this week by everybody associated with the Popeyes Bahamas Bowl – all the wonderful people we met," ODU head coach **Bobby Wilder** said. "This was a life-changing experience. We made memories to last a lifetime, and to win the game makes it that much more special."

Led by Offensive Player of the Game running back **Ray Lawry** and his 133 rushing yards, the Monarchs (10-3) left the Bahamas with a six-game win streak and their first bowl trophy. Quarterback **David Washington** added 188 passing yards and three touchdowns for ODU.

"He's really good, obviously tough to tackle," EMU head coach **Chris Creighton** said of Lawry. "We've become a pretty good tackling team, and I think today, he had a lot to do with several missed tackles. Their running game obviously didn't trip today."

Eastern Michigan quarterback **Brogan Roback** did all he could to keep the Eagles (7-6) in the game, throwing for 300 yards and two second-half touchdowns, but it was not enough to help EMU to a title in their first bowl game in 29 years.

Eastern Michigan dominated the time of possession, holding the ball 32:30 to the Monarchs' 27:30, and converted on a season-high 13 thirddowns, but it was the Old Dominion defense that made one final stand late in the fourth quarter.

ODU senior linebacker **TJ Ricks** was named Defensive Player of the Game after finishing with nine tackles, including one for a loss.

"The defense ... we just came to the sideline and talked to each other and just told each other to trust each other," Ricks said of the entire ODU defensive performance. "You're our 1/11th on the field. If one guy does his job, and everybody else does their job, we'll be good on defense."

Through the first 30 minutes, Old Dominion was the only team able to put points on the board, holding a 10-0 lead at the half.

ODU scored first when **Brad Davis** connected on a 34-yard field goal for a 3-0 lead with 7:43 remaining in the first quarter. The 16-play, 58-yard drive appeared to stall at midfield when the Monarchs faced a fourth-andtwo situation. Wilder dialed up a fake punt, calling a direct snap to running back **Jeremy Cox**, who drove the ball three yards for the first down.

Old Dominion extended its lead to 10-0 behind a 47-yard touchdown pass from Washington to **Zach Pascal**. The six-play, 80-yard drive began with **Anthony Wilson** picking off Roback in the end zone for a touchback, and the drive took just 2:23.

After receiving the kickoff to start the second half, Roback put the Eagles on the board, driving his team 76 yards in 2:50, capped off by a fiveyard strike to wide receiver **Sergio Bailey** to cut the Old Dominion lead to 10-7.

It didn't take long for the Monarchs to respond, as Washington found **Travis Fulgham** downfield for a 31-yard touchdown with no defender in sight to push the ODU lead to 17-7 with 9:50 remaining in the third quarter.

Roback hit **Johnnie Niupalau** for a five-yard touchdown pass, capitalizing on another quick drive to pull to 17-14 with 7:25 left in the third quarter.

A 24-yard field goal by Eastern Michigan's **Paul Fricano** with 12 seconds remaining in the third tied the game at 17-17.

Opening the fourth quarter, Washington drove Old Dominion 72 yards in 2:09 to put the Monarchs back on top 24-17 after hitting **Jonathan Duhart** on a five-yard TD pass in the corner of the end zone – his third passing touchdown of the game.

Fricano connected on a 19-yard field goal with 9:08 to play to cut the Monarchs lead to 24-20.

The Eagles had a chance late, driving the ball to midfield, but couldn't keep their drive going, punting the ball back to Old Dominion. ODU ran out the final 5:21 to secure the victory.

Linebacker Kyle Rachwal led the Eagles defense with eight tackles.

2016 GAME SUMMARY

	1	2	3	4	F (Record)
Eastern Michigan (MAC)	0	0	17	3	20 (7-6)
Old Dominion (C-USA)	3	7	7	7	24 (10-3)
Attendance: 13,422; Time: 3:25; Weather: Partly cloudy, 80 degrees					

Head Coaches: Eastern Michigan-Chris Creighton; Old Dominion-Bobby Wilder Offensive Player of the Game: Old Dominion RB Ray Lawry Defensive Player of the Game: Old Dominion LB TJ Ricks

Scoring Summary			
Qtr-Time Team	Scoring Play - Scoring Drive (Plays-Yards-Time)	Score	
1-7:43 ODU	Davis 34 FG 16-58-7:17	0-3	
2-7:59 ODU	Pascal 47 pass from Washington (Davis kick) 6-80-2:23	0-10	
3-12:04 EMU	Bailey 5 pass from Roback (Fricano kick) 9-76-2:50	7-10	
3-9:50 ODU	Fulgham 31 pass from Washington (Davis kick) 5-72-2:0	3 7-17	
3-7:25 EMU	Niapalau 5 pass from Roback (Fricano kick) 7-71-2:20	14-17	
3-0;12 EMU	Fricano 24 FG 14-66-5:11	17-17	
4-12:56 ODU	Duhart 5 pass from Washington (Davis kick) 7-22-2:09	17-24	
4-9:08 EMU	Fricano 19 FG 10-77-3:39	20-24	

TEAM STATISTICS

	EMU	ODU
FIRST DOWNS	28	20
RUSHING ATT-YARDS-TD	38-170-0	39-206-0
NET YARDS PASSING	300	188
Comp-Att-Int	26-47-1	11-20-1
Passing Touchdowns	2	3
TOTAL OFFENSE PLAYS-YARDS	85-470	59-394
Average Gain Per Play	5.5	6.7
Fumbles: Number-Lost	1-0	0-0
Penalties: Number-Yards	3-15	5-65
PUNTS-YARDS	3-115	4-158
Average Yards Per Punt	38.3	39.5
Punt returns: Number-Yards-TD	1-0-0	0-0-0
Kickoff returns: Number-Yards-TD	5-89-0	3-78-0
Interceptions: Number-Yards-TD	1-27-0	1-0-0
Fumble returns: Number-Yards	0-0	0-0
Time of Possession	32:30	27:30
3rd Down Conversions	5-14	3-12
4th Down Conversions	0-1	1-1
Sacks by: Number-Yards	1-5	0-0

INDIVIDUAL STATISTICS

RUSHING (Attempts-Yards)

EMU - Blake Banham 13-63, Breck Turner 8-48, Ian Eriksen 9-30, Brogan Roback 6-28, Eddie Daugherty 1-5. Isaac Holder 1-(-4). ODU - Ray Lawry 23-133, Jeremy Cox 10-47, Zach Pascal 3-25, David Washington 2-2, Team 1-(-1).

PASSING (Completions-Attempts-Interceptions)

EMU - Roback 26-46-1, 300 yds., 2 TD; Team 0-1-0, 0 yds.

ODU - Washington 11-20-1, 188 yds., 3 TD.

RECEIVING (Receptions-Yards)

EMU - Dieuly Aristilde 7-80, Daugherty 6-72, Sergio Bailey 5-69 1 TD, Johnnie Niupalau 4-31, 1 TD, Banham 2-18, Sam Browning 1-24, Turner 1-6. ODU - Jonathan Duhart 3-45, 1 TD, Pascal 2-53, 1 TD, Melvin Vaughn 2-46, Lawry 2-14, Travis Fulgham 1-31, 1 TD, Isaiah Harper 1-(-1).

PUNTING (Punts-Average-Long)

EMU - Austin Barnes 3-38.3, 48 long. ODU - Bailey Cate 4-39.5, 43 long.

...

2017 BAHAMAS BOWL: OHIO 41, UAB 6 (DEC. 22, 2017)

Dorian Brown tied a Bahamas Bowl record with four touchdown runs to lead Ohio to a 41-6 victory over UAB in the 2017 Bahamas Bowl.

The Bobcats (9-4) posted their first bowl game win since 2012 and the third bowl game win in the history of the Ohio program.

The Blazers, who reinstated their football program this year after a two-year hiatus, finished with an 8-5 record.

Ohio swept the postgame awards as Brown was named the Offensive Player of the Game and safety **Javon Hagan** was named the Defensive Player of the Game.

Brown scored on runs of 74, 9, 25 and 14 yards and ended the day with 152 yards rushing on just 12 carries. Hagan had a game-high nine tackles (six solo) and a forced fumble to lead the stout Ohio defense.

"It was a great win," Ohio head coach **Frank Solich** said. "We certainly appreciate all this team has been about – the way they've gone through the season, the way they started to prepare for the Bahamas Bowl at home and then continue the preparation here. To end up playing a very, very good football game, I couldn't be any more pleased. I feel like eight wins were not enough with this football team, so this ninth win puts a little icing on the cake."

The Bobcats scored on their opening possession, marching 75 yards in 11 plays. **Nathan Rourke** hit **D.L. Knock** on a 2-yard touchdown pass with 6:41 gone in the contest.

Rourke then hit **Papi White** on a 56-yard TD strike on Ohio's second possession with 3:40 left in the first quarter. White led all receivers in the contest with four catches for 106 yards and a score. Ohio missed the PAT as the Bobcats led 13-0.

Ohio made it 20-0 when Brown raced 74 yards for his first touchdown of the day with 12:26 left in the first half.

UAB got on the board with a 34-yard field goal by **Nick Vogel** to pull within 20-3 at the 7:28 mark of the second quarter.

Brown got his second touchdown of the game on an 9-yard run with 1:17 left in the first half. **Louie Zervos** made the PAT, and Ohio's lead was 27-3 at intermission.

UAB took the second-half kickoff, marched 83 yards in 11 plays and converted on a 25-yard field goal by Vogel to pull within 27-6 with 10:46 left in the third quarter.

After a 34-yard punt return by **Kylan Nelson** gave OU the ball at the UAB 25, Brown raced in on the next play to make it 34-6 with 7:45 to play in the third period.

Brown's fourth and final score of the day was a 14-yard scamper with 4:05 left in the third to wrap up the scoring.

"I missed two games last time we played," Brown said. "It actually motivated me. I give a lot of props to the O-line as well, because they did a tremendous job blocking and making it easy for me to run the ball."

A.J. Erdely completed 24-of-45 passes for 254 yards for the Blazers.

Rourke finished the day 12-of-18 passing for 185 yards and two touchdowns and ran three times for 30 yards to finish with 215 yards of total offense

Ohio's **A.J. Ouellette** ran eight times for 26 yards, which put him over the 1,000-yard mark for the season at 1,006 yards in 13 games.

Ohio out-gained UAB 459-353 in total offense as the Bobcats evened the Bahamas Bowl series at 2-2 between the Mid-American Conference and Conference USA.

"This was not our day today," UAB head coach **Bill Clark** said. "But this won't take anything away from what this group has done. It was a historic year, our group has set the bar yery high for the next UAB teams to come."

Defensively for UAB, **Anthony Rush** and **Tevin Crews** had a team-high seven tackles each.

"Being from Florida, it felt good to get the heat again because it's so cold in Ohio," Hagan said. "The food was fantastic. This bowl is just a great experience. It's definitely one of the best bowls I've experienced so far. The atmosphere, the water, the beach, the slides, it was just so fun. I felt like a little kid again."

2017 GAME SUMMARY

	1	2	3	4	F (Record)
UAB (C-USA)	0	3	3	0	6 (8-5)
Ohio (MAC)	13	14	14	0	41 (9-4)
Attendance: 13,585; Time: 3:07; Weather: Partly cloudy, 82 degrees					

Head Coaches: UAB-Bill Clark; Ohio-Frank Solich

Offensive Player of the Game: Ohio RB Dorian Brown

Defensive Player of the Game: Ohio S Javon Hagan

Scoring Summary			UAB-OU
Qtr-Time	Team	Scoring Play - Scoring Drive (Plays-Yards-Time)	Score
1-8:41	OU	Knock 2 pass from Rourke (Zervos kick) 11-75-6:19	0-7
1-3:40	OU	White 56 pass from Rourke (kick failed) 3-70-1:20	0-13
2-12:26	OU	Brown 74 run (Zervos kick) 1-74-0:15	0-20
2-7:28	UAB	Vogel 34 FG 6-55-1:42	3-20
2-1:16	OU	Brown 9 run (Zervos kick) 9-63-6:12	3-27
3-10:46	UAB	Vogel 25 FG 11-83-4:14	6-27
3-7:45	OU	Brown 25 run (Zervos kick) 1-25-0:09	6-34
3-4:05	OU	Brown 14 run (Zervos kick) 6-67-3:08	6-41

....

TEAM STATISTICS

	UAB	OU
FIRST DOWNS	20	24
RUSHING ATT-YARDS-TD	25-99-0	32-249-4
NET YARDS PASSING	254	210
Comp-Att-Int	24-45-0	14-22-0
Passing Touchdowns	0	2
TOTAL OFFENSE PLAYS-YARDS	70-353	54-459
Average Gain Per Play	5.0	8.5
Fumbles: Number-Lost	1-0	2-0
Penalties: Number-Yards	8-56	6-70
PUNTS-YARDS	5-209	4-173
Average Yards Per Punt	41.8	43.2
Punt returns: Number-Yards-TD	1-5-0	2-57-0
Kickoff returns: Number-Yards-TD	6-121-0	2-28-0
Interceptions: Number-Yards-TD	0-0-0	0-0-0
Fumble returns: Number-Yards	0-0	0-0
Time of Possession	29:34	30:26
3rd Down Conversions	3-15	2-7
4th Down Conversions	0-2	0-1
Sacks by: Number-Yards	0-0	0-0

INDIVIDUAL STATISTICS

RUSHING (Attempts-Yards)

UAB - Spencer Brown 13-37, James Noble III 5-32, A.J. Erdely 5-31, Donnie Lee 2-(-1). OU - Dorian Brown 12-152, 4 TD, Julian Ross 6-39, Nathan Rourke 3-20, A.J. Ouellette 8-26, Papi White 1-8, Quinton Maxwell 2-(-6).

PASSING (Completions-Attempts-Interceptions)

UAB - Erdely 24-45-0, 254 yds.

OU - Rourke 12-18-0, 185 yds., 2 TD; Maxwell 1-3-0, 10 yds.; Andrew Meyer 1-1-0, 15 yds.

RECEIVING (Receptions-Yards)

UAB - Andre Wilson 6-58, Ronnie Turner Jr. 4-67, Collin Lisa 4-55, Xavier Ubosi 4-20, Lee 2-2, Brown 1-26, Hayden Pittman 1-21, Logan Scott 1-4, Noble III 1-1. OU - Meyer 6-50, White 4-106, 1 TD, Troy Mangen 1-24, Rourke 1-15, Ouellette 1-13, Knock 1-2, 1 TD.

PUNTING (Punts-Average-Long)

UAB - Joel Dixon 5-41.8, 50 long. OU - Michael Farkas 4-43.2, 54 long.

2018 MAKERS WANTED BAHAMAS BOWL: FIU 35, TOLEDO 32 (DEC. 21, 2018)

FIU erased a 10-0 first-quarter deficit by halftime, and the Panthers held on for a 35-32 victory over Toledo in the 2018 Makers Wanted Bahamas Bowl.

The bowl game was played in a strong tropical breeze between 15-20 MPH and near-perfect field conditions at kickoff after early-morning storms blew over New Providence Island several hours before game time.

FIU quarterback **Christian Alexander** was named the Offensive Player of the Game, going 17-for-26 through the air for 209 yards and a touchdown. He also added 87 yards on 10 carries, which set the bowl's record for a quarterback.

Panther running back **Anthony Jones** carried the ball 15 times for 92 yards and three touchdowns to lead FIU in rushing. The Panthers had a 236-124 advantage in rushing yards.

FIU linebacker **Edwin Freeman** was selected as the Defensive Player of the Game as he led the Panthers with eight tackles, including five unassisted stops.

FIU (9-4) closed the season with a school-record nine victories.

"It's spectacular to have won this game. These kids, the things that our entire football team has done for the last 10 or 11 months have been amazing," said FIU head coach **Butch Davis**. "The hard work, the dedication, the unselfishness – you don't win nine football games and set a school record for the most victories or win a bowl game without an awful lot of great plays."

The Toledo (7-6) scoring offense also flexed its muscles at times, led by quarterback **Eli Peters**, who threw for 264 yards and three touchdowns and was the Rockets' rushing leader with five carries for 43 yards. **Jon'Vea Johnson** caught two of the touchdown tosses, while **Diontae Johnson** had six receptions for 98 yards and a score.

Toledo stole the momentum right away when **Terrance Taylor** forced a fumble on the opening kickoff that was recovered and returned to the FIU 3 by **DeDarallo Blue**. Two plays later, **Bryant Koback** powered three yards for a touchdown to give the Rockets a 7-0 lead just 23 seconds into the game – the fastest touchdown in the bowl's history.

The Rockets extended their lead to 10-0 on a 28-yard field goal by **Jameson Vest** with 12 seconds left in the first quarter.

The second quarter belonged to FIU, as the Panthers took a 14-10 lead into halftime, thanks to a pair of lengthy touchdown drives. The Panthers got on the board on an eight-play, 75-yard drive capped off by a six-yard run by Jones to cut Toledo's lead to 10-7 with 12:44 left in the half.

Alexander then connected on a 36-yard touchdown pass to **Sterling Palmer** to complete a seven-play, 96-yard scoring drive, the longest scoring drive by yards in the bowl's history.

The Rockets marched down the field on their first possession of the third quarter and scored on a Peters seven-yard touchdown pass to Jon'Vea Johnson for Toledo's final lead of the game at 17-14.

Jones scored his second touchdown of the day on a 30-yard sprint with 3:47 left in the third quarter to put FIU up for good at 21-17.

The fourth quarter saw plenty of scoring as FIU worked to hold off a Toledo comeback. **Maurice Alexander** extended the Panthers' lead to 28-17 with 11:12 remaining in the game on a 16-yard TD run.

Toledo made it interesting midway through the final quarter by closing the gap to 28-25 with 7:21 to go. Peters connected with Diontae Johnson for a two-yard touchdown and then followed it up with a 2-point conversion on a pass to **Cody Thompson**.

The Panthers iced the game with a drive that took 6:40 off the clock. Jones' third TD run of the game, an 18-yard scamper with 41 seconds to play, pushed the FIU advantage to 35-25.

Peters hit Jon'Vea Johnson for a 43-yard TD pass with two seconds left for Toledo to cut the margin to 35-32, but the Panthers recovered the ensuing onside kick to seal the victory, and FIU raised the Prime Minister's Trophy as a bowl champion for the first time since 2010.

Maurice Alexander led the Panthers with five catches for 30 yards, while **Tony Gaiter IV** had four catches for 52 yards.

Linebacker **Richard Olekanma** and defensive end **Tuzar Skipper** each had eight total tackles to lead Toledo.

2018 GAME SUMMARY

	1	2	з	4	F (Record)
FIU (C-USA)	0	14	7	14	35 (9-4)
Toledo (MAC)	10	0	7	15	32 (7-6)
Attendance: 13,510; Time: 3:33; Weather: Partly cloudy, 81 degrees					

Head Coaches: FIU-Butch Davis; Toledo-Jason Candle

Offensive Player of the Game: FIU QB Christian Alexander Defensive Player of the Game: FIU LB Edwin Freeman

Scoring Summary Fi				
Qtr-Time	Team	Scoring Play - Scoring Drive (Plays-Yards-Time)	Score	
1-14:37	TOL	Koback 3 rush (Vest kick) 2-8-0:13	0-7	
1-0:12	TOL	Vest 28 FG 12-52-5:09	0-10	
2-12:44	FIU	Jones 6 rush (Borregales kick) 8-75-2:28	7-10	
2-2:57	FIU	Palmer 36 pass from C. Alexander (Borregales kick) 7-96-3:21	L 14-10	
3-10:35	TOL	J. Johnson 7 pass from Peters (Vest kick) 8-75-4:25	14-17	
3-3:47	FIU	Jones 30 rush (Borregales kick) 8-80-4:16	21-17	
4-11:12	FIU	M. Alexander 16 rush (Borregales kick) 9-88-5:17	28-17	
4-7:21	TOL	Di. Johnson 2 pass from Peters (Peters pass) 10-75-3:51	28-25	
4-0:41	FIU	Jones 18 rush (Borregales kick) 13-83-6:40	35-25	
4-0:02	TOL	J. Johnson 43 pass from Peters (Vest kick) 5-75-0:39	35-32	

TEAM STATISTICS

	FIU	TOL
FIRST DOWNS	26	21
RUSHING ATT-YARDS-TD	43-236-4	27-124-1
NET YARDS PASSING	223	264
Comp-Att-Int	18-27-0	22-28-0
Passing Touchdowns	1	3
TOTAL OFFENSE PLAYS-YARDS	70-459	65-388
Average Gain Per Play	6.6	6.0
Fumbles: Number-Lost	4-1	1-1
Penalties: Number-Yards	7-50	5-55
PUNTS-YARDS	4-167	5-227
Average Yards Per Punt	41.8	45.4
Punt returns: Number-Yards-TD	1-0-0	1-21-0
Kickoff returns: Number-Yards-TD	3-37-0	1-22-0
Interceptions: Number-Yards-TD	0-0-0	0-0-0
Fumble Returns: Number-Yards	1-0	1-5
Time of Possession	33:11	26:49
3rd Down Conversions	9-15	2-11
4th Down Conversions	1-2	2-2
Sacks by: Number-Yards	1-6	0-0

INDIVIDUAL STATISTICS

RUSHING (Attempts-Yards)

FIU – Anthony Jones 15-92, 3 TD, Christian Alexander 11-83, D'Vonte Price 6-39, Maurice Alexander 3-12, 1 TD, Napoleon Maxwell 7-11, Team 1-(-1). TOL – Eli Peters 5-43, Bryant Koback 14-42, 1 1 TD, Shakif Seymour 8-39.

PASSING (Completions-Attempts-Interceptions)

FIU - C. Alexander 17-26-0, 209 yds., 1 TD; M. Alexander 1-1-0, 14 yds.

TOL – Peters 22-38-0, 264 yds., 3 TD. RECEIVING (Receptions-Yards)

FIU – M. Alexander 5-30, Tony Gaiter IV 4-52, Sterling Palmer 3-64, 1 TD, Austin Maloney 2-28, Maxwell 2-10, Bryce Singleton 1-32, CJ Worton 1-7. TOL – Diontae Johnson 6-98, 1 TD, Cody Thompson 5-55, Jon'Vea Johnson 3-49, 2 TD, Seymour 2-17, Reggie Gilliam 2-13, Koback 2-11, Desmond Phillips 1-15, Drew Rosi 1-6. **PUNTING (Punts-Average-Long)**

FIU - Stone Wilson 4-41.8, 52 long. TOL - Bailey Flint 5-45.4, 54 long.

Thomas A. Robinson National Stadium

The Makers Wanted Bahamas Bowl is played in Nassau's state-of-the-



medal at the 1962 Central American and Caribbean Games.

Robinson won nine Big Ten Conference titles as a sprinter at the University of Michigan from 1959-61. He was inducted into Michigan's Hall of Honor in 1985 and the inaugural class of Michigan's Men's Track and Field Hall of Fame in 2006.

Discussions on the new stadium had begun some nine years before, with Robinson himself

chairing the initial and final committee on the stadium. Robinson died November 25, 2012, just two days after the celebration of his partici-

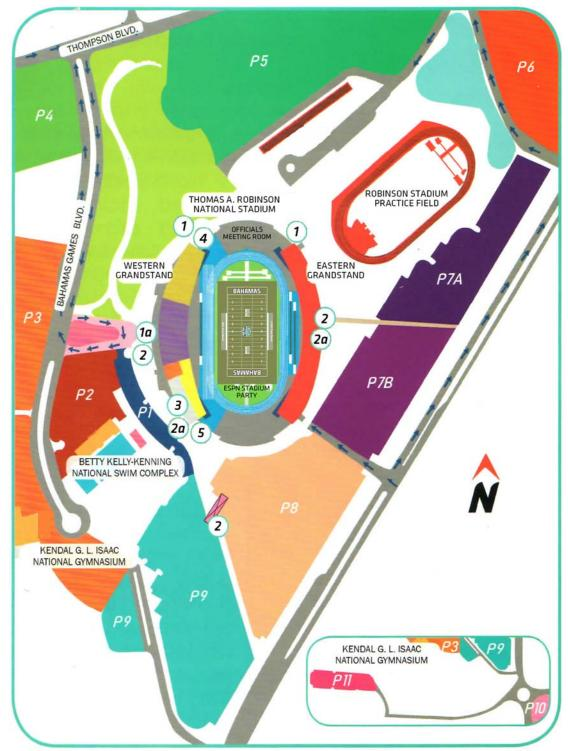
pation in the Melbourne Olympics and before he could see the facility that bears his name in use.

The facility has been the site for track (2013 Carifta Games and the 2014



THOMAS A. ROBINSON NATIONAL STADIUM CAMPUS





EI	۷	T	R	A	N	C	ES

- 1 Teams 3 - Media 1a - VIPs 3 - ESPN Crew 1a - Spirit Groups 4 - Officials
- 2 Spectators/Vendors 4 Pre/Half Performers
- 2a Institution Will-Call 5 ESPN Stadium Party

	PARKING
P1 - ABACO	P5 - EXUMA
P2 - ACKLINS	P6 - GRAND BAHAMA
P3 - CAT ISLAND	P7A&B - INAGUA

- INAGUA P4 - ELEUTHERA **P8 - MAYAGUANA**
- **P9 RAGGED ISLAND** P10 - RUM CAY RAND BAHAMA P11 - SAN SALVADOR

Giving Back to the Bahamas



children

Part of the Bahamas Bowl mission statement is "promoting The Bahamas and highlighting the educational and athletic opportunities for the youth of The Islands through college football."

That mission was realized as the bowl hosted two events December 18 in Nassau to give back to the children of the Bahamas, thanks to the student-athletes, coaches and spirit groups of Buffalo and Charlotte.

A group of student-athletes and spirit groups from both schools visited The Ranfurly Homes for Children. After over 50 years, the Ranfurly Homes for Children is still a place of hope for young Bahamians. The home is a haven, a learning ground, a place where warm memories take shape for boys and girls whose

life circumstances may have otherwise taken them on a very different path.

The current Ranfurly administration, led by president Alexandra Maillis-Lynch and administrator Alexander Roberts, has partnered with local and international organizations to further enhance the lives of Ranfurly residents.

Since the beginning of the Makers Wanted Bahamas Bowl in 2014, the bowl has had a close relationship with Ranfurly and its residents, assisting the children and the home with various needs. Outside groups, seeing Ranfurly promoted on the ESPN broadcasts, have also raised money for the children living there as well as helping with infrastructure needs at the home, including a new laundry facility and sports equipment.

Ranfurly has 501(c)(3) status, so donations from US citizens and companies are tax-deductible.

For more information, visit RanfurlyHome.org.


Also on December 18, a group of student-athletes from both schools traveled to the fields just outside the old Thomas Robinson Stadium adjacent to the location of today's game to conduct a Youth Football Clinic in conjunction with USA Football and the Makers Wanted Bahamas Bowl, sponsored by KFC.

With the help of the student-athletes of the two institutions and representatives of the

Commonwealth American Football League (CAFL), USA Football conducted its Heads Up FootballSM FUNdamentals clinic, which introduces children to football by teaching basic skills in a FUN and energetic environment. Certified clinicians use a series of drills to show passing, catching and running skills in a non-contact setting.

Each child attending the clinic received a bowl t-shirt, a ticket voucher to today's game, and, most importantly, the smiles, encouragement and fellowship provided by those student-athletes, coaches and spirit groups participating in today's game.

For more information on USA Football and its programs, visit usafootball.com.



ASSICA



For Immediate Release: December 10, 2019 Contact: Chris Pika, Makers Wanted Bahamas Bowl Director of Communications Email: chris.pika@bahamasbowl.com; Cell: (678)-908-4853

ESPN'S STEVE LEVY, GREG MCELROY & DIANNA RUSSINI TO CALL 2019 MAKERS WANTED BAHAMAS BOWL

NASSAU, Bahamas – Veteran ESPN *SportsCenter* anchor and college football commentator **Steve Levy**, 2010 BCS National Championship-winning quarterback **Greg McElroy** and sideline reporter **Dianna Russini** will call the 2019 Makers Wanted Bahamas Bowl between Buffalo (7-5) and Charlotte (7-5) for ESPN on Friday, Dec. 20 in Thomas A. Robinson National Stadium at 2 p.m. ET.

Levy has been ESPN's play-by-play voice for every game in the bowl's history. McElroy (analyst) and Russini (sideline reporter) will each work the Makers Wanted Bahamas Bowl for the first time.

Adam Coppinger will be the producer and Brett Lancaster will serve as director for the fourth-consecutive year on the broadcast.

Steve Levy is one of ESPN's longest-running *SportsCenter* anchors, having joined the network in August 1993. He is most often seen on the 11 p.m. ET edition or other late-night shows, as well as on the *SportsCenter* program on the ESPN App.

In addition to his *SportsCenter* duties, in 2016, Levy returned to the college football play-by-play booth to work a weekly ABC/ESPN afternoon game.

Levy has hosted *SportsCenter* from many of the biggest events in sports, including the Super Bowl, NBA Finals, Final Four, College Football Playoff and more. He and ESPN hockey analyst **Barry Melrose** have covered the Stanley Cup Finals for ESPN every year since 1995.

Along the way, he has also handled play-by-play on the NHL (1995–2005) on ESPN, ESPN2 and ABC Sports, college football on ESPN2 (1999–2002) and the NCAA Division I men's hockey semifinals and finals – "The Frozen Four" – in 1998 and '99. He and Melrose teamed to call ESPN's telecasts of the World Cup of Hockey in 2016.

Greg McElroy serves as a college football analyst for Saturday games on ABC/ESPN, and he also contributes to SEC Network's studio show, *SEC Now.* In the fall of 2017, he joined **Marcus Spears** for a new, weekly hour of SEC football talk as *Thinking Out Loud* debuted on September 4 on SEC Network.

McElroy joined ESPN in 2014 as an analyst for the SEC Network.

McElroy was an Alabama quarterback from 2007 to 2011, during which time he led the Crimson Tide to the 2010 BCS National Championship. He had previously ushered the Tide to an SEC Championship Game victory and was named MVP of the contest (2009). He finished his college career with a 24-3 record.

He was named 2010 ESPN/CoSIDA Academic All-American of the Year and first-team Academic All-American. Often cited as a cerebral quarterback for his intelligence, McElroy was a Rhodes Scholarship finalist in 2010.

The New York Jets drafted McElroy in 2011, and he retired from the Cincinnati Bengals in 2013.

Dianna Russini is an NFL reporter and host who contributes to ESPN's year-round coverage of the National Football League. Her multi-faceted role includes reporting, hosting, analysis and features. She contributes to *NFL Live, Sunday NFL Countdown, Fantasy Football Now* and *SportsCenter*, and she often breaks NFL news stories.

Russini originally joined the company in July 2015 as a *SportsCenter* anchor. In the summer of 2017, she transitioned to her current role.

Prior to ESPN, Russini was the main sports anchor at WRC-TV (NBC4) in Washington, D.C., where she anchored evening sportscasts, reported from major live events and broke news on both television and social media.

Russini played four sports in high school, and she was a NCAA Division I soccer player at George Mason University for four years.

In addition to the ESPN TV broadcast, the 2019 Makers Wanted Bahamas Bowl will be broadcast nationally in the United States on radio via Red Voice/Gameday Radio and the Makers Wanted Bahamas Bowl Radio Network for the fifth-straight year. Veteran play-by-play announcer **Kyle Wiggs** and color analyst **Rob Best** will call the action from Thomas A. Robinson National Stadium. Wiggs will call his third consecutive Makers Wanted Bahamas Bowl, while Best will be the color analyst for the fifth-straight time.

For more information on the 2019 Makers Wanted Bahamas Bowl, visit <u>MakersWantedBahamasBowl.com</u>. The game is one of 16 postseason bowl games owned and operated by ESPN Events, a division of ESPN.

About The Makers Wanted Bahamas Bowl

The Makers Wanted Bahamas Bowl will provide student-athletes, conference partners, alumni, fans and sponsors a first-class international bowl experience while promoting The Bahamas and highlighting the educational and athletic opportunities for the youth of The Islands through college football. The sixth-annual Makers Wanted Bahamas Bowl, the longest-running international bowl game in college football history, will take place in Nassau, Bahamas on December 20 at Thomas A. Robinson National Stadium between Buffalo from the Mid-American Conference and Charlotte from Conference USA. The game will be televised nationally in the United States on ESPN.

ESPN Events

<u>ESPN Events</u>, a division of ESPN, owns and operates a large portfolio of 35 collegiate sporting events worldwide. The roster includes three Labor Day weekend college football games, the FCS opening-weekend game, 16 college bowl games, 11 college basketball events, a college softball event and two college award shows, which accounts for approximately 375-plus hours of live programming, reaches almost 64 million viewers and attracts over 800,000 attendees each year. With satellite offices in Albuquerque, Atlanta, Birmingham, Boca Raton, Boise, Dallas-Fort Worth, Frisco, Honolulu, Houston, Las Vegas, Montgomery and Tampa, ESPN Events builds relationships with conferences, schools and local communities, as well as providing unique experiences for teams and fans.

For more information, visit the official website, Facebook, Twitter or YouTube pages.

MAKERS WANTED BAHAMAS BOWL







CHARLOTTE 49ERS

2019 BUFFALO (7-5, 5-3 MAC)

BUFFALO BULLS

AUGUST/SEPTEMBER

Aug. 2	W, 38-10									
7	at Penn State	L, 13-45								
14	at Liberty	L, 17-35								
21	TEMPLE	W, 38-22								
28	at Miami (Ohio)*	L, 20-34								
OCTOBER										
5	OHIO*	L, 20-21 (OT)								
19	at Akron*	W, 21-0								
26	CENTRAL MICHIGAN*	W, 43-20								
NOVE	MBER									
2	at Eastern Michigan*	W, 43-14								
14	at Kent State*	L, 27-30								
20	TOLEDO*	W, 49-30								
29	BOWLING GREEN*	W, 49-7								

DECEMBER

20 vs. Charlotte (Makers Wanted Bahamas Bowl)

* - MAC games; home games in CAPS

2019 CHARLOTTE (7-5, 5-3 C-USA)

AUGUST/SEPTEMBER

	Aug. 29	GARDNER-WEBB	W, 49-28							
	7	at Appalachian State	L, 41-56							
	14	UMASS	W, 52-17							
	21	at Clemson	L, 10-52							
	L, 27-45									
	OCTOBER									
	12	at FIU*	L, 23-48							
	19	at WKU*	L, 14-30							
	26	NORTH TEXAS*	W, 39-38							
	NOVE	MBER								
	2	MIDDLE TENNESSEE*	W, 34-20							
	9	at UTEP*	W, 28-21							
	23	MARSHALL*	W, 24-13							
	30	at Old Dominion*	W, 38-22							
	DECEN	IBER								
	20	vc. Buffalo (Malcore Wanted Daham								

vs. Buffalo (Makers Wanted Bahamas Bowl) 20 * - C-USA games; home games in CAPS



BUFFALO (7-5, 5-3 MAC) vs. CHARLOTTE (7-5, 5-3 C-USA)

Friday, Dec. 20, 2019 • 2:00 p.m. (ET) • ESPN • Nassau, Bahamas • Thomas A. Robinson National Stadium

-10 -45 -35 -22 -34	Site Thomas A. Robinson National Stadium Capacity	NicknameBulls 2019 Record7-5 (5-3 MAC) Head CoachLance Leipold Record at Bufflo (Yrs.)xx-xx (xx)
OT) 1-0 -20	FacebookBahamasBowl Twitter@TheBahamasBowl Hashtag#BahamasBowl Series RecordFirst Meeting	Nickname

THE SERIES

- » The 2019 Makers Wanted Bahamas Bowl will be the first meeting between the Buffalo Bulls and the Charlotte 49ers. Conference USA leads the MAC in the overall Makers Wanted Bahamas Bowl series 3-2.
- THE COACHES

ELK GROVE VILLAGE ILLINOIS

- » LANCE LEIPOLD is in his fifth season as Buffalo head coach (30-32 record) and his 13th season as a collegiate head coach (139-38 overall). The 2019 Makers Wanted Bahamas Bowl is the Bulls' second-straight bowl appearance and Buffalo's fourth bowl appearance overall. Leipold was head coach at Wisconsin-Whitewater from 2007-14, where he posted a 109-6 record with six NCAA Division III national titles and six National Coach of the Year honors. He was an assistant coach at Wisconsin-Whitewater (1987-88, 1990), Doane (1989), Wisconsin (1991-93), Nebraska-Omaha (1994-2000, 2004-06) and Nebraska (2001-03). Leipold was a standout quarterback at Wisconsin-Whitewater (1983-86).
- WILL HEALY is in his first season as Charlotte head coach (7-5 record) and his fourth season as a collegiate head » coach (20-26 overall). The 2019 Makers Wanted Bahamas Bowl is the 49ers' first bowl appearance. Healy was head coach at Austin Peay (2016-18) and was the 2017 FCS National Coach of the Year. He was an assistant coach at Chattanooga (2009-15). Healy was a quarterback at Richmond (2005-08), and he was a team captain on the Spiders' 2008 NCAA FCS national championship team.

TEAM STATISTICAL COMPARISON

Buffalo (7-5, 5-3 MAC)		MAC)				Charlotte	(7-5, 5	-3 C-U	SA)			2019 NCAA TEAM RANKS (as of D
TEAM STA	TISTIC	:s	BU	F	OPP	TEAM ST	ATIST	ICS	CL	Г	OPP	Category	BUF
Points/Gar	ne		31.5	5	22.3	Points/Ga	me		31.	6	32.5	Total Offense	73
First Down	S		257	7	184	First Dow	15		25	6	233	Rushing Offense	9
Rushing/G	ame		254.3	3	95.3	Rushing/	Game		213.	3	190.8	Passing Offense	121
Passing/Ga	ame		143.2	2	197.8	Passing/C	iame		212.	6	198.3	Passing Efficiency	97
Total Offer	ise/Ga	me	397.4	1	293.1	Total Offe	nse/G	ame	425.	В	389.2	Scoring Offense	47
Fumbles-L	ost		11-8	3	17-10	Fumbles-	Lost		10-	4	12-6	Total Defense	7
Pen./Yds p	er Gan	ne 6	52/45.8	36	4/42.1	Pen./Yds	per Ga	me 6	5/47.	B 7	3/59.5	Rushing Defense	4
Time of Po	ssessi	on	34:12	2	25:22	Time of P	ossess	ion	32:2	5	27:35	Passing Yards Allowed	21
												Passing Efficiency Def.	53
INDIVIDUA	L LEA	DERS	i			INDIVIDU	AL LE/	DERS				Scoring Defense	t-34
RUSHING	Att	Net	Avg	TD	YPG	RUSHING	Att	Net	Avg	TD	YPG	Turnover Margin	t-18
Patterson	280	1626	5.8	17	135.5	LeMay	180	1037	5.8	9	103.7	3rd Down Conversion %	29
Marks	215	1008	4.7	8	84.0	Reynolds	139	781	5.6	6	65.1	4th Down Conversion %	t-25
												3rd Down Conversion % Def.	21
PASSING		C-A-I	Yds	TD	YPG	PASSING		C-A-I	Yds	TD	YPG	4th Down Conversion % Def.	28
Vantrease	93-1	55-1	1116	7	93.0	Reynolds	166-2	67-10	2366	21	197.2	Red Zone Offense	23
												Red Zone Defense	6
RECEIVING	i Rec	Yds	Avg	TD	YPG	RECEIVIN	G Rec	Yds	Avg	TD	YPG	Net Punting	130
Nunn	44	634	14.4	5	57.6	Tucker	49	848	17.3	6	70.7	Punt Returns	75
		278	12.6	1	23.2	Dollar	37	551	14.9	2	45.9	Kickoff Returns	75
Lee	22											First Downs Offense	t-61
Lee	22												
Lee DEFENSE		A-TT	TFL	Int.	PBU	DEFENSE	U	-A-TT	TFL	Int.	PBU	First Downs Defense	3
	U-,	A-TT 4-76	TFL 4.5	Int. 3	PBU 0	DEFENSE Gibbs	-	-A-TT 46-94	TFL 1.5	Int. O	PBU 4	First Downs Defense Fewest Penalties Per Game	-

.com

National Sports Authority

bahama

BUFFALO BULLS DEPTH CHART -

UFF	ENS				
WR	1	ANTONIO NUNN	5-11	210	Jr.
	84	Levi Shetler	6-4	198	Sr.
LT	67	EVIN KSIEZARCZYK	6-6	310	Sr.
	69	Gabe Wallace	6-6	315	r-Fr.
LG	72	PAUL NOSWORTHY	6-4	300	Sr.
	75	Trey Derouen	6-3	315	Gr.
C	62	MIKE NOVITSKY	6-5	295	r-Fr.
	64	Michael Kenefick	6-3	305	Sr.
RG	65	TOMAS JACK-KURDYLA	6-4	300	Sr.
	66	Jacob Gall	6-2	305	So.
RT	73	KAYODE AWOSIKA	6-5	305	Jr.
	59	Jake Fuzak	6-5	300	Jr.
TE	89	ZAC LEFEBVRE	6-6	240	Jr.
	44	Jake Molinich	6-0	260	Jr.
QB	7	KYLE VANTREASE	6-3	230	So.
	4	Trevor Bycznski	6-5	225	Fr.
RB	26	JARET PATTERSON	5-9	195	So.
	5	Kevin Marks	6-0	200	So.
WR	86	CARLTON TODD	5-11	175	Jr.
	23	Ron Cook, Jr.	5-7	190	Fr.
WR	3	DANIEL LEE	6-0	190	Jr.
	17	Bernard Porter	6-3	180	So.

DEF	ENS				
DE	49	TAYLOR RIGGINS	6-2	245	So.
	99	Frendy Darelus	6-5	250	So.
DT	91	EDDIE WILSON	6-4	320	So.
	95	Tyrece Woods	6-2	285	Fr.
DT	93	CHIBUEZE ONWUKA	6-0	290	Jr.
	92	Ronald McGee	6-3	300	So.
DE	50	MALCOLM KOONCE	6-3	250	Jr.
	52	Ledarius Mack	6-1	240	Sr.
LB	20	JAMES PATTERSON	6-0	230	So.
	34	Ja'Varius Harrison	5-11	225	r-So.
LB	42	MATT OTWINOWSKI	6-2	220	Sr.
	30	Rich Miller	6-1	215	Fr.
LB	31	KADOFI WRIGHT	6-3	225	Jr.
	5	Tim Terry, Jr.	6-2	220	So.
СВ	3	AAPRI WASHINGTON	5-9	185	So.
	18	Roy Baker	6-2	200	Jr.
SS	9	JOEY BANKS	5-10	200	Sr.
	28	Dev Lamour	6-2	205	Sr.
FS	33	TYRONE HILL	6-1	205	Jr.
	24	Cory Gross, Jr.	6-2	200	r-Fr.
СВ	12	DEVON RUSSELL	5-9	185	Sr.
	15	Ali Abbas	5-10	180	Jr.

SPECIAL TEAMS

Р	14	JACKSON BALTAR	5-11	165	Fr.
- or	- 7	KYLE VANTREASE	6-3	220	So.
PK	16	ALEX MCNULTY	6-1	210	r-Fr.
- or	- 14	JACKSON BALTAR	5-11	165	Fr.
LS	57	JEREMIAH RIORDAN	6-2	230	Jr.
Н	14	JACKSON BALTAR	5-11	165	Fr.
KR	23	RON COOK, JR.	5-7	190	Fr.
	26	Jaret Patterson	5-9	195	So.
PR	23	RON COOK, JR.	5-7	190	Fr.



CHARLOTTE 49ERS DEPTH CHART -

OFF	ENSI	E				DEF	ENS	E				SP	ECI/
WR	9	VICTOR TUCKER	5-11	182	r-So.	DE	5	ALEX HIGHSMITH	6-3	244	r-Sr.	Р	19
	1	Micaleous Elder	5-9	165	Fr.		99	Taylor Chandler	6-2	220	r-Fr.	- or	- 39
WR	81	TYLER RINGWOOD	6-3	221	r-Jr.	DT	90	TOMMY DOCTOR	6-4	270	r-Sr.	К	11
	25	Noah Henderson	6-1	195	Fr.		60	Bryan Wallace	6-5	260	r-Fr.		18
LT	71	CAMERON CLARK	6-5	296	r-Sr.	DT	98	TIMMY HORNE	6-5	311	r-Jr.	LS	47
	69	Dejan Rasuo	6-6	280	r-Fr.		92	Demond Stewart	6-2	295	Jr.		61
LG	54	DOMINIC TAYLOR	6-3	287	Sr.	DE	40	MARKEES WATTS	6-2	215	So.	Н	3
	75	Jonathan Timmons	6-3	345	r-Jr.		97	Damon Weldon Jr.	6-4	238	r-Fr.		39
C	68	JAELIN FISHER	6-2	278	r-Jr.	LB	34	JEFF GEMMELL	6-3	234	r-Sr.	KR	9
	72	Gage Welborn	6-5	265	r-Fr.		17	Luke Martin	6-1	225	Jr.		5
RG	53	JALEN ALLEN	6-2	295	r-Sr.		33	Jaylon Sharpe	6-3	225	Fr.		8
	69	Dejan Rasuo	6-6	280	r-Fr.	LB	22	HENRY SEGURA	6-2	208	r-So.	PR	8
RT	70	D'MITRI EMMANUEL	6-1	295	r-So.		2	Brelin Faison-Walden	6-1	207	Jr.		6
	77	Malik Harkness	6-4	300	r-Fr.		59	B.J. Turner	5-11	212	r-Fr.		1
SLOT	4	CAMERON DOLLAR	6-1	189	r-So.	Ν	3	JONNIE PITMAN	5-11	175	r-Fr.		
	6	Tre' Goode	6-3	185	Fr.		22	Henry Segura	6-2	208	r-So.		
TE	88	JACOB HUNT	6-4	255	So.	СВ	8	NAFEES LYON	5-9	188	r-Sr.		
	85	Ryan Carriere	6-3	245	r-Jr.		27	Bryson Whitehead	5-11	180	Fr.		
	80	Christian Roberson	6-5	245	Gr.	SS	15	MARQUAVIS GIBBS	6-0	195	Sr.		
QВ	3	CHRIS REYNOLDS	5-11	199	r-So.		23	Matt Martinez	6-2	180	r-Fr.		
	7	Brett Kean	6-1	221	Gr.	FS	1	JA'CIONE FUGATE	5-10	182	r-Jr.		
RB	32	BENNY LeMAY	5-9	218	Sr.		24	Solomon Rogers	6-0	180	Fr.		
	5	Aaron McAllister 5-10 226 r-Ji		r-Jr.	СВ	6	MARQUILL OSBORNE	5-11	185	Sr.			
	30	Ishod Finger	5-6	170	r-Fr.		4	Lance McMillan	6-0	160	r-Fr.		

	SP	ECIA	L TEAMS			
	Р	19	CONNOR BOWLER	6-4	195	r-So.
	- or ·	- 39	KYLE CORBETT	6-0	202	r-Jr.
_	K 11		JONATHAN CRUZ	5-9	170	So.
		18	Jackson VanSickle	6-1	205	r-Sr.
_	LS	47	JACK WELLENHOFER	6-2	193	r-Jr.
		61	Doug McLaughlin	6-1	220	Fr.
_	Н 3		CHRIS REYNOLDS	5-11	199	r-So.
		39	Kyle Corbett	6-0	202	r-Jr.
_	KR	9	VICTOR TUCKER	5-11	182	r-So.
		5	Aaron McAllister	5-10	226	r-Jr.
		8	Nafees Lyon	5-9	188	r-Sr.
_	PR	8	NAFEES LYON	5-9	188	r-Sr.
		6	Marquill Osborne	5-11	185	Sr.
		1	Micaleous Elder	5-9	165	Fr.





BUFFALO BULLS



Satish K. Tripathi President



Mark Alnutt Athletics Director



Lance Leipold Head Coach





Andy Kotelnicki – Offensive Coordinator/Running Backs Brian Borland - Defensive Coordinator/Cornerbacks Rob Ianello - Associate Head Coach/Wide Receivers Alan Hensell - Tight Ends Chris Simpson - Linebackers Taiwo Onatolu - Defensive Ends/Special Teams Jim Zebrowski - Co-Offensive Coordinator/Quarterbacks Scott Fuchs - Offensive Line Jeff Burrow - Safeties George Ricumstrict - Defensive Tackles Michael Painter – Director of Football Operations



#26 RB Jaret Patterson

KEY PLAYERS



#9 S Joey Banks



#7 QB Kyle Vantrease



#49 DE Taylor Riggins

Buffalo Bulls

Head Coach: Lance Leipold (30-32, 5 seasons at Buffalo; 139-38, 13 seasons overall)

OC/RB: Andy Kotelnicki (booth) • DC/CB: Brian Borland (booth) • Assoc HC/WR: Rob lanello (field) • TE: Alan Hensell (booth) • LB: Chris Simpson (field) DE/ST: Taiwo Onatolu (booth) • Co-OC/QB: Jim Zebrowski (field) • OL: Scott Fuchs (field) • S: Jeff Burrow (field) • DT: George Ricumstrict (field)

											_	
No.	Name	Pos. Ht. Wt.	CI.	Hometown/Last School	No.	Name	Pos.	Ht.	Wt.	CI.		Hometown/Last School
1	Antonio Nunn	WR 5-11 200	Jr.	Tampa, Fla./Jefferson HS	57	Jeremiah Riorda	an LS	6-2	215	Jr.	Plymo	outh, Mich./Detroit Jesuit HS
2	Theo Anderson	RB 5-10 215	Jr.	Largo, Fla./Indian Rocks Christian	58	Alain Schaerer	OL	6-3	290	So.	Zurich, Switzerland,	New Mexico Military Institute
+ 3	Aapri Washington	CB 5-9 185	So.	Charlotte, N.C./Mountain Island Charter	59	Jake Fuzak	OL	6-5	300	Jr.	Williamsville,	N.Y./Williamsville South HS
+ 3	Daniel Lee	WR 6-0 190	Jr.	Breaux Bridge, La./Cicso (Texas) College	60	Trevor Cahill	OL	6-6	300	r-Fr.	Bo	hemia, N.Y./Connetquot HS
+ 4	Isaiah King	CB 5-10 190		Norfolk, Va./Norview HS	61	Dom Polizzi	OL	6-1	295	Fr.	E	rockport, N.Y./Brockport HS
+ 4	Trevor Bycznski	QB 6-5 225	Fr.	Berea, Ohio/Berea-Midpark HS	62	Mike Novitsky	OL	6-5	295	r-Fr.		Victor, N.Y./Victor HS
+ 5	Kevin Marks		So.	Norfolk, Va./Norview HS	63	Austin Kunick	OL		295			Victor, N.Y./Victor HS
+ 5	Tim Terry, Jr.	LB 6-2 220		Pittsburgh, Pa./Central Catholic HS	64	Michael Kenefi		6-3				Buffalo, N.Y./Canisius HS
6		LB 6-2 220		Elizabeth, N.J./Elizabeth HS	65	Tomas Jack-Ku	,	6-4				treal, Quebec/Vanier College
+ 7	Dawun Hylton	S 6-1 195		Opa-Locka, Fla./Navy Prep		Jacob Gall		6-2				Ohio/Archbishop Moeller HS
+ 7	Kyle Vantrease	QB 6-3 220		Stow, Ohio/Stow-Munroe Falls HS	67	Evin Ksiezarczy		6-6			West Seneca	, N.Y./West Seneca East HS
+ 8	Dylan McDuffie	RB 6-0 215		Amherst, N.Y./Sweet Home HS	68	Christian Gonza		6-3				Newark, N.J./Shabazz HS
+ 8	Marcus Fuqua		Fr.	Southfield, Mich./Southfield A&T HS	69	Gabe Wallace	OL		315			Columbia/St. Andrew's College
+ 9	Dominic Johnson	QB 6-5 225	Jr.	Windsor, Ontario/Catholic Central HS	70	Nick Zikuski	OL		285		-	amton, N.Y./Binghamton HS
+ 9	Joey Banks	S 5-10 200		Sacramento, Calif./CC of San Francisco		Dan Kubik		6-7				Park, N.Y./Orchard Park HS
+ 10	Matt Myers	QB 6-4 220		West Seneca, N.Y./West Seneca West HS	72	Paul Nosworth	1	6-4				Idwin, N.Y./Grambling State
+ 10	Trey Franklin	CB 5-9 165		Robins, Ga./Warner Robins HS	73	Kayode Awosik		6-5		•	,	outh, Minn./Maple Grove HS
11	Wankeith Akin, Jr.	CB 5-10 175		Roseland, N.J./Don Bosco Prep HS	74	Bence Polgar	OL		305		Way	ne Hills, N.J./Wayne Hills HS
+ 12	Devon Russell	CB 5-9 185		Newcastle, Del./Ellsworth (Iowa) CC		Trey Derouen		6-3				Lilburn, Ga./South Carolina
+ 12	Aaron Chase	QB 6-0 190	Fr.	Lockport, N.Y./Starpoint HS	76	Anthony Laudi		6-6				Villanova, Pa./Radnor HS
+ 13	Tito Overton	WR 5-10 185	Jr.	Lyndhurst, Ohio/Brush HS	77	Caelan Shepard		6-6			A	nnapolis, Md./Broadneck HS
+ 13	Sean Colgan Jelani Foster	LB 6-1 215	Jr.	Goshen, N.Y./Goshen Central HS	78	Dan Clifford		6-4			Distofoud N	Hoboken, N.J./Wagner
+ 14	·	WR 6-1 200	Fr.	Laurel, Md./St. Vincent Pallotti HS	80	Jack Klenk	OL	6-6	300	Jr. Fr.		I.Y./Pittsford Sutherland HS
+ 14	Jackson Baltar Ali Abbas	K/P 5-11 165		Orlando, Fla./Bishop Moore HS	80	Tyler Stephens Mike Dempsey		6-4				ewton Falls, Ohio/LaBrae HS
+ 16	Allex McNulty	CB 5-10 180 K 6-1 210	Jr.	Irvington, N.J./Irvington HS Caledonia, N.Y./McQuaid Jesuit HS	81	Taiyo Iburi-Bet		5-10			Patthogue, I	N.Y./Patchogue-Medford HS Batavia, N.Y./Batavia HS
+ 16	LeMaro Smith Jr.	WR 6-3 200		Cleveland, Ohio/Cleveland Heights HS	83	Marlyn Johnson		6-4			٨٣	bler, Pa./The Peddie School
+ 10	Bernard Porter	WR 6-3 200 WR 6-3 180		Columbia, S.C./Ridge View/Highland (Kan.) CC		Levi Shetler		6-4				sum/Hardin-Simmons Univ.
+ 17	Jahkeel Reef		Fr.	Brooklyn, N.Y./Fort Hamilton HS	85	Julien Bourassa		6-6				Cegep de Vieux Montreal HS
+ 17	Roy Baker	CB 6-2 200	Jr.	Hialeah, Fla./American HS	86	Carlton Todd		5-11		Jr.		terloo, Iowa/Iowa Central CC
+ 18	Trevor Wilson	WR 5-11 190	Fr.	Tallahassee, Fla./Amos P. Godby HS	87	Jovany Ruiz		6-0		Jr.	vva	Fredonia, N.Y./Fredonia HS
+ 19	Shemar Hayes		So.	Rochester, N.Y./Alfred University	89	Zac Lefebvre		6-6		Jr.		Victor, N.Y./Victor HS
+ 19	Javien Cuff		Fr.	Vero Beach, Fla./Vero Beach HS	90	Ahmad Hollowa		6-4			Clarence.	N.Y./Clarence/Erie (N.Y.) CC
20	James Patterson	LB 6-0 230		Glendale, Md./St. Vincent Pallotti HS	91	Eddie Wilson	DT		320			N.J./Milford Academy (N.C.)
21	Justin Mulbah	LB 5-11 220	Jr.	Laurel, Md./St. Vincent Pallotti HS	92	Ronald McGee	DT		300			iter, S.C./Highland (Kan.) CC
22	Mark Davis	CB 6-2 175	Fr.	Bradenton, Fla./Braden River HS	93	Chibueze Onwu	ika DT	6-0	290	Jr.	Bowie	e, Md./Eleanor Roosevelt HS
23	Ron Cook, Jr.	RB 5-7 190	Fr.	Temple Hills, Md./St. John's College	94	Eric Black	DE	6-3	245	So.	Henrie	tta, N.Y./Rush-Henrietta HS
24	Cory Gross Jr.	S 6-2 210		Rochester, N.Y./Brockport HS	+ 95	Tyrece Woods,	•	6-2			Detroit, I	Mich./Martin Luther King HS
+ 25	Tajay Ahmed	RB 6-1 195		Lockport, N.Y./Canada Prep Academy	+ 95	Garrett Selover		5-11				Baldwinsville, N.Y./Baker HS
+ 25	Caleb Tate	LB 6-0 205		Tampa, Fla./Tampa Catholic HS	96	Jordan Avissey		6-5				s, France/Cegep de Thetford
26	Jaret Patterson	RB 5-9 195		Glendale, Md./St. Vincent Pallotti	97	Atunaisa Vainil			275			San Antonio College (Calif.)
27	Steven Shoemaker	WR 6-1 195		East Norwich, N.Y./Oyster Bay HS	98	Georell Kidd	DT		260			la./Miami Northwestern HS
28	Dev Lamour		Sr.	Montreal, Quebec/Vanier College	99	Frendy Darelus	DE	6-5	250	So.	For	t Lauderdale, Fla./Dillard HS
29	Larry Robbins	CB 5-8 175		Miami, Fla./Miami Northwestern HS								
	Rich Miller	LB 6-1 215		Detroit, Mich./Martin Luther King HS		plicate number						
	Ryan Razzano	RB 5-10 180		Manorville, N.Y./Holy Trinity HS	r - re	dshirt						
31	Kadofi Wright Owen Chambers	LB 6-3 225	· ·	Richmond, Va./Henrico HS Central Valley, N.Y./Monroe-Woodbury HS								
32	Tyrone Hill	S 5-10 185 S 6-1 205		Passaic, N.I./Don Bosco Prep	BUF	FALO PRO	NUNCIATI	ON:	5 —			
34	Ja'Varius Harrison	LB 5-11 225	Jr. Jr.	Quincy, Fla./North Florida Christian								
	Max Bowden	WR 6-0 200		Lockport, N.Y./Starpoint HS	PLAY	ERS					Paul Nosworthy	NAHS-worthy
36	Cole Burniston	TE 6-3 240		Grimsby, Ontario/Canisius HS	Ali Ab	bas		AF	l-bah	s	Chibueze Onwuka	Chi-BOOZ-y Ahn-WOOK-a
37	Evan Davis	LS 5-10 245		Fair Haven, N.J./Rumson-Fair Haven HS	Kayoo	le Awosika	Ky-odee A	w-0	seek	a	Matt Otwinowski	OT-win-owski
38	Jackson Westfall	WR 6-5 195		Pittsford, N.Y./Pittsford Mendon HS	C.J. Ba	azile		Ba	-ZEE	L	Devon Russell	Dev-un
39	•	CB 6-3 208	Jr.	Laurel, Md./ASA College (N.Y.)	Trevo	r Bycznski		Bi-Z	IN-sł	ci	Atunaisa Vainikolo	ATU-niece-ah Vine-e-kolo
40	Evan Finegan	P 5-11 195		Sterling Heights, Mich./Bishop Foley HS	Trey D	Derouen		De	e-ROI	N_	Aapri Washington	Ah-pree
	Matt Otwinowski	LB 6-2 225		LaPorte, Ind./LaPorte HS	Jake F	uzak		FEV	V-zac	k	COACHES	
43	Liam O'Mara	RB 6-1 180		Queensbury, N.Y./Queensbury HS	Toma	s Jack-Kurdyla	Toe-mas Jack-	KUR-	dee-l	a	Lance Leipold	Lie-pold
44	Jake Molinich	TE 6-0 260	Jr.	Pittsford, N.Y./Pittsford Sutherland HS	Evin k	(siezarczyk	к	i-ZAF	R-zac	k	Scott Fuchs	Fooks
45	Evan Gantley	S 5-11 185	· ·	Syracuse, N.Y./Onondaga Central HS	Antho	ony Laudicini	Lav	/-de-	:ee-n	a	Rob Ianello	Eye-a-nell-oh
47	Wyatt Molinich	TE 6-0 255	Fr.	Pittsford, N.Y./Pittsford Sutherland HS	Zac L	efebvre		Le	-FAV	E	Andy Kotelnicki	Koh-tul-nicky
48	Fabian Weitz	LB 6-0 220	r-Fr.	Cologne, Germany/Gesamtschule Cologne Rodenkirchen	Max M			м	ichell	e		· · ·
49	Taylor Riggins	DE 6-2 255	Jr.	Webster, N.Y./Massachusetts						_		
50	Malcolm Koonce	DE 6-3 250	Jr.	Peekskill, N.Y./Milford Academy (N.C.)	BUF	FALO QUIO	K FACTS					
+ 51	Zander Heim	DE 6-3 290		Boca Raton, Fla./Keiser University						,	D 11 1	
+ 51	Sankofa Riddle	OL 6-7 250	Fr.	New York, N.Y./Brooklyn Tech HS	Locat		В	uffal			President	Satish K. Tripathi
52	Ledarius Mack	DE 6-1 240	Sr.	Vero Beach, Fla./ASA College (Fla.)	Found				184		Director of Athletics	Mark Alnutt
53	C.J. Bazile	DE 6-3 255	Fr.	Bayonne, N.J./Bayonne HS	Enroll			-	81,50		Stadium/Capacity	UB Stadium/30,200
54	DeShondrick Foxworth	DT 6-1 295	Cr.	Columbia Miss /Iones County (Miss) IC	Nickn	ame			Bull	S	Surface	A-Turf Titan

Conference

Colors

Columbia, Miss./Jones County (Miss) JC

Tallahassee, Fla./Amos P. Godby HS

Penfield, N.Y./Milford Academy (N.C.)

6-1 295

DE 6-1 230 Fr.

LB 6-1 230 r-Fr.

Sr.

55 Kyler Laing

56 Jake Zimmer

DeShondrick Foxworth

Royal Blue and White

Mid-American Conference

Last Bowl

Bowl Appearance

2018 Dollar General Bowl

Fourth



Date Opponent Score Overall Conference Time Attend Aug 29, 2019 **ROBERT MORRIS** W 38-10 1-0 0-0 2:48 18412 Sep 07, 2019 0-0 at #15 Penn State L 13-45 1-1 3:21 104136 Sep 14, 2019 17-35 0-0 3:04 14584 at Liberty L 1-2 Sep 21, 2019 TEMPLE W 38-22 2-2 0-0 3:29 17621 * Sep 28, 2019 at Miami L 20-34 2-3 0-1 3:34 18419 * Oct 05, 2019 OHIO 20-21 0-2 2:57 20042 Lo 2-4 * Oct 19, 2019 at Akron 21-0 3-4 1-2 2:57 16909 W * Oct 26, 2019 CENTRAL MICHIGAN W 43-20 4-4 2-2 3:12 14850 *Nov 02, 2019 43-14 5-4 at Eastern Michigan 3-2 3:05 16017 W *Nov 14, 2019 5-5 at Kent State L 27-30 3-3 3:18 8450 * Nov 20, 2019 W 49-30 6-5 4-3 3:28 13830 TOLEDO *Nov 29, 2019 **BOWLING GREEN** W 49-7 7-5 5-3 3:00 13749

Buffalo Game Results (as of Dec 04, 2019) All games



Buffalo Overall Team Statistics (as of Dec 04, 2019) All games

Team Statistics	UB	OPP
SCORING	378	268
Points Per Game	31.5	22.3
Points Off Turnovers	86	40
FIRST DOWNS	257	184
Rushing	160	71
Passing	78	95
Penalty	19	18
RUSHING YARDAGE	3051	1144
Yards gained rushing	3241	1533
Yards lost rushing	190	389
Rushing Attempts	613	397
Average Per Rush	5.0	2.9
Average Per Game	254.2	95.3
TDs Rushing	33	15
PASSING YARDAGE	1718	2373
	142-261-5	191-328-10
Comp-Att-Int		7.2
Average Per Pass	6.6 12.1	12.4
Average Per Catch		
Average Per Game	143.2	197.8
TDs Passing	13	17
TOTAL OFFENSE	4769	3517
Total Plays	874	725
Average Per Play	5.5	4.9
Average Per Game	397.4	293.1
KICK RETURNS: #-Yards	9-181	37-772
PUNT RETURNS: #-Yards	13-90	13-134
INT RETURNS: #-Yards	10-132	5-77
KICK RETURN AVERAGE	20.1	20.9
PUNT RETURN AVERAGE	6.9	10.3
INT RETURN AVERAGE	13.2	15.4
FUMBLES-LOST	11-8	17-10
PENALTIES-Yards	62-550	64-505
Average Per Game	45.8	42.1
PUNTS-Yards	50-1731	59-2398
Average Per Punt	34.6	40.6
Net punt average	29.9	38.4
KICKOFFS-Yards	70-3931	49-2970
Average Per Kick	56.2	60.6
Net kick average	36.9	39.6
TIME OF POSSESSION/Game	34:12	25:36
3RD-DOWN Conversions	80/180	55/166
3rd-Down Pct	44%	33%
4TH-DOWN Conversions	14/23	12/29
4th-Down Pct	61%	41%
SACKS BY-Yards	38-211	8-59
MISC YARDS	0	0
TOUCHDOWNS SCORED	50	34
FIELD GOALS-ATTEMPTS	10-18	11-15
ON-SIDE KICKS	0-0	3-5
RED-ZONE SCORES	(45-50) 90%	(27-39) 69%
RED-ZONE TOUCHDOWNS	(37-50) 74%	(20-39) 51%
PAT-ATTEMPTS	(46-50) 92%	(31-31) 100%
ATTENDANCE	98504	178515
Games/Avg Per Game	6/16417	6/29752
Neutral Site Games		0/0
	Total	
Score by Quarters 1st 2nd 3rd 4th	JIIULAI	

Score by Quarters	1st	2nd	3rd	4th	от	Total
Buffalo	82 :	154	54	82	6	378
Opponents	49	70	69	73	7	268



Buffalo Overall Individual Statistics (as of Dec 04, 2019) All games

Rushing	g	att	gain	loss	net	avg	td	lg	avg/g
PATTERSON, Jare	1	280	1663	37	1626	5.8	17	82	135.5
MARKS, Kevin	1		1049		1008	4.7	8	70	84.0
MCDUFFIE, Dylan	1	23	151	1	150	6.5	0	21	15.0
COOK, Ron	1	18	102	6	96	5.3	1	25	8.0
MYERS, Matt	5	30	150	56	94	3.1	2	33	18.8
VANTREASE, Kyle	1	23	83	24	59	2.6	5	16	4.9
ANDERSON, Theo	9	9	43	2	41	4.6	0	13	4.6
TEAM	9	15	0	23	-23	-1.5	0	0	-2.6
Total	1	613	3241	190	3051	5.0	33	82	254.2
Opponents	1	397	1533	389	1144	2.9	15	58	95.3
Passing	g		ficcom			ct	yds	td	lg avg/g
VANTREASE, Kyle)9 93			.0 11	116	7	61 93.0
MYERS, Matt	5	106.0	06 49	-105	-4 46	.7 6	602	6	42120.4
BYCZNSKI, Trevo	1	0.0	00 0)-1-0	0	.0	0	0	0.0
Total	1	122.3	30 142	2-261	-5 54	.4 17	718	13	61143.2
Opponents	1	130.0	01191	-328	-10 58	.2 23	373	17	80197.8
Receiving	g	no.	yds	av	g td	lg	avg	/g	
NUNN, Antonio	1	44	634	14.4	45	42	57	.6	
LEE, Daniel	1	22	278	12.6	<u> 5</u> 1	33	23	.2	
LEFEBVRE, Zac	1	19	217	11.4	42	40	21	.7	
PATTERSON, Jare	1	13	209	16.1	1 1	61	17	.4	
MARKS, Kevin	1	12	41	3.4	4 0	10	3	.4	
TODD, Carlton	1	10	115	11.	50	28	10	.5	
JOHNSON, Domini	1	6	46	7.7	71	12	4	.6	
COOK, Ron	1	5	40	8.0	0 0	23	3	.3	
JOHNSON, Marlyn	4	3	67	22.3	30	33	16	.8	
MCDUFFIE, Dylan	1	3	25	8.3	31	13	2	.5	
SMITH, LeMaro	4	2	19	9.5	50	14	4	.8	
OVERTON, Tito	6	1	16	16.0	0 0	16	2	.7	
BOURASSA, Julie	1	1	6	6.0		6		.6	
BURNISTON, Cole	1	1	5	5.0		5		.4	
Total	1		1718	12.			143		
Opponents	1		2373	12.4			197		
				-	-			-	

Punt Returns	no.	yds avg	td	lg
COOK, Ron	10	67 6.7	0	15
ANDERSON, Theo	2	7 3.5	0	0
NUNN, Antonio	1	1616.0	0	16
Total	13	90 6.9	0	16
Opponents	13	13410.3	0	26
Interceptions	no.	yds avg	td	lg
BANKS, Joey	3	7023.3	1	46
WRIGHT, Kadofi	2	4020.0	1	40
WASHINGTON, Aa	2	10 5.0	0	10
OTWINOWSKI, Ma	1	2 2.0	0	2
AKIN, Wankeith	1	1010.0	0	10
RUSSELL, Devon	1	0.0	0	0
Total	10	13213.2	2	46
Opponents	5	7715.4	2	36
Kick Returns	no.	yds avg	td	lg
COOK, Ron	5	11222.4	0	43
OVERTON, Tito	2	4221.0	0	30
BOURASSA, Julie	1	1111.0	0	11
PATTERSON, Jare	1	1616.0	0	16
Total	9	18120.1	0	43
Opponents	37	77220.9	0	54
Fumble Returns	no.	yds avg	td	lg
BLACK, Eric	1	0.0	0	0
MACK, Ledarius	1	3535.0	1	35
RIGGINS, Taylor	1	6 6.0	0	6
WRIGHT, Kadofi	•	0 0 0	1	0
	0	0.0		0
Total	<u>0</u> 3	4113.7	2	35



Buffalo Overall Individual Statistics (as of Dec 04, 2019) All games

				PAT	г				
Scoring	td	fg	kick	rush	rcv p	ass	dxs	saf	pts
PATTERSON, Jare	18	-	-	-	-	-	-	-	108
MCNULTY, Alex	-	9-14	36-38	-	-	-	-	-	63
MARKS, Kevin	8	-	-	-	-	-	-	-	48
VANTREASE, Kyle	5	-	-	-	-	-	-	-	30
NUNN, Antonio	5	-	-	-	-	-	-	-	30
BALTAR, Jackson	-	1-4	10-12	-	-	-	-	-	13
WRIGHT, Kadofi	2	-	-	-	-	-	-	-	12
MYERS, Matt	2	-	-	-	-	-	-	-	12
LEFEBVRE, Zac	2	-	-	-	-	-	-	-	12
LEE, Daniel	1	-	-	-	-	-	-	-	6
MCDUFFIE, Dylan	1	-	-	-	-	-	-	-	6
BURNISTON, Cole	1	-	-	-	-	-	-	-	6
BOURASSA, Julie	1	-	-	-	-	-	-	-	6
JOHNSON, Domini	1	-	-	-	-	-	-	-	6
COOK, Ron	1	-	-	-	-	-	-	-	6
MACK, Ledarius	1	-	-	-	-	-	-	-	6
BANKS, Joey	1	-	-	-	-	-	-	-	6
ONWUKA, Chibuez	-	-	-	-	-	-	-	1	2
Total	50	10-18	46-50	-	-	-	-	1	378
Opponents	34	11-15	31-31	0-1	-	0-2	-	-	268

Total Offense	g	plays	rush	pass	totala	avg/g
PATTERSON, Jare	12	280	1626	0	16261	35.5
VANTREASE, Kyle	12	178	59	1116	1175	97.9
MARKS, Kevin	12	215	1008	0	1008	84.0
MYERS, Matt	5	135	94	602	6961	39.2
MCDUFFIE, Dylan	10	23	150	0	150	15.0
COOK, Ron	12	18	96	0	96	8.0
ANDERSON, Theo	9	9	41	0	41	4.6
TEAM	9	15	-23	0	-23	-2.6
Total	12	874	3051	1718	47693	397.4
Opponents	12	725	1144	2373	35172	293.1

Field Goals	fg pct.01-192	20-29 30-39	40-49	50-99	lg b	lk	Punting	no.	yds avg	lg	tb	fc	i205()+ b	lk
MCNULTY, Alex	9-14 64.3 0-0	3-3 4-6	2-5	0-0	45	0	BALTAR, Jackson	27	98936.6	52	5	4	7	3	0
BALTAR, Jackson	1-4 25.0 0-0	0-1 0-0	0-2	1-1	52	1	VANTREASE, Kyle	16	55334.6	51	0	5	1	1	0
							FINEGAN, Evan	5	15631.2	41	0	3	4	0	1
FG Sequence	Buffalo	Орр	onents				TEAM	2	3316.5	33	0	1	0	0	1
Robert Morris	(40)	(28)					Total	50	17334.6	52	5	13	12	4	2
Penn State	49,(32),(25)	(32)					Opponents	59	23940.6	64	2	22	23 1	2	1
Liberty	37,45,(45)	-													
Temple	(52),48	(34)					Kickoffs	no.	yds avg	tb	ob	retn	ne	t y d	In
Miami	-	(53)	,(21)				MCNULTY, Alex	67	37956.6	22	1				
Ohio	24,46	52					BALTAR, Jackson	3	14147.0	1	0				
Akron	48,36	45,4	5				Total	70	39356.2	23	12	20.9	36.9) 2	28
Central Michigan	(29), (29), (39)	-					Opponents	49	29760.6	34	12	20.1	39.6	5 2	25
Eastern Michigan	-	-													
Kent State	(31),(31)	(23)	,(33),(4	4)											
Toledo	-	37,(21),(38),(41)											
Bowling Green	-	-													

Numbers in (parentheses) indicate field goal was made.



Buffalo Overall Individual Statistics (as of Dec 04, 2019) All games

All Purpose	g	rush	rcv	pr	kr	ir	total	avg/g
PATTERSON	12	1626	209	0	16	0	1851	154.2
MARKS, Kevi	12	1008	41	0	0	0	1049	87.4
NUNN, Anton	11	0	634	16	0	0	650	59.1
COOK, Ron	12	96	40	67	112	0	315	26.2
LEE, Daniel	12	0	278	0	0	0	278	23.2
LEFEBVRE,	10	0	217	0	0	0	217	21.7
MCDUFFIE,	10	150	25	0	0	0	175	17.5
TODD, Carlto	11	0	115	0	0	0	115	10.5
MYERS, Matt	5	94	0	0	0	0	94	18.8
BANKS, Joey	12	0	0	0	0	70	70	5.8
JOHNSON,	4	0	67	0	0	0	67	16.8
VANTREASE	12	59	0	0	0	0	59	4.9
OVERTON, T	6	0	16	0	42	0	58	9.7
ANDERSON,	9	41	0	7	0	0	48	5.3
JOHNSON, D	10	0	46	0	0	0	46	4.6
WRIGHT, Ka	9	0	0	0	0	40	40	4.4
SMITH, LeMa	4	0	19	0	0	0	19	4.8
BOURASSA,	10	0	6	0	11	0	17	1.7
AKIN, Wanke	11	0	0	0	0	10	10	0.9
WASHINGT	12	0	0	0	0	10	10	0.8
BURNISTON,	12	0	5	0	0	0	5	0.4
OTWINOWS	12	0	0	0	0	2	2	0.2
TEAM	9	-23	0	0	0	0	-23	-2.6
Total	12	3051	1718	90	181	132	51724	431.0
Opponents	12	1144	2373	134	772	77	45003	375.0



Buffalo Overall Defensive Statistics (as of Dec 04, 2019) All games

			т	ckles		Saaka	Daga	defens	-	Fumbles		blkd	
# Defensive Londors	~ ~ ~				tfl/yds	Sacks					ff		
# Defensive Leaders9 BANKS, Joey	gp 12	ua 52	<u>a</u> 24	<u>tot</u> 76	4.5-14	no-yds 1.0-2	int-yds 3-70		qon	rcv-yds	1	KICK	saf
42 OTWINOWSKI, Mat	12	38	34	72	3.5-11	0.5-3	1-2	1	1	•	1	•	•
33 HILL, Tyrone	12	47	18	65	2.5-6	0.5-5	1-2	9	T	•	Т	•	
	12	23	21	44	10.0-47	8.5-46	•	9	6	3-6	1	•	
							•	•	6	3-0	1	•	•
93 ONWUKA, Chibuez	12	25	17	42	8.0-26	3.5-20	•	•	2	•	•	•	1
20 PATTERSON, Jame	9	24	14	38	6.5-15	1.5-3	•		1	•	T	•	
5A TERRY, Tim	12	18	20	38	1.5-7	1.0-6		2	1	•	•	•	•
12 RUSSELL, Devon	12	30	7	37	1.5-7	1.0-7	1-0	9	•	•	•	•	
24 GROSS, Cory	11	18	19	37	0.5-1			1	•		•	•	•
3 WASHINGTON, Aap	12	25	6	31	1.0-2		2-10	4		1-0		•	
50 KOONCE, Malcolm	12	18	11	29	9.0-43	7.0-38			4		2		
31 WRIGHT, Kadofi	9	17	11	28	2.5-19	2.0-18	2-40		1	2-0	1		
91 WILSON, Eddie	12	13	8	21	1.5-5	0.5-4		2			2		
52 MACK, Ledarius	12	14	5	19	11.0-52	7.0-43			2	1-35	3		
18 BAKER, Roy	12	15	3	18				4					
6 MICHEL, Max	12	8	6	14	1.0-4	1.0-4				1-0			
92 MCGEE, Ronald	12	3	8	11	1.0-4	0.5-3			3				
34 HARRISON, Ja'Va	12	3	7	10					1				
30 MILLER, Rich	12	5	4	9									
95 WOODS, Tyrece	10	2	6	8	2.0-6	1.5-5		1					
48 WEITZ, Fabian	12	5	2	7									
94 BLACK, Eric	10	5	1	6						1-0			
15 ABBAS, Ali	10	5	1	6			•	•	•	10	•	•	•
2 ANDERSON, Theo	9	2	3	5			•			•	•		
54 FOXWORTH, DeSho	4	2	3	5	1.5-4	0.5-2	•	•	•	•	•	-	•
4 KING, Isaiah	11	2	2	4	1.5 4	0.5 2	•	•		•	•	•	
97 VAINIKOLO, Atun	9	2	2	4		•	•	•	•	•	•	•	•
28 LAMOUR, Dev	11	2	3	3			•	•	•	•	•	•	•
-	12	. 1	2	3	•		•	•	•		•	•	•
37 DAVIS, Evan		1 3	Z	3	1.0-7	107	•	•	•	1-0	•	•	•
99 DARELUS, Frendy	10	3			1.0-7	1.0-7	•	•	•		•	•	
8 MCDUFFIE, Dylan	10		2	2			•	•	•	•	•	•	•
1K MCNULTY, Alex	12	2		2	•		•	•	•	•	•	•	
21 MULBAH, Justin	10		1	1				•	•	•	•	•	•
39 POWELL, Dylan	4		1	1				•	•		•	•	
11 AKIN, Wankeith	11	1		1			1-10				•		•
TM TEAM	9	1		1						•			
5 MARKS, Kevin	12		1	1									
40 FINEGAN, Evan	2	1		1									
73 AWOSIKA, Kayode	11	1		1									
45 GANTLEY, Evan	12	1		1									
68 GONZALEZ, Chris	1	1		1	1.0-1								
10 MYERS, Matt	5							1					
Total	12	433	273	706	71-281	38-211	10-132	34	22	10-41	12	1	1
Opponents	12	496	406	902	58-167	8-59	5-77	36	20	8-0	8	4	



CHARLOTTE 49ERS



Dr. Phil Dubois Chancellor



Mike Hill Athletics Director



Will Healy Head Coach



ASSISTANT COACHES/STAFF

Marcus West – Assistant Head Coach/Co-Defensive Coordinator Alex Atkins – Offensive Coordinator/Offensive Line Mark Carney – Quarterbacks Brandon Cooper – Co-Defensive Coordinator/Safeties Sean Dawkins – Run Game Coordinator/Running Backs Tommy Langford – Nickels Montario Hardesty – Receivers Eddie Hicks – Cornerbacks Max Thurmond – Special Teams Coordinator/Linebackers Cody Woodiel – Tight Ends Carter Crutchfield – Director of Football Relations



#71 OL Cam Clark


KEY PLAYERS



#5 DE Alex Highsmith



#3 QB Chris Reynolds



#32 RB Benny LeMay

Charlotte 49ers

Head Coach: Will Healy (7-5, 1 season at Charlotte; 20-26, 5 seasons overall)

Asst HC/Co-DC: Marcus West (booth) • OC/OL: Alex Atkins (field) • QB: Mark Carney (booth) • Co-DC/S: Brandon Cooper (field) • RGC/RB: Sean Dawkins (field) NB: Tommy Langford (field) • WR: Montario Hardesty (field) • CB: Eddie Hicks (booth) • ST/LB: Max Thurmond (field) • TE: Cody Woodiel (field)

		_			.				_			-		
	Name		Ht.			Hometown/Last School		Name			Wt.			Hometown/Last School
	Micaleous Elder		5-9			Murfreesboro, Tenn./Blackman HS		Matthew Longley			225 295			edo, Ohio/Springfield HS
	Ja'Cione Fugate Brelin Faison-Walden		5-10 6-1			Hampton, Va./Kecoughtan HS Greensboro, N.C./Penn State		Jalen Allen Dominic Taylor			295			nd./Hutchinson (Kan.) CC Ga./Hutchinson (Kan.) CC
$\frac{2}{+3}$	Jonnie Pitman		5-11			Temple Hills, Md./ Potomac HS		Michael Adams			306			erville, Ga./Chattooga HS
	Chris Reynolds				r-So.	Mocksville, N.C./Davie HS		Will Graham			229			N.C./Cardinal Gibbons HS
$\frac{1}{+4}$	Cameron Dollar				r-So.	Denver, N.C./East Lincoln HS		Johnny Ray			258			Pleasant, S.C./Wando HS
+ 4	Lance McMillan				r-Fr.	Greensboro, N.C. Grimsley HS		B.J. Turner			208			reensboro, N.C./Page HS
	Alex Highsmith				r-Sr.	Wilmington, N.C./Eugene Ashley (N.C.) HS		Bryan Wallace			260			lle, Va./Clarke County HS
+ 5	Aaron McAllister		5-10			Live Oak, Fla./Suwannee HS		, Doug McLaughlin			220			ail, N.C./Porter Ridge HS
+ 6	Tre' Goode	WR	6-3	185	Fr.	Jamestown, N.C./Ragsdale HS		Jacob Webb	OL	6-5	286	r-So.	C	anton, Ga./Creekview HS
+ 6	Marquill Osborne	DB	5-11	185	Sr.	Cornelius, N.C./Tennessee	68	Jaelin Fisher	OL	6-2	278	r-Jr.	Nashv	ille, Tenn./Pearl Cohn HS
+ 7	Cameron Bent	DB	5-11	180	r-So.	Bluffton, S.C./Bluffton HS	69	Dejan Rasuo	OL	6-6	280	r-Fr.	Green	sboro, N.C./Ragsdale HS
+ 7	Brett Kean	QB	6-1	221	Sr.	Cleveland, Ohio/South Florida	70	D'Mitri Emmanuel	OL	6-1	295	r-So.	Waxha	w, N.C./Marvin Ridge HS
+ 8	Nafees Lyon	DB	5-9	188	r-Sr.	Charlotte, N.C./Mallard Creek HS	71	Cameron Clark	OL	6-5	296	r-Sr.	Greensbo	ro, N.C./Ben L. Smith HS
+ 8	Willie Taylor	QB	6-3	195	Fr.	Cary, N.C./Green Hope HS	72	Gage Welborn	OL	6-5	265	r-Fr.	Stan	ley, N.C./East Lincoln HS
9	Victor Tucker				r-So.	Miami Gardens, Fla./Carol City HS		Yontez Jarrell	OL		265			onville, Fla./Ed White HS
+ 10	Tyriq Harris				r-Sr.	Roanoke, VA/Hidden Valley HS		Tim Baten			322			N.C./Victory Christian HS
+ 10	Dylan Ratliff				r-Fr.	Harrisburg, N.C./Hickory Ridge HS		Jonathan Timmons			345			enn./Coffeyville (Kan.) CC
+ 11	Preston Brown		5-10			Charlotte, N.C./West Mecklenburg HS	77	Malik Harkness	OL		300			off, S.C./Lugoff-Elgin HS
	Jonathan Cruz	K		170		Cartersville, Ga./Cartersville HS		Christian Roberson			245		Powder Sprin	gs, Ga./Mississippi State
	Christian Haynes		5-7			Jacksonville, N.C./Elizabeth City State	81	Tyler Ringwood			221			Buffalo, N.Y./Buffalo
13	Terrick Smalls Jr.				r-Fr.	Pooler, Ga./Benedictine Military HS		Zach Gemmell			190 184			Forest, N.C./Heritage HS
14	Joe Thompson		6-1 6-0			Ashburn, Va./Stone Bridge HS West Palm Beach, Fla./Coffeyville (Kan.) CC		Chris Wiggins Rhett Read		-	-			nsboro, N.C./Grimsley HS xas/Blinn (Texas) College
+ 15+ 15+ 15	Marquavis Gibbs Justin Jeffery		6-1			Richmond Hill, Ga./Richmond Hill HS		Ryan Carriere		6-4	230	Jr.		ganville, Ga./Grayson HS
+ 15	Evan Shirreffs		6-5			Jefferson, Ga./Miami (Fla.)	+ 86	Moss Saccomanno	TE		245	r-jr. jr.		Ala./Dodge City (Kan.) CC
+ 17	Luke Martin		6-1			Cumming, Ga./Georgia Military College		Antoine Shaw			235			I.C./Richmond Senior HS
+ 17	Ford Werness		6-0			Raleigh, N.C./Mississippi	87	Isaiah Harris			255			ail, N.C./Marvin Ridge HS
+ 18	Prince Bernah	,	6-1			Gastonia, N.C./Hunter Huss HS		Jacob Hunt			255			a./The Darlington School
+ 18	Jackson VanSickle	K			r-Sr.	Charlotte, N.C./Virginia Tech	89	Quinton Patten			185			ood, S.C./Blythewood HS
+ 19	Connor Bowler	Р			r-So.	Glenmoore, Pa./Temple	90	Tommy Doctor	DL		270			Fork Union (Va.) Military
+ 19	Kyle Holcomb	QB	5-10			Charlotte, N.C./Mountain Island Charter HS		Corey Mobley	DE	6-3		Jr.		e, N.C./Fayetteville State
20	Kendric Blake		6-2			Jacksonville, N.C./Jacksonville HS	92	Demond Stewart	DL	6-2	295	Jr.	LaP	lace, La./Iowa Central CC
21	Rico Arnold	WR	6-0	184	So.	Athens, Ga./Clarke Central HS	93	Emmanuel White	DE	6-7	235	r-So.	Huntersville, N.(C./Georgia Prep Academy
+ 23	Jamel Brown	WR	5-11	192	Fr.	Desert Pines, Nevada/Desert Pines HS	94	Isaiah Belk	DL	6-2	260	r-Fr.		Charlotte, N.C./Butler HS
+ 23	Matt Martinez	DB	6-2	180	r-Fr.	Mooresville, N.C./Mooresville Senior HS	95	Andrew Favaro	К	5-11	230	r-So.	Knoxville	e, Tenn./Webb School HS
+ 24	Malachi Rennix	RB	5-7	160	Fr.	Concord, N.C./Northside Christian HS	96	Jaison Williams	DE	6-1	225	Sr.	Trı	issville, Ala./Austin Peay
+ 24	Solomon Rogers		6-0			Rolesville, N.C./Rolesville HS		Damon Weldon Jr.			238			'Fork Union (Va.) Military
25	Noah Henderson		6-1			Nashville, Tenn./Christ Presbyterian Academy		Timmy Horne			311			adesboro, N.C./Anson HS
+ 26	Caleb Parker		6-0			Smyrna, Ga./Eugene Ashley (N.C.) HS	99	Taylor Chandler	DE	6-2	220	r-Fr.	New Lond	on, N.C./North Stanly HS
+ 26	Bryce Kimbrough		5-11			Detroit, Mich./Winston-Salem State								
27	Bryson Whitehead		5-11			Cornelius, N.C./Hough HS		plicate number						
28	Ben DeLuca		6-1		Sr. r-So.	Orlando, Fla./Bishop Moore HS Hickory, N.C./Shelby HS	r - red	Ishirt						
	Calvin Camp Ishod Finger				r-50.	Charlotte, N.C./Metrolina Christian HS								
	Tyler Murray		6-2			Jacksonville, Fla./Troy								
	Trey Bly		5-8			Charlotte, N.C./Myers Park HS								
	Josh Curry				r-Fr.	Charlotte, N.C./Jacksonville								
	Benny LeMay		5-9			Matthews, N.C./Butler HS	CHA	ARLOTTE PRO	DNUNCI	ATI(DNS			
	Jaylon Sharpe		6-3			Charlotte, N.C./Rocky River HS								
	Jeff Gemmell		6-3			Wake Forest, N.C./Heritage HS	PLAY					_	Malik Harkness	Mah-LEEK HARK-Ness
35	Lacy Williams	DB	5-11	178	Fr.	Jacksonville, N.C./Northside HS	Peter Jalen	Agabe			ah-BE	_	Tyriq Harris Nafees Lyon	Tie-REEK Harris Nuh-FEECE Lion
36	Robert Cheatem	DB	6-0	186	r-Jr.	DeLand, Fla./Bishop Moore Catholic HS	Tim B				JAY-li BAIT-i	_	/	uh-VON-tay MY-zen-high-mer
37	Max Blitstein	К	6-0	185	Fr.	Mooresville, N.C./Lake Norman Charter HS		Bemah			E-Ma	_	Marquill Osborne	MAR-Qwell
+ 38	Kendric Ivey	DB	5-11	178	So.	Stallings, N.C./St. Andrews (N.C.) HS	Ryan	Braithwaite	BF	RAYT	H-Wa	it	Dejan Rasuo	Day-YAN Rah-Sue-Oh
	Jaylan Williams		6-4			Ackworth, Ga./Allatoona HS		Carriere			Carrie	_	Rhett Read	Rhett REED
	Kyle Corbett		6-0		,	Pinehurst, N.C./Pinecrest HS		eous Elder			Lee-U	_	Moss Saccomanno	SOCK-oh-mon-oh
	George Maya				r-So.	Apex, N.C./Middle Creek HS		ew Favaro Finger	F		uh-ro E-sho		Henry Segura Evan Shirreffs	Seh-GOO-Ruh Sheriffs
	Markees Watts		6-2			Gaston, S.C./Dutch Fork HS		ne Fugate	Jay-CEE-O			_	John Thierfelder	Teer-FELL-der
41	Christian Kaplan			180		Clemmons, N.C./West Forsyth HS		uavis Gibbs	Mar-QUA			_	Markees Watts	Mar-KEESE
+ 42	Tiaseer Rambert			210		Jacksonville, N.C./Jacksonville HS	Jeff G	emmell			M-mu		COACHES	
+ 42	Henry Segura				r-So.	Tallahassee, Fla./Leon HS	Zach	Gemmell		GEH	M-mu	11	Cody Woodiel	Wood-ull
	Ryan Braithwaite				r-So.	Ashburn, Va./Colorado State	СПЛ	RLOTTE QUIC		S				
+ 44	Jaxon Hughes Zack Nicholson	DL P		243	Fr. r-Fr.	Greensboro, N.C./Northern Guilford HS Statesville, N.C./Gardner-Webb	GU14		RTACI	3				
	Javonte Misenheimer				r-⊢r. r-So.	Concord, N.C./Jay M. Robinson HS	Locat	ion	Cha	rlott	e, N.C		Chancellor	Dr. Phil Dubois
	Dillon Overholt		6-2			Tryon N C /Polk County HS	Found			-	1946		Director of Athletics	Mike Hill

Tryon, N.C./Polk County HS

Graham, N.C./Graham HS

Rocky Mount, N.C./Rocky Mount Senior HS

North Miami Beach, Fla./Georgia Military College

Gastonia, N.C./St. Joseph Academy HS

46 Dillon Overholt

48 Michael Kelly50 John Thierfelder

51 Peter Agabe

Jack Wellenhofer

47

DB 6-2 188 r-Fr.

LS 6-2 193 r-Jr.

DL 6-3 225 Fr.

LB/LS 6-2 225 r-So.

LB 6-2 215 Fr.

Founded 1946 Enrollment 29,710 Nickname 49ers Colors Green and White Conference Conference USA

Chancellor	Dr. Phil Dubois
Director of Athletics	5 Mike Hill
Stadium/Capacity	Jerry Richardson Stadium/15,314
Surface	Turf
Bowl Appearance	1st
Last Bowl	First Bowl Appearance



2019 Charlotte Football Charlotte Game Results (as of Nov 30, 2019) All games



Date	Opponent		Score	Overall	Conference	Time	Attend
Aug 29, 2019	GARDNER-WEBB	W	49-28	1-0	0-0	3:12	16119
Sep 07, 2019	at Appalachian State	L	41-56	1-1	0-0	3:50	29182
Sep 14, 2019	MASSACHUSETTS	W	52-17	2-1	0-0	3:00	12812
Sep 21, 2019	at #1 Clemson	L	10-52	2-2	0-0	3:03	81500
* Sep 28, 2019	FLORIDA ATLANTIC	L	27-45	2-3	0-1	3:27	12334
* Oct 12, 2019	at FIU	L	23-48	2-4	0-2	3:05	16834
* Oct 19, 2019	at WKU	L	14-30	2-5	0-3	2:58	15816
* Oct 26, 2019	NORTH TEXAS	W	39-38	3-5	1-3	3:30	8245
* Nov 02, 2019	MIDDLE TENNESSEE	W	34-20	4-5	2-3	2:55	13879
* Nov 09, 2019	at UTEP	W	28-21	5-5	3-3	3:15	15683
* Nov 23, 2019	MARSHALL	W	24-13	6-5	4-3	3:18	10526
* Nov 30, 2019	at Old Dominion	W	38-22	7-5	5-3	3:21	16369

* - Conference USA game



2019 Charlotte Football Charlotte Overall Team Statistics (as of Nov 30, 2019) All games



Team Statistics							CLT	OPP
SCORING							379	390
Points Per Game							31.6	32.5
Points Off Turnovers							34	59
FIRST DOWNS							256	233
Rushing							126	112
Passing							109	104
Penalty							21	17
RUSHING YARDAGE							2559	2290
Yards gained rushing							2799	2594
Yards lost rushing							240	304
Rushing Attempts							496	464
Average Per Rush							5.2	4.9
Average Per Game							213.2	190.8
TDs Rushing							26	24
PASSING YARDAGE							2551	2380
Comp-Att-Int							180-297-13	187-297-8
Average Per Pass							8.6	8.0
Average Per Catch							14.2	12.7
Average Per Game							212.6	198.3
TDs Passing							23	22
TOTAL OFFENSE							5110	4670
Total Plays							793	761
Average Per Play							6.4	6.1
Average Per Game							425.8	389.2
KICK RETURNS: #-Yards							22-380	23-589
PUNT RETURNS: #-Yards							16-96	18-234
INT RETURNS: #-Yards							8-67	13-147
KICK RETURN AVERAGE							17.3	25.6
PUNT RETURN AVERAGE							6.0	13.0
								11.3
INT RETURN AVERAGE							8.4	
FUMBLES-LOST PENALTIES-Yards							10-4	12-6 73-714
							65-574	-
Average Per Game							47.8	59.5
PUNTS-Yards							50-1936	52-2152
Average Per Punt							38.7	41.4
Net punt average							32.4	38.4
KICKOFFS-Yards							69-3788	72-4075
Average Per Kick							54.9	56.6
Net kick average							35.9	41.2
TIME OF POSSESSION/Gan	ne						32:25	27:35
3RD-DOWN Conversions							59/143	61/149
3rd-Down Pct							41%	41%
4TH-DOWN Conversions							11/19	13/17
4th-Down Pct							58%	76%
SACKS BY-Yards							36-212	16-105
MISC YARDS							0	3
TOUCHDOWNS SCORED							51	52
FIELD GOALS-ATTEMPTS							9-11	9-15
ON-SIDE KICKS							0-1	0-1
RED-ZONE SCORES							(37-41) 90%	(37-47) 79%
RED-ZONE TOUCHDOWNS							(32-41) 78%	(31-47) 66%
PAT-ATTEMPTS							(42-45) 93%	(47-49) 96%
ATTENDANCE							73915	175384
							6/12319	6/29231
Games/Avg Per Game								
Games/Avg Per Game Neutral Site Games								0/0
Neutral Site Games	1st	2nd	3rd	4th	от	Total		0/0
	<u>1st</u> 86	<u>2nd</u> 110	<u>3rd</u>	4th 72	<u>от</u> 0	<u>Total</u> 379		0/0



2019 Charlotte Football Charlotte Overall Individual Statistics (as of Nov 30, 2019) All games



Rushing	gp	att	gain	loss	net	avg	td	lg	avg	/g
LEMAY, Benny	10	180	1068	31	1037	5.8	9	65	103	5.7
REYNOLDS, Chris	12	139	902	121	781	5.6	6	36	65	.1
MCALLISTER, A.	10	80	389	12	377	4.7	5	69	37	.7
FINGER, Ishod	11	60	314	15	299	5.0	5	68	27	.2
SHIRREFFS, Evan	2	3	34	1	33	11.0	0	26	16	5.5
SMALLS JR., T.	3	7	32	0	32	4.6	0	8	10	.7
KEAN, Brett	8	14	43	31	12	0.9	0	12	1	.5
ELDER, M.	9	2	11	0	11	5.5	0	10	1	.2
TUCKER, Victor	12	2	6	0	6	3.0	1	5	0	.5
DOLLAR, Cameron	12	1	0	5	-5	-5.0	0	0	-0	.4
TEAM	6	8	0	24	-24	-3.0	0	0	-4	.0
Total	12	496	2799	240	2559	5.2	26	69	213	.2
Opponents	12	464	2594	304	2290	4.9	24	87	190	.8
Passing	gp	effi	c com	np-att-ir			yds	td	lg	avg/g
REYNOLDS, Chris	12			-267-1			366	21	58	197.2
KEAN, Brett	8	107.1		3-25-3	52	.0	157	2	41	19.6
TEAM	6	0.0		0-2-0		.0	0	0	0	0.0
SHIRREFFS, Evan	2	0.0		0-2-0		.0	0	0	0	0.0
DOLLAR, Cameron	12			1-1-0	100		28	0	28	2.3
Total	12			-297-1			551	23		212.6
Opponents	12	149.3	3 187	7-297-8	63	.0 2	380	22	73	198.3
Receiving	gp	no.	yds	avg	td	lg	avg			
TUCKER, Victor	12	49	848	17.3	6	58	70			
DOLLAR, Cameron	12	37	551	14.9	2	49	45			
RINGWOOD, Tyler	12	20	331	16.5	5	52	27			
ELDER, M.	9	19	248	13.1	1	39	27			
LEMAY, Benny	10	19	242	12.7	4	47	24			
HENDERSON, Noah	11	8	65	8.1	0	20		5.9		
MCALLISTER, A.	10	7	69	9.9	2	27		5.9 . –		
FINGER, Ishod	11	6	41	6.8	0	11		8.7		
HUNT, Jacob	12	6	33	5.5	2	19		2.8		
ROBERSON, C.	12	5	64	12.8	1	29		5.3		
REYNOLDS, Chris	12	1	28	28.0	0	28		2.3		
GOODE, Tre'	8	1	18	18.0	0	18		2.2		
JEFFERY, Justin	5	1	7	7.0	0	7		.4		
BENT, Cam	5	1	6	6.0	0	6		.2		
Total	12	180	2551	14.2	23		212			
Opponents	12	187	2380	12.7	22	73	198	o.ð		

Punt Returns	no.	yds	avg	td	lg
LYON, Nafees	15	61	4.1	0	23
TURNER, B.J.	1	19	19.0	0	0
ROGERS, Solomon	0	16	0.0	1	16
Total	16	96	6.0	1	23
Opponents	18	234	13.0	3	48
Interceptions	no.	yds	avq	td	lg
OSBORNE, M.	3	22	7.3	0	12
SEGURA, Henry	2	50	25.0	1	49
FUGATE, Jacione	1	0	0.0	0	0
LYON, Nafees	1	-5	-5.0	0	0
GEMMELL, Jeff	1	0	0.0	0	0
Total	8	67	8.4	1	49
Opponents	13	147	11.3	1	66
Kick Returns	no.	yds	avg	td	lg
ELDER, M.	9	166	18.4	0	40
TUCKER, Victor	5	53	10.6	0	16
MCALLISTER, A.	5	105	21.0	0	45
FINGER, Ishod	3	56	18.7	0	23
Total	22	380	17.3	0	45
Opponents	23	589	25.6	2	99
Fumble Returns	no.	yds	avg	td	lg
Total	0	0	0.0	0	0
Opponents	0	0	0.0	0	0



2019 Charlotte Football Charlotte Overall Individual Statistics (as of Nov 30, 2019) All games



			I	ΡΑΤ				
Scoring	td	fg	kick	rush	rcv pass	dxp	saf	pts
LEMAY, Benny	13	-	-	0-1		-	-	78
CRUZ, Jonathan	-	9-11	41-44	-		-	-	68
TUCKER, Victor	7	-	-	0-1	1 -	-	-	44
MCALLISTER, A.	7	-	-	-		-	-	42
REYNOLDS, Chris	6	-	-	-	- 2-3	-	-	36
RINGWOOD, Tyler	5	-	-	-		-	-	30
FINGER, Ishod	5	-	-	-		-	-	30
DOLLAR, Cameron	2	-	-	-		-	-	12
HUNT, Jacob	2	-	-	-		-	-	12
ROBERSON, C.	1	-	-	-	1 -	-	-	8
ROGERS, Solomon	1	-	-	-		-	-	6
SEGURA, Henry	1	-	-	-		-	-	6
ELDER, M.	1	-	-	-		-	-	6
VANSICKLE, J.	-	-	1-1	-		-	-	1
CORBETT, Kyle	-	-	-	-	- 0-1	-	-	0
Total	51	9-11	42-45	0-2	2 2-4	-	-	379
Opponents	52	9-15	47-49	-	2 2-3	-	-	390

Total Offense	g	plays	rush	pass	total	avg/g
REYNOLDS , Chris	12	406	781	2366	3147	262.2
LEMAY, Benny	10	180	1037	0	1037	103.7
MCALLISTER, A.	10	80	377	0	377	37.7
FINGER, Ishod	11	60	299	0	299	27.2
KEAN, Brett	8	39	12	157	169	21.1
SHIRREFFS, Evan	2	5	33	0	33	16.5
SMALLS JR., T.	3	7	32	0	32	10.7
DOLLAR, Cameron	12	2	-5	28	23	1.9
ELDER, M.	9	2	11	0	11	1.2
TUCKER, Victor	12	2	6	0	6	0.5
TEAM	6	10	-24	0	-24	-4.0
Total	12	793	2559	2551	5110	425.8
Opponents	12	761	2290	2380	4670	389.2

Field Goals	fg	pct. 01-19	20-29	30-39	40-49	50-99	la	blk
CRUZ, Jonathan	9-11	81.8 0-0	20-29	4-5	2-3	1-1	53	0
FG Sequence	Charlott	e		Орро	nents			
Gardner-Webb	-			-				
Appalachian State	-			31				
Massachusetts	(53)			(26)				
Clemson	(24)			(22)				
Florida Atlantic	-			(31),3	81			
FIU	(31)			-				
WKU	-			(45),4	1,(32),	(48),48		
North Texas	-			43,(5	1)			
Middle Tennessee	48,(38),	(49)		-				
UTEP	(45),(34	-)		-				
Marshall	39,(23)			(31),(31)			
Old Dominion	(36)			38				

Punting	no.	yds	avg	lg	tb	fc	i20	50+	blk
BOWLER, Connor	41	1700	41.5	59	3	10	8	7	2
CORBETT, Kyle	4	203	50.8	69	1	1	2	2	0
TEAM	3	0	0.0	0	0	0	0	0	1
KEAN, Brett	2	33	16.5	28	0	0	0	0	0
Total	50	1936	38.7	69	4	11	10	9	3
Opponents	52	2152	41.4	64	3	16	18	10	1
Kickoffs	no.	yds	avg	tb	ob	retr	n r	net y	/dln
Kickoffs CRUZ, Jonathan		yds 3240			ob 2	retr	<u>ı r</u>	net y	/dln
	59		54.9			retr	n r	net y	<u>/dln</u>
CRUZ, Jonathan	59 10	3240	54.9 54.8	24 5	2 1	ret			<mark>/dln</mark> 29
CRUZ, Jonathan VANSICKLE, J.	59 10 69	3240 548	54.9 54.8 54.9	24 5 29	2 1 3		5 35	5.9	

Numbers in (parentheses) indicate field goal was made.



2019 Charlotte Football Charlotte Overall Individual Statistics (as of Nov 30, 2019) All games



All Purpose	g	rush	rcv	pr	kr	ir	total	avg/g
LEMAY, Benny	10	1037	242	0	0	0	1279	127.9
TUCKER, Victor	12	6	848	0	53	0	907	75.6
REYNOLDS, Ch	12	781	28	0	0	0	809	67.4
MCALLISTER, A	10	377	69	0	105	0	551	55.1
DOLLAR, Came	12	-5	551	0	0	0	546	45.5
ELDER, M.	9	11	248	0	166	0	425	47.2
FINGER, Ishod	11	299	41	0	56	0	396	36.0
RINGWOOD, Ty	12	0	331	0	0	0	331	27.6
HENDERSON,	11	0	65	0	0	0	65	5.9
ROBERSON, C.	12	0	64	0	0	0	64	5.3
LYON, Nafees	12	0	0	61	0	-5	56	4.7
SEGURA, Henry	12	0	0	0	0	50	50	4.2
SHIRREFFS, Ev	2	33	0	0	0	0	33	16.5
HUNT, Jacob	12	0	33	0	0	0	33	2.8
SMALLS JR., T.	3	32	0	0	0	0	32	10.7
OSBORNE, M.	12	0	0	0	0	22	22	1.8
TURNER, B.J.	12	0	0	19	0	0	19	1.6
GOODE, Tre'	8	0	18	0	0	0	18	2.2
ROGERS, Solo	12	0	0	16	0	0	16	1.3
KEAN, Brett	8	12	0	0	0	0	12	1.5
JEFFERY, Justi	5	0	7	0	0	0	7	1.4
BENT, Cam	5	0	6	0	0	0	6	1.2
TEAM	6	-24	0	0	0	0	-24	-4.0
Total	12	2559	2551	96	380	67	5653	471.1
Opponents	12	2290	2380	234	589	147	5640	470.0



2019 Charlotte Football Charlotte Overall Defensive Statistics (as of Nov 30, 2019) All games



			Tackles		Sacks	Sacks Pass defense			Fumbles			blkd		
##	Defensive Leaders	gp	ua	а	tot	tfl/yds	no-yds	int-yds	brup	qbh	rcv-yds	ff	kick	saf
15	GIBBS,Marquavis	12	48	46	94	1.5-3	0.5-1		4	2				
34	GEMMELL, Jeff	11	33	47	80	6.5-12	1.0-5	1-0	2	1	2-0	1		
5	HIGHSMITH, Alex	12	40	28	68	21.5-108	14.0-83		3	8		1		
1F	FUGATE, Jacione	12	37	25	62	4.5-21	2.0-14	1-0	4					
22	SEGURA, Henry	12	38	23	61	7.0-21	1.0-13	2-50		2		1		
40	WATTS, Markees	12	28	23	51	12.5-55	9.5-48			6		3		
8	LYON, Nafees	12	39	11	50			15	4		1-0			
98	HORNE, Timmy	12	19	20	39	6.5-15	0.5-2			2	1-0		1	
6	OSBORNE, M.	12	23	14	37	1.5-1		3-22	8	1				
3P	PITMAN, Jonnie	11	19	11	30	4.5-15	1.0-6		3					
90	DOCTOR, Tommy	11	9	16	25	3.0-5	0.5-1			1				
17	MARTIN, Luke	12	9	16	25	1.0-4	0.5-3							
60	WALLACE, Bryan	11	10	11	21	3.0-5	0.0 0			2			•	
33	SHARPE, Jaylon	10	8	10	18	1.0-1				1			·	
4M	MCMILLAN,Lance	11	12	4	16				3		•		•	
2F	FAISON-WALDEN,B	12	6	9	15	1.5-6		•	1	1	·	1	·	
18	BEMAH, Prince	3	5	7	12	3.5-14	2.5-13	•		1			•	
92	STEWART, Demond	11	4	7	11	0.5-2	0.5-2			1	·	1	•	·
52 59	TURNER, B.J.	12	3	5	8	0.0 2	0.5 2	•	•	•	•		1	•
24	ROGERS, Solomon	12	5	3	8			•	•			•		,
24 99	CHANDLER, Taylor	9	5	2	7	0.5-4	0.5-4	•	•	•	•	•	•	•
23	MARTINEZ, Matt	12	3	3	6	0.5-4	0.5-4	•	•			•	·	i.
20	ANDERSON, DJ	6	4	1	5	1.0-11	1.0-11	•	1	•	•	•	•	•
20 58	RAY, Johnny	7	1	3	4	1.0-11	1.0-11		1				•	
28	DELUCA, Ben	2	2	1	3		•	•	1	•	1-0	•	•	•
43	BRAITHWAITE, R.	12	2	3	3						1-0		•	
43 7B	BUTLER, Anthony	2	2	1	3			•	•	•	•	•	•	•
	HAYNES, C.	12	2	1	3		•	•		•	·	•	•	
12	KELLY, Michael		2	3	3	0.5-3	0.5-3	•	•	•	•	•	•	•
48		4	1	2	3	0.5-3			•		·	•	•	
97	WELDON JR., D.		-				0.5-3	•	•	•	•	•	•	•
46	OVERHOLT, Dillon	10	1 2	1	2	1.0-4				•		•	•	
11	CRUZ, Jonathan	12			2			•	•	•		•	•	•
51	AGABE, Peter	12	1	1	2			•		•		•	•	•
4	DOLLAR, Cameron	12			2			•	•	•		•	•	
71	CLARK, Cameron	12		1	1			•		•		•	•	•
68	FISHER, Jaelin	11	1	•	1				•	•	•	•	•	
56	GRAHAM, Will	11	1		1				•		•	•	•	
53	ALLEN, Jalen	11	1		1				•	•	•	•	•	
77	HARKNESS, Malik	11	·	1	1									
85	CARRIERE, Ryan	12	1		1									
88	HUNT, Jacob	12	1	·	1									
30	FINGER, Ishod	11	1	•	1									
7	KEAN, Brett	8	•	1	1									
5M	,	10									1-0			
	Total	12	426	362	788	83-313	36-212	8-67	34	28	6-0	8	2	
	Opponents	12	435	354	789	61-216	16-105	13-147	24	40	4-0	7	3	