CONFERENCE CHAMPIONS: 1935, 1936, 1956, 1957, 1958, 1959, 1964, 1965, 1985, 1989, 1990, 1992, 2001, 2006





MIDDLE TENNESSEE (7-5; 6-2) VS WMU (7-5; 6-2)

Thurs., Dec. 24, 2015 • Robinson Stadium (15,000) • Nassau, Bahamas

2015 SCHEDULE/RESULTS

7-5, 6-2 C-USA (home: 5-1; away: 2-4)

SEPTEMBER

OLI ILI'I	DLIN	
5	JACKSON STATE	W, 70-14
12	at #2 Alabama (SECN)	L, 37-10
19	*CHARLOTTE	W, 73-14
26	at Illinois (ESPNews)	L, 27-25
OCTOBE	R	
3	VANDERBILT (CBS SN)	L, 17-13
10	*at WKU (FSN)	L, 58-28
17	*FIU (FSN)	W, 42-34
24	*at Louisiana Tech (ASN)	L, 45-16
NOVEME	BER	
7	*MARSHALL (FSN)	W, 27-24 (3OT)
14	*at FAU (ASN)	W, 24-17
21	*NORTH TEXAS (ASN)	W, 41-7
28	*at UTSA (FCS)	W, 42-7
DECEMB	ER	

24 vs Western Mich. (Bahamas Bowl) 11 AM Home games in all caps *C-USA game

THE COVERAGE

TELEVISION

ESPN

Play-by-Play: Steve Levy Color Analysts: Mark May & Mack Brown Sideline: Kaylee Hartung

RADIO

Blue Raider Sports Properties PxP: Chip Walters, 25th Season Analyst: Wes Counts

GoBlueRaiders.com Live audio stream of broadcast/Live Stats

ONLINE

Twitter // @MT FB Live updates with stats and notes

Facebook // fb.com/BlueRaiderAthletics In-game updates and photos

Instagram // @MTAthletics Photos and graphics

Snapchat // @MT_Athletics Behind the scenes coverage

YouTube // GoBlueRaidersTV Postgame highlights and interviews

GoBlueRaiders.com

Complete coverage of Middle Tennessee football

GAME 13

RAIDERS COMPETE IN 5TH BOWL UNDER STOCKSTILL

Middle Tennessee will face Western Michigan in the second annual Popeye's Bahamas Bowl on Dec. 24 for the Blue Raiders' fifth bowl game in the FBS era.

QUICK HITTERS

The Blue Raiders have been bowl eligible seven times in 10 years and the Bahamas Bowl will be the fifth bowl game in the FBS era.

Middle Tennessee has 20 players on its roster with a degree in hand for the Popeyes Bahamas Bowl.

This will be the first football game MT has ever played on the date of December 24.

In MT's seven wins it is averaging 529.7 yards of total offense and allowing just 324.1.

MT is averaging 44.3 points a game at home and 24.2 on the road

TE Terry Pettis ranks 6th nationally in yards per catch at 21.2. That total would also rank 6th best for a single-season at MT.

WR Richie James has 45 receptions in his last five games combined.

WR Richie James is averaging 8.3 receptions a game this season as a freshman to rank 3rd nationally and ranks 1st among freshmen.

Cody Clark's consecutive made PAT streak of 144 ranks as the third longest nationally.

MT's 73 points scored in the conference opener against Charlotte went down as the second most scored in school history and came on the heels of a 70-point outing in game one.

MT had 42 points in the first quarter in win over Charlotte which was a school record for points in a quarter.

When Brent Stockstill started against JSU, he became just the second head coach's son in C-USA history to start at guarterback. In 1997-98, Tyson Helton started at Houston when his dad. Kim Helton. was the head coach.

In their last 32 conference games, MT has a mark of 23-9.

Kevin Byard is 2nd among NCAA's active players in interceptions per game at 0.40. He also ranks T1st in total interceptions with 19.

Over the last 42 games, the Blue Raider defense has come up with 53 interceptions. The team had 15 picks in 2013 by eight different players, 13 in 2014

INJURY POLICY

The only announcement about injuries will be provided to the media the day before the game. The list will state if a player is out, probable, questionable, or doubtful



NNFSSFF

SERIES HISTORY

Overall: First Meeting At Middle Tennessee: 0-0 At Kalamazoo[,] 0-0 At Neutral Site: 0-0 Rick Stockstill vs WMU: 0-0 PJ Fleck vs MT: 0-0 Last MT Win: TBD Last WMU Win: TBD

SERIES RESULTS

YEAR	W/L	SCORE	SITE	
2015	TBD			

and 16 so far in 2015 .

• Kevin Byard has 377 career interception return yards to own the MT record and rank first on the NCAA active list. The NCAA all-time record is 501 by FSU's Terrell Buckley.

Consecutive Starts Leader: T.T. Barber at 40.

Under Rick Stockstill, the Blue Raiders have been involved in 18 games that were decided in the final minute of regulation or overtime. The team is 11-7 in those games and have won seven of the last eight.

Head Coach Rick Stockstill is third on the school's all-time wins list with 64 victories.

In 124 games under Rick Stockstill, the Blue Raiders are +23 in turnover margin.

Middle Tennessee has scored 30 or more points 51 times under Rick Stockstill. The most 30-point games in a season under Stockstill is nine (2009).



377







2015 POPEYES BAHAMAS BOWL

CONFERENCE CHAMPIONS: 1956, 1957, 1958, 1959, 1964, 1965, 1985, 1989, 1990, 1992, 2001, 2006



INTERVIEWS & POLICIES

Weekly Press Conference

On Mondays at 10:30 AM, in the Kennon Sports Hall of Fame building, selected players and Coach Stockstill meet with the media individually for a press conference. The conferences are weekly and will be held every Monday before a game. Media can park in the area located between the practice field and the weight room on campus. The Athletic Communications Office will transcribe quotes that will be put on GoBlueRaiders.com and also emailed to the Blue Raiders' primary and football lists. A video feed of Stockstill, along with the players, will be available on Youtube.com/GoBlueRaiders.tv

Practice Policies

On a Saturday game week, Middle Tennessee practices are open to the media on Monday, Tuesday, and Wednesday. Interviews with coaches and plavers will take place after practice just outside the practice facility. However, players will not be available for any interviews after Wednesday's practice. They will not be available again until postgame. Please adjust the calendar for mid-week games.

Coach Stockstill Interviews

Coach Stockstill is available following each practice, but please let Mark Owens know if you intend to be at practice and would like an interview in advance. If you need to speak with Coach Stockstill by phone, please contact Mark Owens at owens@goblueraiders.com well in advance of the time you need him

Player Interviews

Middle Tennessee players and assistant coaches are available for in-person or phone interviews Monday, Tuesday, and Wednesday of a normal game week. Interviews will be conducted after practice. All phone requests MUST be made a day in advance. Please contact Mark Owens for these requests.

Ę	$\overline{\mathbf{v}}$	7	
4			
			7

MIDDLE TENNESSEE ATHLETIC COMMUNICATIONS / MEDIA POLICIES

PRESS CREDENTIALS

Media credentials for all Middle Tennessee home games can be obtained by emailing a written request to Mark Owens (owens@goblueraiders.com) in the Athletic Communications Office.

All requests are screened to ensure a working pressbox with priority given to daily newspapers, radio/TV sports directors and other media who cover the Blue Raiders and their opponents on a regular basis.

Guests are not permitted in any working media area. If you wish to bring a guest to any game, contact Mark Owens regarding the availability of tickets.

MEDIA WILL CALL

Credentials will be mailed for all requests received at least seven days in advance of the specified game. All other credentials should be picked up in the Athletic Communications office the day before the game, or at the Media Will Call window beginning at 9 AM on gameday. Media Will Call is located at Gate 1A of Floyd Stadium on the southwest corner.

BLUE RAIDER TOWER MEDIA ENTRANCE

To access the pressbox, media members should use the elevator on the west side of the stadium. The pressbox is located on the fourth floor.

SIDELINE REGULATIONS

In order to gain access to field level, media members and photographers must have a visible credential.

Tripods are allowed on the field but must be at least five yards away from the sideline or end line.

No photographers or media personnel are permitted within the team areas (midfield between the 25-yard lines) at any time. Please work from either side of the team area and move quickly behind the benches when changing ends of the field

MEDIA SERVICES

Pregame notes, rosters and programs are provided to working media in the pressbox prior to kickoff. Quickie stats will be distributed in the press box after each quarter and at the conclusion of the game.

Final game packets will be available in the pressbox following interviews.

COLLEGEPRESSBOX.COM

CollegePressBox.com is the official media website for Conference USA football. Access and download weekly game notes, opponent notes, quotes, depth charts, complete final game books, media guides, head shots, and more for the conference and each of its 13-member schools.

The site also has a complete list of conference beat writers, radio broadcasters, and much more.

Login information will be distributed to accredited

media or you can apply for a password by sending an e-mail to password@collegepressbox.com

THIS WEEK: RAIDER FOOTBALL

21	22	23
MONDAY	TUESDAY	WEDN
Team Practice	Team Practice	Tear
• 9:00 AM	• 9:00 AM	• No
 Interviews after 	 Interviews after 	 Interview
practice	practice	prac

	ĹĴ	1
	WEDNESDAY	1
	Team Practice	
	 Noon 	,
r	 Interviews after 	

ctice

MIDDLE TENNESSEE ATHLETIC COMMUNICATIONS

Shipping Address	d Drive
Murfreesboro, TN	
Phone	8.2968
Web site GoBlueRaide	rs.com
Associate AD/Communications Mark	
Emailowens@goblueraide	rs.com
Office 615.89	
Cell615.63	
Twitter@MarkC	
Assistant Tony S	Stinnett
EmailStinnett@goblueraide	rs.com
Office615.89	
Cell615.63	1.9521
Twitter@tst	
Assistant Alex N	Nitchell
EmailMitchell@goblueraide	rs.com
Office 615.90	4.8115
Cell770.30	9.1760
Social Media Coordinator Brent Be	erends
Email Beerends@goblueraide	rs.com
Office	4.8653
Cell641.78	
Media Specialist/VideoNathan V	Vallach
Email Wallach@goblueraide	rs.com
Office	4.8863
Cell615.40	3.6424
InternTon	y Abati
Emailabati@goblueraide	rs.com
Office 615.90	4.8209
Cell615.69	
InternEric B	leovich
EmailBeovich@goblueraide	rs.com
Office 615.90	
Cell	3.8134
Pressbox Phone	8.2312
Twitter@MTA	
FacebookBlueRaiderA	
InstagramMTA	thletics

Coach Stockstill will be available for comments and questions in the Green Room located in the southeast corner of Murphy Center approximately 15 minutes following conclusion of the game.

The Athletic Communications office will transcribe a portion of the postgame comments from Stockstill, the visiting head coach, and selected Blue Raider players.

Prior to Coach Stockstill's session, requested Middle Tennessee players will be made available in the Green Room. Requests for specific players should be submitted to the MT Athletic Communications staff in the pressbox before or during the fourth quarter.

The Middle Tennessee locker room is closed to the media at all times. The visiting coach will be made available outside his locker room in the southeast corner of the stadium

PHOTOGRAPHER ROOM

A photographer work area is setup prior to each game in the southeast corner of Murphy Center. Tables and internet access will be setup just outside the Green Room for use by all photographers.

	24	25	26	27
DNESDAY am Practice loon nterviews after	THURSDAY Kickoff vs WMU • 11 AM CST			SUNDAY Season Complete

CONFERENCE CHAMPIONS: 1935, 1936, 1956, 1957, 1958, 1959, 1964, 1965, 1985, 1989, 1990, 1992, 2001, 2006

BOWL HISTORY

▶ The Popeye's Bahamas Bowl marks the ninth bowl Middle Tennessee has participated in during its football history but the fifth in the FBS era. The Blue Raiders faced Central Michigan in the 2006 Motor City Bowl (lost 31-14), then defeated Southern Miss (42-32) in the 2009 New Orleans Bowl to cap a 10-3 season. MT went on to the 2011 GoDaddy.com Bowl where they fell to Miami, OH (35-21) before falling to Navy in the 2013 Bell Helicopter Armed Forces Bowl (24-6). Prior to the FBS era, the Blue Raiders competed in the 1956 Refrigerator Bowl, the 1960 and 1961 Tangerine Bowl, and the 1964 Grantland Rice Bowl.

PERMANENT CAPTAINS

▶ The highest honor in the Blue Raider football program is to be voted a Permanent Team Captain at the conclusion of the regular season. This year's captains, as announced on Dec. 4, is linebacker T.T. Barber, safety Kevin Byard, offensive tackle Darius Johnson, and defensive tackle Pat McNeil.

JAMES AN ALL-AMERICAN

▶ Receiver Richie James earned First Team USA Today Freshman All-America honors after posting a school record 100 receptions for 1,220 yards in 2015. James becomes the fourth freshman all-american in school history and the third under Rick Stockstill.

POST-SEASON AWARDS

▶ MT had 13 players honored by Conference USA for post-season awards. The Raiders had four first team All-C-USA winners (T.T. Barber, Kevin Byard, Jaylen Hunter and Richie James), two second team members (Ed Batties & Jeremy Cutrer), five on the honorable mention team (William Eads, Cavellis Luckett, Pat McNeil, Maurquice Shakir, Brent Stockstill) and four on the All-Freshman squad (Chandler Brewer, Darius Harris, Richie James, Brent Stockstill). Quarterback Brent Stockstill was also voted the league's Freshman of the Year.

STRONG SENIORS

▶ The 2015 Senior Class enters the bowl game with 29 victories the past four years, which goes down as the most ever by a class in MT's FBS era (since 1999). It's also the most since the 1995 class won 30 games. The class has also been bowl eligible all four years.

GOOD IN NOVEMBER

▶ Under Rick Stockstill, the Blue Raiders have enjoyed success down the final stretch of the season in November. Over its last 30 games in the month of November, the Blue Raiders are 21-9 and have won 12 of its last 15. Overall under Stockstill MT carries a 24-13 mark in November.

TOTAL OFFENSE RECORD FALLS

▶ Middle Tennessee enters the bowl game with a new school record 5,504 yards of total offense. It goes down as just the sixth time in school history, Middle Tennessee has surpassed the 5,000-yard mark in total offense for a season (four of those under Stockstill) and the third year in a row.

DEFENSE STEPPING UP

▶ The Blue Raider defense has been key in the team's success this season and is having its best year under Tyrone Nix. The unit enters the bowl game allowing 388.3 yards a game which is its best since giving up 386.9 in 2010. They are also giving up 25.1 points per game which goes down as the team's best mark since 2009 (23.7).

STOCKSTILL SETS C-USA FRESHMAN PASSING MARK

With 322 passing yards against North Texas, quarterback Brent Stockstill set a new Conference USA freshman record. Stockstill, who now has 3,678 yards on the season, broke the previous mark of 3,128 yards set by former Southern Miss and current Cleveland Browns QB Austin Davis in 2008.

JAMES ADDS TO RECEPTIONS MARK

▶ Wide receiver Richie James set a new single-season receptions record when he hauled in nine passes at FAU to give him 82 on the season. James broke the previous mark of 76 set by Kerry Wright in 2004 and enters the bowl game with 100 total catches. His 100 grabs ranks 8th all-time for a single-season in C-USA history and he needs 14 more to tie the all-time mark.

<u>1,000-YARD MAN</u>

▶ With 198 receiving yards (3rd most in school history) at FAU, WR Richie James became just the second player in MT history to record 1,000 receiving yards in a season. James now has 1,220 yards this year after posting 85 against UTSA and is now chasing the single-season mark of 1,280 established by Kerry Wright in 2003. James currently ranks third nationally in receptions and 11th in receiving yards.

TOP DUO IN SCHOOL HISTORY

▶ The receiving tandem of Ed Batties and Richie James officially became the top duo for a single-season in school history following the win over Marshall. James and Batties have now combined for 177 receptions this season to break the previous mark of 134 set by Kerry Wright (74) and Chris Henry (60) in 2004. James now has 100 receptions on the season while Batties has added 77.

LAST MINUTE PLAYS IN THE RICK STOCKSTILL ERA

Games decided by one play in the final minute of regulation			
Opponent	Result	Play	Time of Play
Marshall, 2015	W, 27-24 (3OT)	Marshall missed 32-yard FG	0:05
Illinois, 2015	L, 27-25	Missed 43-yard FG	0:04
FAU, 2014	W, 35-34	12-yard pass to Marcus Henry from Austin Grammer	0:19
USM, 2014	W, 37-31	MT recovers onside kick	0:27
WKU, 2014	W, 50-47 (3OT)	WKU hits 24-yard field goal	0:20
UAB, 2013	W, 24-21	18 FG by Cody Clark	0:03
Marshall, 2013	W, 51-49	9-yard pass to Tavarres Jefferson from Logan Kilgore	0:00
FIU, 2012	W, 34-30	Reggie Whatley 7 TD run	0:36
WKU, 2011	L, 36-33 (2OT)	Shubert Bastien Blocked 46 FG to end regulation	0:00
Memphis, 2011	W, 38-31	33-yard pass to Anthony Amos from Logan Kilgore	0:11
Purdue, 2011	L, 27-24	47 FG by Alan Gendreau blocked	0:00
Maryland, 2009	W, 32-31	19 FG by Alan Gendreau	0:00
Kentucky, 2008	L, 20-14	Hail Mary to Eldred King came up 1-yard short	0:00
FAU, 2008	W, 14-13	Hail Mary to Malcolm Beyah (32-yd TD Catch)	0:00
ULM, 2007	W, 43-40	Bradley Robinson 89-yd kickoff return for TD	0:45
Virginia, 2007	L, 23-21	UVA hit 34-yard field goal	0:08
WKU, 2007	L, 20-17	Matt King misses 34-yard field goal	0:00
Troy, 2006	L, 21-20	Troy 3-yard TD pass	0:14



QUICK FACTS

General

LocationMurfreesboro, TN 37132
Founded1911
Enrollment
NicknameBlue Raiders
ColorsRoyal Blue and White
Conference Conference USA
President Dr. Sidney A. McPhee
Alma Mater Prairie View, 1976
Director of AthleticsChris Massaro
Alma Mater Northern Colorado, 1983
Stadium Floyd/Horace Jones Field
SurfaceSynthetic
Capacity
Basic Offense Multiple
Basic Defense4-3

History

· ····································
First Year of Football 1911
Number of Seasons 101st
All-Time Record 557-411-28
Record at Floyd Stadium 284-117-13
FBS Bowl Appearances4 (1-3)
First Year in C-USA 2013

2014 Recap

2014 Record
2014 Bowl None
2014 C-USA Record5-3
2014 C-USA Record5-3 2014 C-USA Finish2nd in East

Coaching Staff

Coaching Staff
Head CoachRick Stockstill
Alma Mater Florida State, 1982
Record at MT 64-60 (10th season)
Record OverallSame
SafetiesDavid Bibee
Special Teams Coord./RBMike Polly
Defensive Coordinator/LB Tyrone Nix
Recruiting Coordinator/CBSteve Ellis
Defensive Line Tommy West
Offensive Coord./QB Buster Faulkner
Tackles/TE Rick Mallory
Offensive Line Geep Wade
Wide ReceiversKodi Burns
Graduate AssistantKenneth Gilstrap
Graduate Assistant Omar McLendon
Graduate Assistant Tyler Boles
Graduate AssistantCory Cronin
InternParks Frazier
Strength and ConditioningJason Spray
Sports Medicine Keith Bunch
Director of Player DevelBrent Brock
Director of OperationsChris Matusek
Dir. of Player Personnel Brandon Lawson
Equipment Manager Kortne Gosha
Video CoordinatorErik Bartlett
Team Security John Albertson, Matt Perry,
Sanders Watson
Secretary Jan Worley
Ticket Office 1-888-YES-MTSU

5-1

2-4

0-0 6-2

1-3

0-1

0-1 2-2

1-3 4-0

0-0

0-0

0-1

1-2

1-0

2-1 0-1 0-1

5-4 2-1

2-2

2-3 5-2

4-1

3-4

6-1

1-0

0-4

7-1

0-0

0-4

1-0

5-0

2-2

0-3

1-3

1-1

5-1

6-0

1-5

6-3

1-2

7-0

0-5 5-1

2-4

6-1

1-4

3-1

4-3



WHO'S UP? WHO'S DOWN? Press Box

David Bibee. Safeties Tommy West, Defensive Line Rick Mallory, Tackles/Tight Ends

Sidelines

Rick Stockstill, Head Coach Buster Faulkner, Offensive Coord. Tyrone Nix, Defensive Coordinator Steve Ellis, Cornerbacks Geep Wade, Offensive Line Kodi Burns, Wide Receivers Mike Polly, Running Backs

RAIDERS RECORD WHEN ... 2015

Trailing After 3 Qts. In Overtime Scoring 30+ Pts Scoring 20-29 Pts Scoring 0-19 Pts	In Overtime Scoring 30+ Pts
	Allowing 30+ Pts Allowing 20-29 Pts Allowing 0-19 Pts Outrushing Opp. Getting Outrushed Pass for More Yds

2015 TURNOVER BREAKDOWN Opp. Pts. Opp. TOs Opponent MT Pts. MT TOs Margin Jackson State 14 7 Alabama 4 -2 2 7 0 3 2 Charlotte 31 +5 +1 -1 -3 -2 +1 +1 3 Illinois 1222332222 Vanderbilt Ō 0 14 7 0 0 0 10 21 WKU 10 FIU 11 14 7 10 0 0 1 LA Tech Ó Marshall 1 FAU North Texas 3 3 UTSA Western Michigan 27 76 24 97 -3

BATTIES ADDS TO TD RECORD

Total

With a touchdown grab in overtime against Marshall, senior Ed Batties broke the single-season record of 11 set by Kerry Wright in 2004. Batties now has 13 on the season to rank sixth nationally and needs one more to tie for fifth on the all-time C-USA list. For his career, Batties now has 16 touchdown catches to rank tied for sixth all-time at MT.

STOCKSTILL SHATTERS SINGLE-SEASON RECORDS

QB Brent Stockstill is having a record breaking freshman season. Here is a look at where he stands in numerous single-season categories:

	Stat Passing Yards Passing Attempts Passing Completions Passing Touchdowns Passing Yds/Game Most 300-Yd Games Completions/Game	Number 3,678 451 301 27 306.5 7 25.1	Rank 1st 1st 1st 1st 1st 1st
--	---	---	--

STOCKSTILL TIES CAREER RECORD

QB Brent Stockstill, who already owns nearly ever freshman passing record, tied the career mark for 300-yard passing games with his 322-yard effort against North Texas. Stockstill is tied with Wes Counts who had seven from 1998 to 2001. Stockstill had his school record streak of four straight 300-yard passing games come to an end at UTSA.

LETHAL FRESHMAN COMBINATION

Freshmen Brent Stockstill and Richie James have turned into a lethal combination for the Blue Raider offense this season. The duo is the first 3,000 yard passing and 1,000yard receiving combo in school history and the pair still has a bowl game to play.

BYARD SETS CAREER RECORD

Senior Kevin Byard broke a 33-year old Middle Tennessee record when he hauled in his 18th career interception against North Texas on Senior Day. Byard broke the school record set by James Griffin (1979-82). Byard now has 19 career picks and is tied for first nationally among active players.

MIDDLE TENNESSEE'S BLOCKED KICKS IN FBS ERA

Totals: 55 in 203 games (25 FGs, 19 punts, 11 PATs) Totals under Stockstill: 35 in 124 games (18 FGs, 13 punts, 4 PATs)

2006 (0 punt, 0 PAT, 1 FG)

2000 (1 punt, 0 PAT, 0 FG) Louisiana Tech – Punt (Michael Woods) hW

2001 (1 punt, 1 PAT, 1 FG) ULM - PAT (Kareem Bland) aW

ASU - Punt (Chris Johnson) hW Connecticut - FG (Kareem Bland) hW

2002 (2 punt, 2 PAT, 1 FG)

Tennessee - FG (Jerry Vanderpool) aL ULM - Punt (Joey Montalbano) hW North Texas - Punt (Thomas Johnson) hL North Texas - PAT (Kareem Bland) hL North Texas - PAT (Kareem Bland) hL

2003 (0 punt, 3 PAT, 0 FG)

Clemson - PAT (Pierre Ingram) aL Missouri - PAT (Pierre Ingram) aL Troy - PAT (Thomas Johnson) hW

2004 (0 punt, 1 PAT, 3 FG)

Akron - FG (Jerry Vanderpool) aW FAU - FG (Sean Mosley) hL Louisiana - FG (Pierre Ingram) aL Troy - PAT (Roy Polite) aL

2005 (2 punt, 0 PAT, 2 FG)

North Texas - FG (Jeff Littlejohn) hL Vanderbilt - FG (Jeremiah Weaver) aW ASU - Punt (Sean Mosley) hW Troy – Punt (Sean Mosley) aW

Troy - FG (Justin Rainey) hL

2007 (2 punt, 0 PAT, 0 FG) FAU - Punt (Jeremy Kellem) aL North Texas - Punt (Michael Cannon) aW

2008 (1 punt, 1 PAT, 1 FG)

UK - FG (Alex Suber) aL ULM - Punt (Jeremy Kellem) hW ULM - PAT (Emmanuel Perez) hW

2009 (3 punt, 0 PAT, 5 FG)

Maryland - FG (Chris McCoy) aW North Texas - FG (Rod Issac) aW FAU - Punt (SaCoby Carter) aW FAU - FG (Marcus Udell) aW FAU - Punt (Jeremy Kellem) aW FIU - Punt (Jeremy Kellem) hW FIU - FG (Dwight Smith) hW ASU - FG (Brandon Perry) hW

2010 (0 punt, 2 PAT, 4 FG)

Louisiana - FG (Derrek Upshaw) aW Troy - FG (Jamari Lattimore) hL ASU - PAT (Dwight Smith) aL WKU - PAT (Jamari Lattimore) aW WKU - FG (Jarrett Crittenton) aW Miami, OH - FG (Derek Upshaw) nL

2011 (3 punt, 0 PAT, 2 FG)

Troy – Punt (Reginald Farmer) aL WKU - FG (Darin Davis) hL WKU - FG (Shubert Bastien) hL FAU – Punt (Terrence Coleman) aW ASU - Punt (Leighton Gasque) hL

2012 (0 punt, 0 PAT, 1 FG)

FIU - FG (Stephen Roberts) aW

2013 (2 punts, 0 PAT, 0 FG)

FAU – Punt (Kenneth Gilstrap) aW Marshall - Punt (Chris Brown) hW 2014 (2 punts, 1 PAT, 2 FG)

Savannah State - FG (Raynard Felton) hW Minnesota - Punt (Chase Pennycuff) aL WKU - FG (Shubert Bastien) hW USM – PAT (Kevin Byard) hW UTEP – Punt (Chris Perkins) aL

2015 (0 punts, 0 PAT, 2 FG)

Jackson State - FG (Jeremy Cutrer) hW Marshall - FG (Jeremy Cutrer) hW

CONFERENCE CHAMPIONS: 1935, 1936, 1956, 1957, 1958, 1959, 1964, 1965, 1985, 1989, 1990, 1992, 2001, 2006

TOP CROWDS AT FLOYD

1.	30,502	Georgia Tech	9/10/11	L	49-21
2.	28,105	Memphis	9/12/09	W	31-14
З.	28,010	Troy	10/5/10	L	42-13
4.	27,568	Tennessee State	9/5/98	W	28-27
5.	27,519	SE Missouri	9/28/02	L	24-14
6.	25,908	Minnesota	9/2/10	L	24-17
7.	25,766	Florida Atlantic	9/30/08	W	14-13
8.	25,411	Vanderbilt	10/3/15	L	17-13
9.	24,911	WKU	9/13/14	W	50-47
10.	23,992	Memphis	9/14/13	W	17-15
11.	23,882	Mississippi State	10/17/09	L	6-27

IMPACT NEWCOMER

Junior Jeremy Cutrer, a late transfer from Mississippi Gulf Coast CC and an original LSU signee, has made quite an impact for the Blue Raiders. In nine games, Cutrer leads the team with three interceptions, 13 pass breakups to go with two blocked field goals and a fumble recovery. He ranks 15th nationally in passes defended at 1.5 per game.

WATCH LISTS

Middle Tennessee had eight different players represented on seven Watch Lists in 2015. The recognized players are Ed Batties, Kevin Byard, Darius Johnson, T.T. Barber, Josh Chester, Shane Tucker, Richie James and Brent Stockstill. Following is a list:

- Rotary Lombardi: T.T. Barber and Darius Johnson
- Jim Thorpe: Kevin Byard
- Rimington: Josh Chester
- Doak Walker: Shane Tucker
- Senior Bowl: Kevin Byard .
- Biletnikoff: Ed Batties, Richie James
- Manning: Brent Stockstill

MR. SENIORITY

Middle Tennessee Head Coach Rick Stockstill is in his 10th season at the helm of the Blue Raiders. His 10 seasons make him the longest tenured head coach in Conference USA while ranking tied for 15th nationally

3A	while ranking lieu lor toli halid	Jially.
1.	Frank Beamer, VT	29th season
2.	Bill Snyder, KSU	24th season
З.	Bob Stoops, OU	17th season
	Kirk Ferentz, Iowa	17th season
5.	Gary Patterson TCU	15th season
	Mark Richt, UGA	15th season
	Gary Pinkel, Missouri	15th season
	George O'Leary, UCF	12th season
9.	Steve Spurrier, USC	11th season
	Les Miles, LSU	11th season
	Mike Gundy, OSU	11th season
	Kyle Whittingham, Utah	11th season
	Bronco Mendenhall, BYU	11th season
	Frank Solich, Ohio	11th season
15.	Rick Stockstill, MT	10th season
	Pat Fitzgerald, Northwestern	10th season

7 TIMES IN 10 YEARS

In 10 years under Rick Stockstill, Middle Tennessee has reached bowl eligibility seven times and six times in the last seven years. The Blue Raiders have been bowl eligible under Rick Stockstill in 2006, 2009, 2010, 2012, 2013, 2014 and 2015. The seven bowl eligible years during the 10-year span is more than any FBS team in Tennessee and equals the most of any program in C-USA.

IMPORTANCE OF WINNING THE TURNOVER BATTLE

Winning the turnover battle is critical in collecting victories in football. Under Rick Stockstill, MT has a mark of 43-13 when winning the turnover battle and is 35-5 during bowl eligible years (2006, 2009, 2010, 2012, 2013, 2014, 2015). Over the last 48 games (since 2012), MT is 18 -2 when winning the turnover battle.

90-YARD DRIVES

The Blue Raiders have put together 19 scoring drives of 90 or more yards under Rick Stockstill. MT had four in 2011, and three each in 2012 and 2009. The Raiders had two in 2014 with a long of 95 yards set in the season opener against Savannah. The longest drive under Stockstill was a 99 yarder in a 2007 win at Louisiana-Monroe.

DEFENSIVE SCORES UNDER STOCKSTILL

Under Rick Stockstill, the Blue Raider defense has scored 23 defensive touchdowns and 18 have come since 2009. Of the 23 scores, 15 have been interceptions and eight have come by way of fumble returns. In 2013, MT had six defensive scores but had just one in 2014.

LOOKING FOR 100

During its history, Middle Tennessee owns an impressive 159-54-1 (.745) record when a back gains 100 or more yards rushing. Under Rick Stockstill, a Blue Raider has reached the 100-yard mark 44 times and the team has a 37-7 mark in those games.

30 IS MAGIC

Under Rick Stockstill, the Blue Raiders are 48-3 when scoring 30 points or more. The three losses came at Louisville in 2007 when the Raiders fell, 58-42, at Troy in 2011, 38-35, and at home against WKU in 2011, 36-33 (2OT).

OVERTIME GAMES

Middle Tennessee has competed in eight overtime games as an FBS member (since 1999) and carries a mark of 5-3. Here is a list of the overtime games:

Overtime

2015: MT 27, Marshall 24 (11/7) (30T) **2014**: MT 50, WKU 47 (9/13) (30T) **2013**: MT 42, FAU 35 (9/21) (0T) 2011: WKU 36, MT 33 (10/6) (2 OT)

	2015 MISCELLANEOUS INFO										
Opponent		Captain	Captain	Coin Toss	Kickoff/ Receive	First Poss.	Game Length	Jersey	Pants	Helmet	Result
JSU UA	Parker Collis	Byard McNeil	Singletary Bryson	Won Lost	Kickoff Kickoff	Punt Fumble	3:07 3:30	Blue White	White Blue	Silver Blue	W, 70-14 L, 37-10
Charlotte	Stephens	Barber	Sanders	Lost	Receive	Punt	2:58	Black	Black	Black	W, 73-14
Illinois	Hunter	X. Walker	Roberson	Won	Kickoff	Punt	3:26	White	White	Blue	L, 27-25
Vandy	Batties	Antoine	Wafford	Lost	Receive	FG	3:13	Blue	White	Chrome	L, 17-13
WKU	D. Johnson	Watt	Clark	Won	Kickoff	Punt	3:28	White	Blue	White	L, 58-28
FIU	Shakir	Luckett	Sanders	Won	Kickoff	INT	3:13	Grey	Grey	Silver	W, 42-34
LT	Pettis	Huff	Eads	Won	Kickoff	Punt	3:22	White	White	Chrome	L, 45-16
Marshall	Hunter	McBride	Wafford	Lost	Receive	Punt	4:00	Blue	Grey	Blue	W, 27-24
FAU	D. Johnson	Barber	Cutrer	Lost	Kickoff	Fumble	2:59	White	White	White	W, 24-17
NT	Tucker	Felton	Eads	Lost	Receive	TD	2:56	Black	Blue	Blue	W, 41-7
UTSA WMU E	Genovese Barber, Byard	Rhodes d McNeil	Barber Johnson	Lost	Receive	Punt	2:49	Grey	Black	Black	W, 42-7



RECORD BY DECADE

Decade	Overall	Conference	Bowls
2010-	37-37	29-19	3
2000-09	58-60	38-25	2
1990-99	68-46	47-20	*4
1980-89	74-40	46-24	*3
1970-79	40-65-4	26-39-2	0
1960-69	59-42-1	43-25	2
1950-59	75-24-6	31-8-2	2
*I-AA Playo	ff Appeara	nces	

WARRIOR AWARDS

Game	Offense		Specialist
JSU	Stockstill	Luckett	Melton
UA	James	Rhodes	Bryson
CHA	Pettis	Barber	Sanders
ILL	Batties	Byard	Roberson
VU	Stockstill	Félton	Clark
WKU	Bryson	Wafford	Harris
FIU	Anderson	Huff	Batties
LT	Shakir	Cutrer	Sanders
MU	Hunter	Hale	Cutrer
FAU	Tucker	McNeil	Wells
NT	Stockstill	Minter	Barber
UTSA	Stephens	Howard	Batties

200-YARD RUSHING GAMES

vs FIU (11/7/09) 385 vs Austin Peay (9/11/10) 353 vs WKU (9/13/14) 323 vs FAU (11/22/14) 310 vs FAU (11/22/14) 310 vs WKU (9/13/13) 304 vs FAU (9/8/12) 302 vs FAU (9/8/12) 302 vs FAU (9/8/12) 302 vs FAU (9/21/13) 296 vs FAU (9/21/13) 287 vs Charlotte (9/19/15) 280 vs ODU (9/26/14) 280 vs FAU (11/4/06) 271 vs Coulsville (9/6/07) 265 vs GT (9/29/12) 264 vs Memphis (10/13/07) 260 vs ULB (11/2/13) 259 vs GT (9/29/12) 264 vs Wetter (11/29/14) 259 vs FIU (10/13/12) 256 vs SULB (11/2/13) 249 vs Southern Miss (11/23/13) 249 vs Southern Miss (11/2/10) 244 vs Southern Miss (11/2/10) 244 vs Southern Miss (11/2/08) 237 vs ASU (11/21/0)
■ vs Memphis (10/1/11) 200

CONFERENCE CHAMPIONS: 1956, 1957, 1958, 1959, 1964, 1965, 1985, 1989, 1990, 1992, 2001, 2006



TOP OFFENSIVE GAMES UNDER STOCKSTILL

raras	Opponent Po	oints
659	Charlotte (2015)	73
654	Austin Peay (2010)	56
646	WKU (2009)	62
629	UTEP (2013)	48
605	JSU (2015)	70
587	FIU (2009)	48
585	Marshall (2013)	51
583	Southern Miss (2014)	37
582	Troy (2011)	35
556	FIU (2013)	48
555	Louisville (2007)	42
554	Marshall (2015)	27
541	WKU (2014)	50
539	ODU (2014) FIU (2012)	41 34
523 519	SSU (2012)	61
510	Georgia Tech (2012)	49
506	Louisiana (2009)	34
499	ULM (2007)	43
494	UNT (2015)	41
490	Memphis (2007)	21
489	North Texas (2008)	52
488	North Texas (2012)	38
482	WKU (2011)	33
480	FAU (2012)	31
	= (==.=)	0.

2015 NCAA RANKINGS

		10
Category	Rank	Stat
Total Offense Rushing Offense Passing Offense Team Passing Effic. Scoring Offense Total Defense Rushing Defense Passing Effic. Defense Scoring Defense Turnover Margin 3rd Down Con. Pct 4th Down Con. Pct 4th Down Defense Red Zone Offense Red Zone Offense Red Zone Defense Net Punting Punt Returns Kickoff Returns First Downs Offense First Downs Defense First Downs Defense	30 95 17 26 34 57 35 4 792 56 4 792 40 21 752 187 40 21 62 739 157 5 127 108 27 29	458.7 148.3 310.4 150.50 34.3 388.3 141.3 247.0 121.38 25.1 -0.25 .426 .636 .381 .450 .846 .711 31.50 4.89 21.21 284 242 4.75 42.50 30:17
Individual	Rank	Stat
Stockstill, Comp. Pct Stockstill, Passing TC Stockstill, Passing TC Stockstill, Comp./G Stockstill, Comp./G Stockstill, Total Offen Byard, Interceptions Cutrer, Passes Def. Cutrer, Blocked Kick Batties, Receiving TC Batties, Receiving TC James, Receiving YC James, Receiving YC	Ds 15 ds 11 7 se 17 33 16 s 7 Ds 6 ds 33	.667 27 3,678 25.08 307.8 4 1.5 2 13 960 1,220

8.3

6.4

21.18

3

6

21

2003: UL-Lafayette 57, MT 51 (11/15) (4 OT) 2003: MT 28, Idaho 21 (10/18) (OT) **2003:** Missouri 41, MT 40 (9/20) (OT) **2000:** MT 41, UL-Lafayette 38 (11/18) (2 OT)

200-YARD RUSHING GAMES

Under Rick Stockstill, the Blue Raiders have rushed for 200 or more yards 44 times and 36 have come since 2009. A complete list can be found on far right column.

1-POINT GAMES

Head Coach Rick Stockstill seems to have a little magic going in tight games. Under his direction, the Blue Raiders are an impressive 6-1 in games decided by one point.

2006 MT 7, FIU 6
2006 Troy 21, MT 20
2008 MT 14, FAU 13
2009 MT 32, Maryland 31

2010 MT 27. WKU 26 2010 MT 28. FIU 27 2014 MT 35, FAU 34

OFFENSE UNDER FAULKNER

OC Buster Faulkner took over the play-calling duties fulltime in 2012 and in those four seasons the Blue Raiders have tallied 9,056 yards rushing or 184.8 yards a game. The 9,056 yards is the most at MT in a four-year period since 1991-1994 when the Raiders piled up 9,566 vards.

In 2015, the offense set school records in total offense, passing yards, touchdown passes, completions, and attempts. Also stand just six points from setting a new scoring record.

Team has three games of 600 or more yards under Faulkner.

Guided a 2015 unit that has scored 70 or more points twice in a single-season for first time in school history. The 73 points against Charlotte was second most by an MT team.

The 2015 team scored 42 points against Charlotte in the first quarter which went down as a school record for points in a quarter.

The Blue Raiders have also recorded 97 rushing touchdowns in Faulkner's four full seasons and that total is the largest in a four-year span since 2000-2003 when MT had 115 ground scores.

The Blue Raiders have amassed over 5,000 total yards of offense in three straight seasons for the first time in school history. MT has just six seasons all-time with more than 5,000 yards of total offense (1990, 2001, 2009, 2013, 2014, 2015).

Faulkner's unit has averaged over 400 yards of offense in three straight seasons for the first time in school history.

Faulkner's offense is scoring at a 29.9 per game clip (1,466 points) and have scored over 30 points a game in back-to-back seasons for first time since 2000-2001.

Raiders are 161-for-197 in the red zone for an 81.7 percent clip under Faulkner.

MT has been strong on third down under Faulkner. In his three-plus years, MT has completed 312 of 705 third down conversions for an impressive 44.2 percent.

MT has gained more than 500 yards of total offense in a game 11 times.

Faulkner has had nine different players rush for 100 or more yards in a game.

The Blue Raiders own 224 scoring drives and 88 have been under 2:00. In 2015, MT has six TD drives of under one minute.

The longest scoring drive by time has been 6:56 in a win over WKU in 2014.

▶ QB Brent Stockstill set freshman single-game records in passing yards (381 vs LA Tech), touchdown passes (5 vs Charlotte), completion percentage (85.1 vs Charlotte), and completions (36 vs LA Tech) in 2015.

▶ QB Brent Stockstill set the MT freshman single-season passing record after just six games in 2015 and set the overall school passing mark after only nine contests. He also set the all-time single-season C-USA freshman scoring mark.

In 2013, MT had five different players top the 100-yard rushing mark in the same season for the first time in the FBS era (since 1999). Jordan Parker, Reggie Whatley, Austin Grammer, Shane Tucker, and Jeremiah Bryson all recorded at least one 100-yard game in 2013.

The combination of 25 receptions by Ed Batties and Richie James against Illinois was a new school record.

In 2015, the receiving duo of Richie James and Ed Batties became the most potent single-season duo in school history with a combined 177 catches through 12 games.

WR Richie James set a new single-season receptions mark in 2015 and also became just the second player in school history to gain 1,000 receiving yards in a season. His 100 receptions is also a new C-USA freshman record.

OFFENSIVE NOTES

In 2015, the offense set school records in total offense, passing yards, touchdown passes, first downs, completions, and attempts. Also stand just six points from setting a new scoring record.

MT scored five touchdowns against Charlotte in a total of 97 seconds.

MT averaged 8.9 yards per play in win over Charlotte which ranked as the third best total in school history.

• Over the last 15 home games, MT is averaging 42.5 points a contest (637).

In three years of C-USA action, MT has rushed for 5,220 yards in 24 league games. That averages out to 217.5 yards a game.

In rushing, MT ranked ranked 30th nationally in 2014 and 31st in 2013.

COMEBACKS UNDER STOCKSTILL

Last win after trailing after 1st Quarter
11/7/15 vs MarshallWon, 27-24
Last win after trailing after 1st Half
11/22/14 vs FAU
Last win after trailing after 3rd Quarter
11/22/14 vs FAU
Biggest Comeback Win
17 PointsMemphis (2011); FIU (2012)trailed 17-0 in 2Q; trailed 20-3 in 2QW, 38-31; W, 34-30
Most Points in a Quarter: 42 vs Charlotte in 2015 (1Q)
Most Points in 1st Half: 49 vs Charlotte in 2015
Most Points in 2nd Half: 41 vs Tennessee Tech in 2006
Most Points in Game: 73 vs Charlotte, 2015; 70 vs JSU, 2015; 62 vs WKU, 2009; 61 vs Savannah State, 2014

James, Rec./Game

Batties, Rec./Game

Pettis, Yds/Reception

CONFERENCE CHAMPIONS: 1935, 1936, 1956, 1957, 1958, 1959, 1964, 1965, 1985, 1989, 1990, 1992, 2001, 2006

MT is ranked 34th nationally in scoring in 2015 at 34.3 points per game. In Stockstill's first year (2006), that figure would have ranked 15th nationally.

MT has registered over 5,000 yards of total offense in a season six times in its history and four of those have come under Rick Stockstill.

• QB Austin Grammer became the first quarterback in the Rick Stockstill era to throw for over 200 yards in each of his first seven games.

Middle Tennessee is averaging 458.7 yards per game of total offense in 2015 and that goes down as the third most in school history and the highest under Rick Stockstill. The all-time mark is 481.4 yards set by the 2001 team that finished 8-3.

The Blue Raiders have scored 54 touchdowns in 2015 which ranks as the second most in school history. The alltime record is 56 by the 2001 team.

DEFENSE UNDER NIX (SINCE 2012)

Middle Tennessee allowed 182.6 yards on the ground in 2014 which went down as its fewest since 2009 (136.8). Team ranks 35th nationally in 2015, allowing 141.3 per game

Middle Tennessee compiled 29 total interceptions in 2014 and 2015 which goes down as the fourth-best two-year total in the FBS era (since 1999).

The Blue Raider defense forced 33 turnovers in 2013 that led to 85 points, including 65 in league play. More importantly, the unit scored five touchdowns (4 INT, 1 FR) which is the most in the FBS era (since 1999).

Over the last 37 games, MT has averaged 2.0 sacks (74) and 5.2 TFLs (192) a contest.

There have been 23 total defensive scores in the Rick Stockstill era and 11 have come under Tyrone Nix.

DEFENSIVE NOTES

In the last three games, MT's defense has allowed 913 total yards (304.3) and 10.3 points a game while holding the opposition to a combined 10 of 37 on third down (27%). | set the new consecutive made PAT record. Clark has now

They have also allowed just 10 total second half points.

The Blue Raiders currently rank 7th nationally in defensive scores (4), rank 14th in interceptions (16) and 22nd in turnovers gained (24).

The unit ranks 5th nationally in red zone defense at .711.

Overall, the Blue Raiders have 53 interceptions over their last 42 games. Middle Tennessee ranked 36th nationally in total interceptions with 15 in 2013 and all 15 picks were by eight different players. MT was 38th in 2014 with 13 picks.

Safety Kevin Byard has led the Blue Raiders in interceptions each of the last three seasons. Byard is trying to become the first player in MT history to lead the team in picks four years in a row.

Linebacker T.T. Barber is trying to become the first Blue Raider to lead the team in tackles three straight years.

MT forced 28 turnovers in 2012, 33 in 2013 and 20 in 2014. The Raiders have 24 so far in 2015.

SPECIAL TEAMS NOTES

Since 2013, Middle Tennessee owns nine blocked kicks which ranks tied for 8th nationally during that span.

After blocking five kicks in 2014, the Blue Raiders picked up where they left off by rejecting a field goal against JSU. Newcomer Jeremy Cutrer was credited with the block while Jamarcus Howard picked it up and ran 63 yards for a TD. Cutrer also recorded a blocked FG against Marshall.

In 2014. Middle Tennessee's special teams units enioved a productive season. The unit returned two punts for touchdowns, blocked two field goals, and blocked two punts and an extra point, while ranking 11th nationally in punt returns and 33rd in kickoff returns.

PK Cody Clark has hit 32 career field goals which ranks seventh on MT's all-time list. He needs three more to tie for fifth place (35)

PK Cody Clark has 240 points which ranks fifth all-time at MT in points scored by kicking. He needs 22 more points to surpass Kelly Potter for fourth place.

With 10 PATs in the opener against JSU, junior Cody Clark

TEAM STATS UNDER RICK STOCKSTILL

(national ranking in parenthesis)									
Category 2014	2013	2012	2011	2010	2009	2008	2007	2006	
Rushing Offense	199.3 (31)	176.67 (46)	146.75 (69)	180.77 (31)	186.00 (27)	106.92 (102)	134.75 (81)	131.15 (59)	
Passing Offense	208.2 (85)	216.08 (77)	254.33 (37)	191.15 (83)	235.69 (42)	241.67 (39)	202.08 (82)	154.38 (106)	
Total Offense	407.5 (66)	392.75 (66)	401.08 (45)	371.92 (69)	421.69 (27)	348.58 (70)	336.83 (96)	285.54 (104)	
Scoring Offense	29.0 (68)	26.58 (75)	22.25 (96)	26.46 (62)	32.00 (23)	22.83 (84)	25.67 (73)	22.77 (T69)	
Rushing Defense 182.6 (80)	199.7 (96)	188.25 (84)	229.50 (114)	187.92 (94)	136.77 (50)	153.50 (79)	199.83 (102)	120.23 (43)	
Pass Defense 269.7 (111)	203.4 (19)	252.58 (90)	211.58 (44)	199.00 (30)	218.08 (59)	212.83 (66)	215.33 (40)	204.31 (63)	
Total Defense 452.3 (105)	403.1 (63)	440.83 (92)	441.08 (103)	386.92 (72)	354.85 (50)	366.33 (66)	415.17 (80)	324.54 (47)	
Scoring Defense	26.2 (60)	28.00 (62)	36.75 (110)	28.08 (69)	23.69 (49)	24.92 (62)	28.25 (65)	23.23 (63)	
Net Punting35.8 (94)	34.9 (102)	35.31 (94)	35.82 (78)	36.54 (55)	33.46 (101)	32.22 (104)	36.17 (44)	35.14 (56)	
Punt Returns12.9 (11)	6.8 (84)	3.00 (114)	10.74 (32)	6.44 (84)	6.46 (89)	6.23 (100)	7.21 (86)	8.35 (66)	
Kickoff Returns22.4 (33)	21.6 (61)	25.66 (8)	19.30 (107)	25.11 (14)	19.63 (99)	19.27 (104)	20.57 (80)	23.07 (18)	
Turnover Margin0.33 (92)	+.90 (12)	+.83 (19)	67 (100)	-1.46 (120)	+.92 (8)	+.25 (43)	+.92 (12)	+.46 (30)	
Fumbles Recovered7 (88)	18 (1)	16 (T5)	16 (T11)	8 (T76)	14 (T15)	12 (T29)	12 (T36)	13 (T29)	
Passes Intercepted13 (38)	15 (36)	12 (T56)	4 (T116)	11 (T66)	19 (T12)	11 (T67)	18 (T21)	14 (T41)	
Fumbles Lost11 (79)	13 (12)	10 (T57)	13 (T86)	14 (T103)	6 (T8)	9 (T37)	10 (T44)	10 (T44)	
Passes Had Intercepted13 (73)	15 (93)	8 (T28)	15 (T92)	24 (119)	15 (T84)	11 (T42)	9 (T14)	11 (T33)	
Turnovers Gained20 (65)	33 (5)	28 (T22)	20 (T77)	19 (T77)	33 (8)	23 (T58)	30 (T16)	27 (T29)	
Turnovers Lost24 (84)	21 (57)	18 (T28)	28 (T104)	38 (120)	21 (T45)	20 (T34)	19 (22)	21 (T37)	
Passing Efficiency 138.0 (46)	121.96 (85)	137.12 (53)	116.79 (96)	108.49 (106)	125.67 (72)	129.67 (47)	136.40 (27)	114.12 (84)	
Pass Efficiency Defense 139.9 (103)	125.94 (60)	147.50 (103)	143.65 (97)	123.49 (50)	112.29 (24)	127.32 (63)	122.63 (53)	125.92 (64)	
Fewest Penalties /Game6.5 (88)	4.15 (14)	5.67 (T32)	4.83 (T24)	6.15 (71)	6.23 (T65)	5.67 (T56)	6.50 (T68)	5.54 (T49)	
Fewest Yards Penalized57.5 (83)	42.69 (43)	45.75 (41)	42.58 (30)	55.85 (79)	57.31 (80)	50.58 (65)	55.92 (72)	42.46 (32)	
Sacks2.08 (66)	2.07 (59)	1.17 (109)	1.58 (T86)	2.62 (17)	2.92 (6)	2.08 (50)	2.42 (36)	2.77 (20)	
Tackles for Loss	5.15 (99)	4.50 (101)	6.08 (48)	7.38 (10)	8.62 (2)	7.17 (14)	6.50 (53)	8.08 (3)	
Sacks Allowed	1.20 (17)	.58 (2)	.67 (2)	1.77 (T52)	1.46 (37)	1.25 (20)	2.08 (62)	2.15 (69)	
3rd-Down Conv. Pct	46.35 (25)	42.86 (T42)	40.10 (69)	37.69 (76)	35.41 (92)	40.44 (T55)	33.70 (102)	40.00 (T47)	
4th-Down Conv. Pct	37.50 (103)	66.67 (T16)	33.33 (112)	58.33 (T36)	38.10 (T94)	43.48 (73)	62.50 (T19)	46.20 (T68)	
3rd-Down Defense	47.82 (119)	50.58 (117)	48.97 (109)	38.16 (47)	35.71 (31)	41.48 (77)	42.00 (80)	36.50 (48)	
Time of Possession	28:12 (103)	28:27 (93)	25:51 (118)	25:12 (120)	27:30 (110)	28:59 (90)	30:14 (51)	32:11 (9)	
First Downs	21.84 (97)	20.17 (T71)	21:67 (35)	18.62 (77)	19.38 (T63)	18.67 (66)	17.33	15.84	
Red Zone Offense83 (63)	.77 (99)	.82 (T51)	.68 (115)	.79 (T82)	.81 (T69)	.76 (T92)	.75	.92	



UNIFORM COMBOS

Blue Black Black Blue White Blue Blue Blue Chrome White White White White White White White White Blue White White Blue White Blue Silver White Blue Blue White Blue Silver White Black Silver White Black Black Black Black Black Black Blue Black Silver Black Silver Silver Black Silver Silver Blac
--

2015 HONORS

T.T. Barber: Lombardi Award Watch List, Preseason 1st Team All-C-USA, Named TSWA Player of the

Week on Sept. 29, Named First Team All-C-USA Ed Batties: Named to 2015 Biletnikoff

Award Watch List, Named Second Team All-C-USA

Chandler Brewer: Named to C-USA All-Freshman Team

Kevin Byard: Thorpe Award

Watch List, Senior Bowl Watch List, Preseason 1st Team All-C-USA, Invited to 2016 Senior Bowl, Named First Team

Josh Chester: Rimington Award Watch List

Jeremy Cutrer: Named C-USA Defen sive Player of the Week on Sept. 21, Named C-USA Special Teams Player of the Week on Nov. 9, Named Second Team All-C-USA

William Eads: Named HM All-C-USA Darius Harris: Named to C-USA All-Freshman Team

Jaylen Hunter: Named First Team All-

Richie James: Named First Team USA Today Freshman All-American, Named to 2015 Biletnikoff Award Watch List, Named First Team All-C-USA, Named to C-USA All-Freshman Team

Darius Johnson: Lombardi Award Watch List, Preseason 1st Team All-C-LISA

Cavellis Luckett: Named HM

Pat McNeil: Named HM All-C-USA Jordan Parker: Semifinalist for 2015 NFF Campbell Trophy

Maurquice Shakir: Named HM All-110

Brent Stockstill: Named Manning "Stars of the Week" on Sept. 21, Named to the Manning Award Watch List, Named TSWA Player of the Week on Nov. 10, Named C-USA Offensive Player of the Week on Nov. 23, Named HM All-C-USA, Named to C-USA All-Freshman Team, Voted the C-USA Freshman of the Year

Shane Tucker: Doak Walker Award Watch List

CONFERENCE CHAMPIONS: 1956, 1957, 1958, 1959, 1964, 1965, 1985, 1989, 1990, 1992, 2001, 2006

hit all 144 of his extra points to break the previous mark of 100 set by Garth Petrilli (1992-93).

▶ PK Cody Clark's game-winning 46-yard field goal in overtime against Marshall went down as his career long.

▶ Three current players came away with their first career blocked kicks in 2014. DL Raynard Felton rejected a FG in the season opener against Savannah; S Kevin Byard blocked an extra point in the win over Southern Miss and Chase Pennycuff tipped a punt at Minnesota.

• Under Rick Stockstill, the Blue Raiders have blocked 35 kicks in 124 games (18 FGs, 13 punts, 4 PATs).

▶ Two current Blue Raiders own punt returns for touchdowns. WR Ed Batties ran one back 61 yards last year in the win over Savannah, while Kevin Byard brought one back 76 yards in a win at ODU. It was Byard's first career return.

RAIDER ROUNDUP

The top scoring quarter in the Rick Stockstill era is the second quarter. Here is a combined total for each quarter: 1st - 825 points; 2nd - 993 points; 3rd - 679 points; 4th - 851 points, and 43 in overtime.

• Under Rick Stockstill, the Blue Raiders have scored on their opening possession 41 times in 124 games (28 TDs) while the opposition has scored 38 times on its first possession of the game.

• When both teams are held under 20 points, the Blue Raiders are 3-1 under Rick Stockstill.

As a FBS (I-A) member (203 games), the Blue Raiders have scored 50 or more points 17 times.

▶ The Blue Raiders are 73-13 in the FBS era when leading at the half and are 80-10 when leading a game entering the 4th quarter during that time.

When trailing at the half, the Blue Raiders are just 18-85 in the FBS (I-A) era.

▶ The Blue Raiders have scored in 227 of their last 233 games and broke a string of scoring in 55 straight when they were shutout at Tennessee in 2011. MT, which has a current streak of 36 games, has been shutout five other times during the FBS era. The Blue Raiders were shutout 10-0 on the road against UL-Monroe in 1999, 55-0 in 2000 at Florida, 59-0 at Oklahoma in 2006, a 44-0 setback at LSU in 2007, and 45-0 at Arkansas State in 2012. MT has scored in 106 straight home games (last shutout was 9/23/1995 vs Murray State).

Largest Margin of Victory in the I-A era: 59 points vs Charlotte 9/19/15 (73-14) ... Largest Margin of Defeat in the I-A era: 59 points vs Oklahoma 9/23/06 (59-0).

RAIDERS IN THE NFL

MT currently has six players on NFL rosters. Erik Walden (Colts), Benny Cunningham (Rams), Jamari Lattimore (Jets), Josh Walker (Packers), Jimmy Staten (Chiefs), and Sammy Seamster (Saints).

ACADEMICS A TOP PRIORITY FOR RAIDERS

▶ Academic success at MT has been a high priority for 10th year coach Rick Stockstill. Under his reign, the Blue Raiders have seen 152 of 158 (96%) student-athletes earn their degree entering the 2015 season. MT, who also owns an impressive APR score of 992 to rank 7th nationally for 2013-14, has been publicly recognized by the NCAA for APR success twice in the last five years. Also under Stockstill, the Blue Raiders have taken home six Academic All-District honors and produced an Academic All-

PLAYER NOTES

BRENT STOCKSTILL

C-USA Freshman of the Year.

▶ His 3,678 passing yards through 12 games is tops in the country among freshmen and is a new MT single-season and C-USA freshman record. UCLA's Josh Rosen is second with 3,351 yards. He also leads all freshmen in touchdown passes with 27.

▶ The NCAA freshman passing record is 4,057 yards by Jameis Winston in 2013 and Brent Stockstill is 380 yards from breaking that mark. He is also within reach of Jared Lorenzen's freshman completion record of 321 set at Kentucky in 2000.

▶ With 3,719 career passing yards, Stockstill ranks 10th on MT's all-time passing list. All but 41 of his passing yards have come in 2015.

▶ Has seven 300-yard passing games this season which is a new single-season record at MT. His seven 300-yard games also ranks tied with Wes Counts for the all-time career record.

Set a new school record with four straight 300-yard passing games in 2015. Saw streak end at UTSA.

▶ Had a career-high 381 passing yards against LA Tech which ranked as the fifth most in school history for a single-game. Also against the Bulldogs he set school records in completions (36) and attempts (56).

His 27 touchdown passes this season is a new school record and breaks the previous mark of 23 set by Dwight Dasher in 2009.

▶ His five touchdown passes against Charlotte equaled the second most in school history and the most ever by a freshman.

▶ In his first collegiate start against JSU, Stockstill completed 24 of 30 passes for 348 yards and four touchdowns. All were highs for a first time starter in MT history.

Stockstill's completion percentage of 85.1 (23-27) against Charlotte went down as the fourth best in school history and the best-ever by a freshman.

His season completion percentage of 66.7 ranks 4th best at MT.

JORDAN PARKER

Currently has 2,609 career rushing yards to rank 8th all-time. The senior needs 145 yards to surpass Eugene Gross for 7th place on the all-time list (2,753).

Parker's 11 career 100-yard rushing games rank 7th most in school history. Nine of his 11 100-yard games have come against conference foes.

Rushed for a career-best 158 yards in road win over ODU in 2014. Also had 156 yards on the ground against WCU in 2013.

Turned in a career-high three rushing TDs against Charlotte in 2015 to go with a 62-yard scoring run on way to his 142-yard effort. Averaged 10.1 yards a carry.

▶ Parker set the freshman rushing record at Middle Tennessee with 851 yards in 2012. His yardage came in just six starts after the season-ending injury to current St. Louis Ram Benny Cunningham. His rushing total also ranked seventh most nationally for freshmen that year.

Parker's 98-yard TD run vs Troy (2012) was the

longest in MT history.

Parker only played 21 total snaps over the last five games of 2013 due to an injury and still managed to lead team in rushing.

SHANE TUCKER

Named to the 2015 Doak Walker Award Watch List.

▶ In 27 career games played, Tucker has scored 20 touchdowns with 15 on the ground and five through the air.

• Owns three 100-yard rushing games for his career and all have been on the road. He had 103 yards at Southern Miss in 2013, 101 yards at UTEP in 2014 and 103 yards at FAU in 2015.

▶ Had 25 receptions in 2014 which went down as the most by a running back at Middle Tennessee since Eugene Gross had 33 in 2005. Has 39 career receptions.

▶ Hauled in a career-high six passes for 78 yards in win over Southern Miss in 2014.

ED BATTIES

▶ Needs just 40 yards to become the third player in MT history to record 1,000 receiving yards in a season. He would join teammate Richie James and former standout Kerry Wright.

▶ His 13 touchdown receptions this season is a new single-season school record. Batties owns 16 for his career to rank tied for 6th.

• Owns five career 100-yard receiving games (four this season) which is tied for 5th most in MT history.

Ranks 6th nationally in touchdown catches, 33rd in receiving yards and 21st in receptions per game.

Set a new school record with 13 catches at Illinois for a career-high 175 yards and two scores. He broke the previous record of 12 shared by Kendall Newson and Tyrone Calico. The 175 yards was the most under Rick Stockstill and ranked 7th all-time.

▶ Registered five receptions for 120 yards and a personal-best three touchdowns in 2015 win over Charlotte. The three TD's equaled the single-game record acomplished nine other times.

Had eight catches for 123 yards in 2015 opening win over JSU.

▶ His 122 career receptions ranks 5th all-time and he needs 10 more to surpass Tavarres Jefferson for fourth (131).

▶ Has 1,434 career receiving yards to rank 8th all-time at MT. He needs 61 more yards to overtake Malcolm Beyah for 7th.

Returned a punt 61 yards for a touchdown against Savannah State.

▶ His season average of 8.6 yards a punt return in 2014 ranked 32nd nationally.

▶ Had seven or more receptions in a game four times in 2014 and already has passed that with five in 2015.

<u>RICHIE JAMES</u>

▶ Named USA Today First Team Freshman All-American while also earning a spot on the C-USA All-Freshman team.

▶ His 100 receptions this season is a new singleseason record at MT and leads all freshmen nationally. It's also the most ever recorded by a freshman in C-USA history.

▶ His 100 catches rank 8th on C-USA's all-time single-season list. He needs one more grab to tie

CONFERENCE CHAMPIONS: 1935, 1936, 1956, 1957, 1958, 1959, 1964, 1965, 1985, 1989, 1990, 1992, 2001, 2006



for 6th place, four to tie for 5th, six to tie for 4th and 10 to tie for 3rd. The all-time record is 114.

▶ Is just the second player in school history to record 1,000 receiving yards in a single-season at MT.

Owns four career 100-yard receiving games.

- Caught a career-high 12 passes for 141 yards and a touchdown at Illinois.
- Had 11 catches for 98 yards vs North Texas.
- Hauled in 10 catches for 95 yards against No. 2 Alabama.
- Had seven catches for 141 yards and two scores at WKU.

KEVIN BYARD

▶ Named to the Jim Thorpe Award Watch List and the Senior Bowl Watch List for 2015. Marks third straight year to be included on the Jim Thorpe list.

▶ Has accepted an invitation to play in the 2016 Senior Bowl.

▶ In 48 career games played, Byard has forced or gained 25 turnovers (19 INTs, 5 FF, 1 FR).

Currently has 307 total tackles for his career which ranks 6th on MT's all-time list. Is one of just seven players all-time at MT to register 300 career stops.

▶ His first career punt return went for 76 yards and a touchdown at ODU (2014). It also ranked as the longest punt return in MT's FBS era and ninth longest in school history.

Owns 19 career interceptions to own Middle Tennessee's career record. He broke a 33-year old mark set by James Griffin from 1979-82 (17).

Ranks 14th nationally among active players in passes defended with 35 for his career.

▶ His 377 interception return yards makes him MT's all-time leader and currently puts him No. 1 on the NCAA active list. The all-time NCAA record is 501 yards set by Florida State's Terrell Buckley.

Has four interception returns for TDs which is a MT career record.

Equaled the school record in 2012 with two interceptions returned for touchdowns (vs Memphis, Troy) and matched that in 2013 (FIU, USM).

Earned First Team Freshman All-American honors in 2012 by the FWAA.

<u>T.T. BARBER</u>

Named to the 2015 Lombardi Watch List and was also on the 2014 list.

Currently has 323 total tackles for his career to rank 4th on MT's all-time list. Is one of just seven players all-time at MT to register 300 career stops.

▶ Ranks 16th nationally among active players in total tackles.

Owns seven career interceptions.

▶ He has 34.0 TFLs for his career which ranks 4th on MT's all-time list. Barber needs two more to tie Anthony Hicks for 3rd.

▶ Has eight double digit tackles games for his career, including a career-high of 15 set against BYU in 2013.

Earned first team all-conference honors and was named Team MVP by the media at the Armed Forces Bowl in 2013. Was a second team all-league winner in 2014.

JEREMY CUTRER

▶ Ranks second on team with three interceptions and ranks 16th nationally in passes defended with 1.5 a game.

Also has two blocked field goals and a fumble recovery.

▶ His 16 passes defended this season ranks third on MT's single-season list. The all-time record is 22 by Jykine Bradley in 2001.

HEAD COACH RICK STOCKSTILL

Florida State (1982) ■ 64-60 in 10th Season at Middle Tennessee ■ 2-Time Coach of the Year ■ T15th as longest tenured coach in FBS



STOCKS	ITILL BIO							
Wife: S	Sara		Children: Brent and Emily					
Born:	December 23, 195	7	E	ducation:	Florida State, B.S. Physical Ed., 1982			
Year	School	W-L	Pct.	Conf.	Note			
2006	Middle Tennessee	7-6	.538	6-1	Shared Sun Belt Championship; Motor City Bowl			
<u>2007</u>	Middle Tennessee	5-7	.416	4-3				
<u>2008</u>	Middle Tennessee	5-7	.416	3-4	Upset Maryland at home			
2009	Middle Tennessee	10-3	.769	7-1	Won New Orleans Bowl; 1st SBC team to win 10 games			
<u>2010</u>	Middle Tennessee	6-7	.462	5-3	GoDaddy.com Bowl			
<u>2011</u>	Middle Tennessee	2-10	.200	1-7				
<u>2012</u>	Middle Tennessee	8-4	.667	6-2	Upset Georgia Tech on road			
<u>2013</u>	Middle Tennessee	8-5	.615	6-2	Bell Helicopter Armed Forces Bowl			
<u>2014</u>	Middle Tennessee	6-6	.500	5-3	Longest tenured coach in C-USA			
<u>2015</u>	Middle Tennessee	7-5	.583	6-2	Bahamas Bowl; Bowl eligible for 6th time in last 7 years			
Total		64-60	.516	49-28	- •			

Winning on the field, off the field and having a first-class football program from top to bottom is the goal of any University at the highest level of intercollegiate athletics. That is exactly what Middle Tennessee has as a result of the leadership of Head Coach Rick Stockstill.

In his 10th season at the helm of the Blue Raiders and among the longest tenured coaches in the country, Stockstill has captured a league title, won the 2009 New Orleans Bowl, made five bowl appearances, been bowl eligible seven times, earned two public recognition awards from the NCAA for APR success, appeared on television 92 times, produced six of the top eight crowds in Floyd Stadium history, and had back-to-back eight-win seasons for the first time in 21 years.

Under his watch, the Blue Raiders have also produced six all-American's, including one academic all-American, three defensive players of the year, and two bowl game MVP's. Middle Tennessee also became the first Sun Belt team to win 10 games in a season, and set the Floyd Stadium single-game attendance record. He also has four NFL Draft picks with Erik Walden in 2008, Chris MCCoy in 2010, Rod Issac in 2011, and Jimmy Staten in 2014.

The veteran leader put the Blue Raiders in the 2015 Popeyes Bahamas Bowl after going an impressive 4-0 in the month of November behind a record-setting offense and a bend-but-don't break opportunistic defense. The Blue Raiders produced 13 players honored by Conference USA for post-season awards, including four first team members, four on the All-Freshman Team and the league's Freshman of the Year in Brent Stockstill and a First Team All-American (Richie James).

Stockstill, who owns upsets over Maryland (2008 and 2009) and Georgia Tech (2012), has also shown a commitment to academics during his tenure. The Blue Raiders have gone from an APR score of 892 to a very impressive 992, the biggest increase of any program in the country. The Blue Raiders were also crowned with the Sun Belt Conference Academic Award on two occasions (2006-07, 2007-08) and earned two public recognition awards from the NCAA for APR success (2011, 2012). For his efforts, Stockstill was inducted as an honorary member into Phi Kappa Phi Honor Society in April 2010.

After 24 years as an assistant, Stockstill was given the chance to run his own program, and all he did was lead the Blue Raiders to a 2006 Sun Belt Conference championship, help set a new single-season attendance record, and take the program to its first postseason bowl game in the I-A era. Taking a Middle Tennessee team predicted to finish sixth in the Sun Belt during the preseason to a league title, Stockstill ended up as the 2006 Sun Belt Conference Coach of the Year and the Tennessee Sports Writers Association Coach of the Year while also garnering that honor from ESPN.com.


Stockstill's teams have amassed the top four tackles for loss and quarterback sack totals in school history and has produced the conference's top touchdown scorer twice. Individual players have 83 All-Conference honors, two Player of the Year Awards, four different National Player of the Week winners, and a Freshman of the Year.

Born Dec. 23, 1957 in Sidney, Ohio, Stockstill grew up in Georgetown, Ky., and then moved to Fernandina Beach, Fla., where he was inducted into the Fernandina Beach Hall of Fame in 2006. He was a three-year letterman at Florida State as a quarterback, where he was team captain and earned Honorable Mention All-America honors in 1981 under Coach Bobby Bowden. During his career at FSU, the Seminoles had two top-10 final Associated Press rankings and had wins over powers Notre Dame, Pittsburgh, Ohio State, and Nebraska. Stockstill, who received his bachelor's degree from FSU in 1982, made three bowl trips with the Seminoles.

Stockstill and his wife, the former Sara Fleischman, have a son, Brent, and a daughter, Emily.

STOCKSTILL'S RECORD

Overall Record64-60
Playing at Home
Playing on the Road27-37
Playing at a Neutral Site1-4
In bowl games1-3
In overtime2-1
In August3-2
In September19-20
In October16-19
In November24-13
In December2-5
In January0-1
Day games
Night games (after 6 PM)31-33
vs Top 250-6
Wins vs Big 5 conference members
Outrushing opponent49-8
When rushing for 300 yards7-0
Outrushed by opponent15-52
When allowing 300 or more yards rushing.1-9
Outpassing opponent
When passing for 300 or more yards13-5
Outpassed by opponent26-32
When allowing 300 yards passing10-13



TOP PLAYS/PERFORMANCES UNDER RICK STOCKSTILL

Big Plays (60 or more yards) Yards Type Player Opponent *100 FR Rod Issac WKU (2010) *98 R Jordan Parker Troy (2012) *97 KR Eric Russell WKU (2010) *94 P Craddock to Grigsby ULM (2007) *93 P Kilgore to Henny UAB (2013) *94 KR Damon Nickson FAU (2006) *92 KR Phillip Tanner UNT (2008) *88 KR Darnon Nickson UL (2006) *87 P Craddock to McNair Troy (2011) *80 P D. Dasher to Kyles ASU (2009) *79 R P Stockstill to Pettis Charlotte (2015) *76 P K Kevin Byard ODU (2014) Toy (2011) *77 INT Kevin Byard ODU (2014) *78 P Stockstill to Pettis Charlotte (2015) *75 P Stockstill to Pettis Charlotte (2015) *75 P Kilgore to M. Henry	401 22-29-0 Joe Craddock ULM (11/3/07) 381 36-56-2 Brent Stockstill LA Tech (10/24/15) 369 23-27-0 Brent Stockstill Charlotte (9/19/15) 352 21-37-1 Joe Craddock UK (10/24/09) 372 21-37-1 Joe Craddock UK (10/24/09) 382 21-36-0 Austin Grammer USU (9/5/15) 302 29-42-0 Brent Stockstill JLU (9/26/15) 303 27-45-1 Logan Kilgore Purdue (9/3/11) 322 17-38-1 Brent Stockstill UNT (11/21/2015) 301 18-32-1 Brent Stockstill FAU (11/14/2015) 301 23-36-1 Brent Stockstill WKU (10/3/15) 302 24-3-1 Brent Stockstill VAU (10/6/11) 276 24-0-1 Logan Kilgore WKU (10/2/13) 374 26-40-1 Logan Kilgore WKU (10/6/11) 277 22-40-1 Logan Kilgore FLU (11/12/09) 277 24-40-1 Logan Kilgore FLU (150 15 Phillip Tanner FAU (2010) 144 29 Desmond Anderson FUU (2012) 144 9 Phillip Tanner Louisville (2007) 144 14 Jordan Parker Troy (2012) 141 19 Jordan Parker Troy (2012) 140 13 D.D. Kyles FAU (2009) 127 14 Phillip Tanner APSU (2010) 125 19 Austin Grammer WKU (2014) 125 19 Austin Grammer WKU (2013) 17 7 Jordan Parker FAU (2012) 17 19 Benny Cunningham Troy (2011) 116 28 Jordan Parker FAU (2012) 117 19 Benny Cunningham Troy (2013) 106 15 Austin Grammer UNC (2013) 107 24 Jordan Parker FAU (2012) 104 16 Reggie Whatley Marshall (2013) 106 15 Austin Grammer UNT (2013)
50 FR Justin Rainey FAU (2006) 42 INT Darius Harris Charlotte (2015) 42 FR Rod Issac ASU (2007)	200 20-32-1 Joe Craddock Troy (8/28/08) 100-Yard Rushing Games	100 7 Anthony Amos WKU (2011) Special Teams Touchdowns
40INTStephen RobertsUAB (2013)40FRLonnie ClemonsTTU (2006)38INTDarin DavisAPSU (2010)34INTAlex DaleUTSA (2015)28INTDamon NicksonUL (2006)25FRJared SingletaryUNC (2013)24INTT.T. BarberUSM (2013)20FRTrey WaffordSSU (2014)20INTJamari LattimoreUL (2009)14INTJeremy KellemLouisville (2008)11FRJeremy KellemASU (2009)200-Yard Passing GamesYardsC-A-IPlayerOpponent41528-48-1Logan KilgoreTroy (9/24/11)	Yards Att. Player Opponent 230 36 Benny Cunningham FIU (2012) 217 27 Benny Cunningham GT (2012) 208 21 Eugene Gross FAU (2006) 201 26 Dwight Dasher So. Miss (2009) 190 19 Reggie Whatley FAU (2014) 180 19 Dwight Dasher Memphis (2007) 178 18 Dwight Dasher FIU (2009) 177 20 D.D. Kyles UL (2009) 159 14 Phillip Tanner North Texas (2008) 158 31 Jordan Parker ODU (2014) 156 22 Jordan Parker WCU (2013) 155 15 Reggie Whatley UAB (2013) 154 10 Reggie Whatley FAU (2013) 154 24 Jordan Parker USA (2012)	YardsType'PlayerOpponent97KREric RussellWKU (2010)96KRReggie WhatleyWKU (2012)94KRDamon NicksonFAU (2006)92KRPhillip TannerUNT (2008)89KRBradley RobinsonULM (2007)88KRDamon NicksonUL (2006)76PRKevin ByardODU (2014)61PREd BattiesSSU (2014)57PRKyle GriswouldWCU (2013)32PBRMichael CannonFAU (2007)29PBRSherman NealFAU (2003)3PBRChris BrownMarshall (2013)63BFGJamarcus HowardJSU (2015)

CONFERENCE CHAMPIONS: 1956, 1957, 1958, 1959, 1964, 1965, 1985, 1989, 1990, 1992, 2001, 2006

Ea M M M O I FII FA

Cł

W

Sc

Rie

U

No



UPCOMING C-USA SCHEDULE

Saturday, December 19

LT vs Ark. State (New Orleans Bowl)

Monday, December 21

WKU vs USF (Miami Beach Bowl)

Thursday, December 24

MT vs WMU (Bahamas Bowl)

Saturday, December 26

Marshall vs UConn (St. Pete Bowl) USM vs Washington (HOD Bowl)

Press Releases

Conference USA football weekly press releases contain statistical information, updates, as well as notes, standings, schedules and results. The entire release will be available to the media each Monday afternoon and on Friday's following Thursday night games.

Players of the Week

Conference USA will name Offensive, Defensive and Special Teams Players of the Week each Monday during the regular season. The Players of the Week are selected by a media panel with one media representative in each of the member institution's cities.

Postseason Awards

Conference USA names an All-Conference team selected by the head coaches at the end of the season. It contains a first and second team all-league squad, an All-Freshman team, Offensive, Defensive and Special Teams Players of the Year, Freshman of the Year and Coach of the Year. There is also an All-Academic squad.

Football Highlights

Highlight clips from C-USA football teams will be available during the regular season via XOS Video Exchange. Contact the media relations department for details.

C-USA Contacts

The main football contact for C-USA is Russ Anderson (rdanderson@c-usa.org) and the assistant is Tim McNamara (tmcnamara@c-usa.org).

						ndings thru	 ווושווונ	10					
		C	-USA						OVERA	ALL .			
ast	W-L	Н	Α	DIV	PF	PA	W-L	PF	PA	STR	Н	Α	
VKU	8-0	4-0	4-0	5-0	405	188	11-2	575	328	5	6-0	5-2	
1T	6-2	4-0	2-2	4-1	293	206	7-5	411	307	4	5-1	2-4	
1arshall	6-2	4-0	2-2	4-2	259	133	9-3	391	221	0	6-0	3-3	
DU	3-5	2-2	1-3	1-4	215	201	5-7	291	432	0	3-4	2-3	
IU	3-5	3-1	0-4	2-4	216	270	5-7	306	358	0	4-1	1-6	
AU	3-5	1-3	2-2	3-3	177	201	3-9	270	345	1	1-5	2-4	
Charlotte	0-8	0-4	0-4	0-4	140	310	2-10	210	435	0	1-5	1-5	
Vest	W-L	н	Α	DIV	PF	PA	W-L	PF	PA	STR	н	Α	
io. Miss	7-1	4-0	3-1	5-0	348	143	9-4	518	314	0	5-1	4-3	
A Tech	6-2	3-1	3-1	4-1	283	209	8-4	441	321	0	5-1	3-3	
lice	3-5	1-3	2-2	1-4	174	271	5-7	313	430	1	3-3	2-4	
JTEP	3-5	2-2	1-3	2-3	138	214	5-7	248	395	1	3-2	2-5	
JTSA	3-5	1-3	2-2	2-3	191	231	3-9	271	405	0	1-5	2-4	
lorth Texas	1-7	1-3	0-4	1-4	146	312	1-11	182	495	0	1-4	0-7	

2015 CONFERENCE LISA STANDINGS

2015 CONFERENCE USA BOWL TIE-INS

BowlLGildan New Mexico BowlER+L Carriers New Orleans BowlEMiami Beach BowlEPopeyes Bahamas BowlESt. Petersburg BowlEZaxby's Heart of Dallas BowlEIndependence BowlEArizona BowlE

Date/Time (ET)	Site
Dec. 19 / 2 PM	Albu
Dec. 19 / 9 PM	New
Dec. 21 / 2:30 PM	Miar
Dec. 24 / Noon	Nas
Dec. 26 / 11 AM	St. F
Dec. 26 / 2:20 PM	Dalla
Dec. 26 / 5:45 PM	Shre
Dec. 29 / TBA	Tucs

Albuquerque, NM New Orleans, LA Miami, FL Nassau, Bahamas St. Petersburg, FL Dallas, TX Shreveport, LA Tucson, AZ

Matchup Network C-USA vs Mountain West **ESPN** C-USA vs Sun Belt ESPN C-USA vs American **ESPN** C-USA vs MAC ESPN C-USA vs American **ESPN** C-USA vs Big 12 **ESPN** ACC vs SEC (or C-USA) **ESPN** C-USA vs Mountain West TBA

2015 C-USA PRESEASON POLL

EAST DIVISION

- 1. WKU 2. Marshall
- 3. Middle Tennessee
- 4. Florida Atlantic
- 5 FIU
- 6. Old Dominion
- 7. Charlotte

WEST DIVISION

- 1. Louisiana Tech
- 2. Rice
- 3. UTEP
- 4. Southern Miss
- 5. North Texas
- 6. UTSA

2015 PRESEASON ALL-C-USA TEAM

First Team Offense

QB Brandon Doughty, Sr., WKU

- RB Leon Allen, Sr., WKU
- RB Kenneth Dixon, Sr., Louisiana Tech RB Devon Johnson, Sr., Marshall
- RB Aaron Jones, Jr., UTEP
- OL Jordan Budwig, Jr., FIU
- OL Darius Johnson, Sr., Middle Tennessee
- OL Kaydon Kirby, Jr., North Texas
- OL Andrew Reue, Sr., Rice
- OL Clint Van Horn, Jr., Marshall
- WR Jared Dangerfield, Sr., WKU
- WR Carlos Harris, Sr., North Texas
- WR Zach Pascal, Jr., Old Dominion WR Trent Taylor, Jr., Louisiana Tech TE Jonnu Smith, Jr., FIU

First Team Defense

DL Vernon Butler, Sr., Louisiana Tech DL Jason Neill, Sr., UTSA

- DL Jarquez Samuel, Sr., Marshall DL Michael Smith, Sr., Southern Miss DL Michael Wakefield, Sr., FIU LB T.T. Barber, Sr., Middle Tennessee LB Drew Douglas, Sr., UTSA LB D.J. Hunter, Sr., Marshall DB Kevin Byard, Sr., Middle Tennessee DB Crevon LeBlanc, Sr., Florida Atlantic
- DB Richard Leonard, Sr., FIU
- DB Bennett Okotcha, Sr., UTSA
- DB Wonderful Terry, Sr., WKU
- DB Xavier Woods, Jr., Louisiana Tech

First Team Special Teams

K Trevor Moore, So., North Texas P Tyler Williams,, Sr., Marshall KR Autrey Golden, Jr., UTEP PR Richard Leonard, Sr., FIU LS Matt Cincotta, Sr., Marshall

Offensive Player of the Year

Brandon Doughty, Sr., QB, WKU

Defensive Player of the Year Richard Leonard, Sr., DB, FIU

Special Teams Player of the Year Autrey Golden, Sr., KR, UTEP

CONFERENCE CHAMPIONS: 1935, 1936, 1956, 1957, 1958, 1959, 1964, 1965, 1985, 1989, 1990, 1992, 2001, 2006

MIDDLE TENNESSEE DEPTH CHART

OFFEN	SF					DEFEN	SF				
QB	12	Brent Stockstill Austin Grammer	6-0 6-2	200 204	r-Fr. r-Jr.	LE	49 11	Steven Rhodes Peter Bailey	6-3 6-4	248 252	Jr. Jr.
RB	1 6 26	Shane Tucker Jordan Parker Kamani Thomas	6-0 6-1 5-9	204 214 198	Jr. Sr. r-So.	LT	92 99	Patrick McNeil Jimal McBride	6-1 6-2	318 319	r-Sr. Jr.
FB	41	Chase Pennycuff Corey McCarron	6-0 6-2	268 245	r-Sr. r-Sr.	RT	51 97	Shaquille Huff Raynard Felton	6-1 6-4	318 278	r-Jr. r-Jr.
LT	55 74	Carlos Johnson Robert Behanan	6-3 6-3	300 285	r-Fr. r-Fr.	RE	59 91	Chris Hale Justin Akins	6-4 6-4	266 257	r-Jr. r-So.
LG		Jaylen Hunter Josh Chester	6-4 6-3	296 300	r-Sr. r-Jr.	SLB	8 31	Trey Wafford DJ Sanders	5-10 6-0	203 213	Sr. So.
с	66 63		6-2 6-3	304 300	Jr. r-Jr.	MLB	24 30	Cavellis Luckett Darius Harris	6-0 6-2	241 224	Sr. r-Fr.
RG	73 70	Chandler Brewer Conner Trent	6-6 6-5	310 306	Fr. r-So.	WLB	38 39	T.T. Barber James Roberson	6-1 6-0	233 218	Sr. r-Sr.
RT	56 65	Maurquice Shakir Hunter Rogers	6-3 6-7	322 328	r-Jr. r-Jr.	RC	21 9	Jamarcus Howard Jeremy Cutrer	6-0 6-2	182 170	Sr. Jr.
WR (>	() 80 19	Ed Batties Derek Barnes	6-0 6-0	198 180	r-Sr. r-Jr.	FS	20 2	Kevin Byard Alex Dale	5-11 5-10	215 192	r-Sr. r-Jr.
WR (H	+) 87 13	Richie James Demetrius Frazier	5-9 5-10	171 198	r-Fr. r-Jr.	SS	42 22	Xavier Walker Quay Watt	6-4 6-0	208 204	Sr. r-Sr.
WR (Z	·	Christian Collis Rod Ducksworth	6-0 6-0	211 167	r-Sr. Jr.	LC	47 28	Mike Minter Dontavious Heard	6-0 6-1	184 196	r-So. Jr.
TE	84 88	Terry Pettis Lucas Hamilton	6-5 6-5	228 262	r-Jr. r-So.						
<u>SPECI</u>	AL TE	AMS									
KR	87 80	Richie James Ed Batties	5-9 6-0	171 198	r-Fr. r-Sr.	ко	15 87	Canon Rooker Cody Clark	5-11 6-1	173 177	r-So. r-Jr.
PR	80 87	Ed Batties Richie James	6-0 5-9	198 171	r-Sr. r-Fr.	LS H	53 38	William Eads Jim Cardwell	6-0 5-9	217 170	r-Jr. r-Fr.
Ρ	99 43	Matt Bonadies Trevor Owens	6-1 6-2	195 205	Fr. Fr.			Austin Grammer	6-2	204	r-Jr.
PK	87 15	Cody Clark Canon Rooker	6-1 5-11	177 173	r-Jr. r-So.						

PRONUNCIATION GUIDE

Richie BissaciaBuh-SAH-Chee-uh Maurquice Shakirshah-kere Ed Batties..... Ba-Tees Robert Behanan bee-HAN-in Matt Bonadies.....Bonn-Ah-Dees Jocque BruceJock Jimal McBride.....Jah-Meel

Kamani Thomas.....kuh-mah-nee John Urzua.....urr-zoo-uh

CAREER GAMES	
STARTED	

Jamarcus Howard, DB4 Jeremiah Bryson, RB4		Jeremiah Bryson, RB	30002725443221000754432211100987654444
	Jamarcus Howard, DB4 Jeremiah Bryson, RB4 Lucas Hamilton, TE3	Quay Watt, S David Adams, OL Chase Pennycuff, FB	7 6 5
James Roberson, LB3 Jimal McBride, DT2 Demetrius Frazier, WR2 Derek Barnes, WR2 Carlos Johnson, OL2		Chris Brown, S Anfornee Stewart, LB Hunter Rogers, OL Tyler Baron, TE Sean Smith, TE Desmond Anderson, RB.	1

2015 ROSTER

NO	NAME	POS	HT	WT	CL	B'DAY	LETTERS	HOMETOWN/HS or JC
1	Shane Tucker	RB	6-0	204	Jr.	8/17/95	2	Memphis, TN/Memphis University School
2	Austin Grammer	QB/WR	6-2	204	r-Jr.	2/2/94	2	Tuscaloosa, AL/American Christian Academy
2	Alex Dale	S	5-10	192	r-Jr.	1/10/94	0	Memphis, TN/MUS
3	Jordan Frost-Dixon	S	5-11	198	Sr.	8/7/93	1	Plainfield, NJ/Easton Area HS/Scottsdale CC
4	Jared Singletary	CB	5-8	175	r-Sr.	6/16/93	2	Green Cove Springs, FL/Clay HS
4	Tristan Walker	WR	5-9	161	r-So.	5/11/94	0	Raleigh, NC/Hargrave Military Academy
5	Jeremiah Bryson	RB	5-8	192	r-Sr.	6/29/92	3	Smyrna, TN/Smyrna HS
6	Jordan Parker	RB	6-1	214	Sr.	8/24/94	3	Lawrenceville, GA/Collins HS
6	Houston Brown	DB	5-10	200	r-Sr.	7/6/93	0	Murfreesboro, TN/Brentwood HS
7	Jocquez Bruce	WR	5-10	162	Fr.	2/17/97	0	Knoxville, TN/South Doyle HS
7	Jovante Moffatt	CB	6-0	190	Fr.	12/25/96	0	Union City, TN/Union City HS
8	Trey Wafford	LB	5-10	203	Sr.	8/15/93	1	Fayetteville, GA/Whitewater HS/Miss. GC CC
9	Jeremy Cutrer	CB	6-2	170	Jr.	2/27/94	0	Kentwood, LA/Sumner HS
9	Isiah Upton	WR	6-0	185	Fr.	2/15/97	0	Nashville, TN/East Nashville Magnet HS
10	Ty Clemons	WR	5-11	176	r-Fr.	4/2/95	0	Powder Springs, GA/McEachern HS
10	Justin Lloyd	S	5-11	186	r-So.	10/13/94	0	Murfreesboro, TN/Ensworth HS
11	Nolan Genovese	QB	6-0	215	r-Sr.	8/13/92	0	Nashville, TN/CPA/NE Miss. CC
11	Peter Bailey	DE	6-4	252	Jr.	12/17/93	0	Kissimmee, FL/Osceola HS/Hinds CC
12	Brent Stockstill	QB	6-0	200	r-Fr.	8/5/94	0	Murfreesboro, TN/Siegel HS
13	Demetrius Frazier	WR	5-10	198	r-Jr.	10/16/93	2	Brunswick, GA/Brunswick HS
15	Canon Rooker	PK	5-11	173	r-So.	10/25/94	1	Richmond Hill, GA/Richmond Hill HS
16	Khalil Brooks	CB	5-11	190	Fr.	7/7/97	0	Atlanta, GA/Benjamin E. Mays HS
16	John Urzua Alexandro Antoine	QB DE	<u>6-3</u> 6-1	170 244	Fr. r-Sr.	4/29/97	03	Suwanee, GA/North Gwinnett HS
<u>17</u> 17	Jordan Willis	E FB	5-10				0	Port a Prince, Haiti/Antioch HS Lenoir City, TN/Lenoir City HS
		WR		226	r-So.	6/12/95	0	Greensboro, AL/Greensboro HS
<u>18</u> 19	Jevontey Smith Derek Barnes	WR	<u>6-3</u> 6-0	<u>205</u> 180	r-So. r-Jr.	11/7/94 10/28/94	0	Clearwater, FL/Calvary Christian HS
20	Kevin Byard	S	5-11	215	r-Sr.	8/17/93	3	Lithonia, GA/M.L. King HS
20	Jamarcus Howard	CB	6-0	182	Sr.	11/13/93	1	Tuscaloosa, AL/Northridge HS/Coffeyville CC
22	Quay Watt	S	6-0	204	r-Sr.	7/24/93	1	Abbeville, SC/Abbeville HS/Holmes CC
23	Chris Brown	S	6-1	178	r-Jr.	9/9/93	2	Donalsonville, GA/Seminole County Middle HS
24	Cavellis Luckett	LB	6-0	241	Sr.	12/6/92	1	McComb, MS/McComb HS/Miss. GC CC
24	Michael Kee	WR	5-11	177	r-Sr.	8/9/92	0	Naples, FL/Naples HS
25	Desmond Anderson	RB	5-10	174	Fr.	4/28/97	0	Pacolet, SC/Broome HS
26	Kamani Thomas	RB	5-9	198	r-So.	5/10/95	0	Dallas, GA/East Paulding HS
27	Ruben Garnett	RB	5-9	175	Fr.	9/24/96	0	Hepzibah, GA/Aquinas HS
28	Dontavious Heard	СВ	6-1	196	Jr.	11/15/92	0	Atlanta, GA/Martin Luther King HS/Phoenix College
29	Darryl Randolph	CB	5-11	184	r-Fr.	10/7/95	0	Pensacola, FL/Pensacola HS
30	Darius Harris	LB	6-2	224	r-Fr.	1/17/96	0	Horn Lake, MS/Horn Lake HS
31	D.J. Sanders	LB	6-0	213	So.	11/7/95	1	Sandersville, GA/Washington Co. HS
32	l'Tavius Mathers	RB	5-11	195	r-Jr.	11/19/93	0	Murfreesboro, TN/Blackman HS/Ole Miss
33	Myles Harges	LB	6-2	228	Jr.	6/16/94	0	Grenada, MS/Grenada HS/Itawamba CC
34	Anfornee Stewart	LB	6-1	215	r-Jr.	10/17/93	2	Duluth, GA/Duluth HS
35	Terelle West	WR	5-10	185	Fr.	1/15/97	0	Pinson, AL/Clay-Chalkville HS
36	Richie Bisaccia	S	6-0	193	r-So.	7/21/94	0	Tampa, FL/Freedom HS
37	Patrick Smith	WR	6-0	180	r-Fr.	5/8/96	0	Nashville, TN/East Nashville HS
37	William BeAird	S	5-11	200	r-Jr.	11/6/92	0	Nashville, TN/Brentwood Academy
38	T.T. Barber	LB	6-1	233	Sr.	6/1/94	3	Colquitt, GA/Miller County HS
38	Jim Cardwell	Н	5-9	170	r-Fr.	2/24/96	0	Chattanooga, TN/Boyd-Buchanan HS
39	James Roberson	LB	6-0	218	r-Sr.	4/12/93	3	Atlanta, GA/South Atlanta HS
40	Chris Melton	LB	6-1	205	Fr.	1/12/97	0	Leesburg, GA/Lee County HS
41	Chase Pennycuff	FB	6-0	268	r-Sr.	3/19/92	3	Murfreesboro, TN/Siegel HS
42	Xavier Walker	S	6-4	208	Sr.	4/22/93	2	Duluth, GA/Duluth HS/Itawamba CC
43	Jahmal Jones	DE	6-3	238	r-So.	8/15/95	1	Dallas, TX/Norcross (GA) HS
43	Trevor Owens	Р	6-2	205	Fr.	12/15/95	0	Lebanon, VA/Fork Union
44	J'Vonte Herrod	RB	5-11	231	r-Fr.	2/11/96	0	Kennesaw, GA/North Cobb HS
45	Corey McCarron	FB	6-2	245	r-Sr.	1/4/93	0	Mobile, AL/Spanish Fort HS
46	Vernon Walker	S	6-0	175	Fr.	9/20/96	0	Orlando, FL/Dr. Phillips HS
47	Michael Minter	CB	6-0	184	r-So.	9/12/94	0	Atlanta, GA/McNair Senior HS
48	Max Linder	TE	6-3	238	r-Fr.	11/30/95	0	Ocala, FL/Trinity Catholic HS
	Stoven Phodec	DE	6-3	248	Jr.	11/22/88	2	Antioch, TN/Antioch HS
49	Steven Rhodes							
50	Jesse Moffitt	OL	6-2	284	r-Fr.	5/15/95	0	Pleasant View, TN/Goodpasture HS
			6-2 6-1 6-0	284 318 258	r-Fr. r-Jr. r-Sr.	5/15/95 1/19/93 1/31/92	0 2 3	Pleasant View, TN/Goodpasture HS Covington, GA/Eastside HS Buena Vista, GA/Marion County HS

CONF	ERENCE CHAMPIONS: 1935, 1936,	1956, 1957, 1958, 19	959, 1964, 1965, 19	85, 1989, 1990, 1	992, 2001, 2006			
53	William Eads	LS	6-0	217	r-Jr.	1/3/94	2	Hoover, AL/Hoover HS
54	Jaylen Hunter	OL	6-4	296	r-Sr.	8/10/93	1	Jacksonville, FL/Nease HS/Arizona Western
55	Carlos Johnson	OL	6-3	300	r-Fr.	7/2/96	0	Nashville, TN/Pearl Cohn HS
56	Maurquice Shakir	OL	6-3	322	r-Jr.	10/14/93	0	Los Angeles, CA/Palisades HS/Santa Monica CC
57	Jonathan Roth	OL	6-5	280	Fr.	4/18/97	0	Knoxville, TN/Fulton HS
58	Daniel Morris	OL	6-2	229	r-So.	4/5/95	0	Murfreesboro, TN/Riverdale HS
59	Chris Hale	DE	6-4	266	r-Jr.	11/16/93	2	Atlanta, GA/Dunwoody HS
60	Azar Wilson	DE	6-0	250	r-Jr.	12/22/93	0	Powder Springs, GA/McEachern HS
63	Josh Chester	OL	6-3	300	r-Jr.	8/24/93	2	Warner Robins, GA/Northside HS
64	David Adams	OL	6-3	294	r-Jr.	10/17/93	1	Rolling Fork, MS/So. Delta HS/Copiah-Lincoln CC
65	Hunter Rogers	OL	6-7	328	r-Jr.	2/15/94	2	Safford, AL/John T. Morgan Academy
66	Daniel Stephens	OL	6-2	304	Jr.	5/5/95	2	Duluth, GA/Peachtree Ridge HS
67	Joe Defatta	PK	5-7	166	r-Fr.	8/11/95	0	Franklin, TN/Franklin HS
70	Conner Trent	OL	6-5	306	r-So.	3/29/95	0	Church Hill, TN/Volunteer HS
72	Josh Fannin	OL	6-3	310	Fr.	1/24/96	0	Hoschton, GA/Mill Creek HS
73	Chandler Brewer	OL	6-6	310	Fr.	6/12/97	0	Florence, AL/Florence HS
74	Robert Behanan	OL	6-3	285	r-Fr.	5/13/96	0	Fairfield, OH/Fairfield HS
75	Darius Johnson	OL	6-3	305	r-Sr.	12/3/92	3	Orlando, FL/Dr. Phillips HS
79	DeAndre Ford	OL	6-6	378	Fr.	9/16/97	0	Chicago, IL/Creekside HS
80	Ed Batties	WR	6-0	198	r-Sr.	11/21/91	1	Fresno, TX/Hightower HS/Kilgore College
81	Christian Collis	WR	6-0	211	r-Sr.	8/28/93	3	Opelika, AL/Beauregard HS
82	William Wilson	FB	6-2	242	r-Sr.	9/5/93	2	Memphis, TN/Kirby HS
83	Sean Smith	TE	6-7	243	r-Fr.	4/26/96	0	Summerville, SC/Summerville HS
84	Terry Pettis	TE	6-5	228	r-Jr.	10/26/93	2	Fairburn, GA/Langston Hughes HS
85	Darrius Liggins	DE	6-4	239	r-Fr.	4/29/96	0	Oxford, MS/Oxford HS
86	Rod Ducksworth	WR	6-0	167	Jr.	9/3/93	0	Taylorsville, MS/Taylorsville HS/Jones Co. JC
87	Cody Clark	PK	6-1	177	r-Jr.	3/2/94	2	Watkinsville, GA/North Oconee HS
87	Richie James	WR	5-9	171	r-Fr.	9/5/95	0	Sarasota, FL/Riverview HS
88	Lucas Hamilton	TE	6-5	262	r-So.	3/10/95	0	Lenoir City, TN/Lenoir City HS
89	Tyler Barron	TE	6-4	234	r-Sr.	5/28/93	1	Port Orange, FL/So. Delta HS/Co-Lin CC
90	Patrick Stewart	DT	6-2	266	r-Fr.	4/12/96	0	Monroe, GA/George Walton HS
91	Justin Akins	DL	6-4	257	r-So.	4/11/95	0	Jenkinsburg, GA/Jackson HS
92	Patrick McNeil	DT	6-1	318	r-Sr.	6/8/92	3	Mobile, AL/Davidson HS
93	Malik Manciel	DT	6-3	265	Fr.	2/15/97	0	Detroit, MI/Florence (AL) HS
94	Tyshun Render	DE	6-4	220	Fr.	3/28/97	0	Newnan, GA/Westlake HS
95	Trae Philpots	DE	6-4	240	Fr.	5/7/97	0	Fairburn, GA/Creekside HS
97	Raynard Felton	DT	6-4	278	r-Jr.	1/24/94	1	Jacksonville, FL/Ribault HS
98	Derious Bennett	DT	6-1	307	r-Jr.	9/30/93	2	Columbus, GA/Carver HS
99	Jimal McBride	DT	6-2	319	Jr.	11/30/94	2	Waycross, GA/Ware County HS
99	Matt Bonadies	Р	6-1	195	Fr.	12/23/96	0	Buford, GA/Buford HS
	Kyle Coombes	FB	5-11	206	r-Fr.	7/26/95	0	Mt. Juliet, TN/Wilson Central HS
	Robert Kelley	СВ	5-9	180	r-So.	2/3/95	0	Nashville, TN/Hillsboro HS
	TJ Plymouth	WR	6-0	180	r-Fr.	11/22/95	0	Munford, TN/Munford HS

Completed 21 of 34 attempts for 353 yards and three TDs against Marshall Caught four passes for 59 yards against LA Tech, both career highs QB 301-451 (66.7%) on the season for 3,678 yards with 27 TDs His 3,678 passing yards leads all freshmen nationally Caught two passes for 15 yards in first appearance at WR against WKU Threw a 16-yard TD in his lone passing attempt against Alabama Has broken seven different MT single season passing records Has hauled in eight catches for 102 yards in limited time at receiver Voted Honorable Mention All-C-USA ... 2015 C-USA Freshman of the Year Totaled 2,557 yards passing and 17 TDs on 221-338 passing in 2014 1 Shane Tucker (6-0/204/Jr.) 6 Jordan Parker (6-1/214/Sr.) Gained 57 yards on 12 carries with two touchdownss at UTSA Had 51 yards on 10 carries with one TD at UTSA RB Totaled 142 yards on 14 carries with three TDs vs. Charlotte Leads team with 467 rushing yards on 102 carries in 2015 with 6 TDs Season-high 103 yards at FAU on 25 carries, added a 20-yard reception Has 383 yards on 117 carries in ten games ... missed two games with injury Named Honorable Mention All-C-USA in 2014 ... 2015 Doak Walker candidate Has missed two games due to injury in 2015 Had 486 rushing yards and 351 receiving yards with 12 total TDs in 2014 Has 2,609 career rushing yards, eighth all time at Middle Tennessee 55 Carlos Johnson (6-3/300/r-Fr.) 74 Robert Behanan (6-3/285/r-Fr.) Registered 67 snaps played at UTSA Saw the field for 17 snaps in regular season finale at UTSA LT Career high 92 snaps played in first career start against North Texas Has seen the field on 238 snaps in 2015, earning starts in the last two games Played season high 21 snaps against Charlotte Has played 62 snaps on the season Redshirted his first season at MT in 2014 Took a redshirt year in 2014 54 Jaylen Hunter (6-4/296/r-Sr.) 63 Josh Chester (6-3/300/r-Jr.) In on a season high 87 snaps in 3OT win against Marshall Season high 84 snaps played against Illinois LG Part of offensive line that paved the way for 659 yards vs. Charlotte Part of offensive line that paved the way for 659 yards vs. Charlotte Has played 757 snaps in 11 games this season Has played 543 snaps on the season in 10 games with 5 starts Named to the Rimington Award watch list prior to 2015 season Played in eight games and earned three starts in 2014 Voted First Team All-C-USA in 2015 66 Daniel Stephens (6-2/304/Jr.) 63 Josh Chester (6-3/300/r-Jr.) Saw the field on a season high 87 snaps in 30T win against Marshall Season high 84 snaps played against Illinois Part of offensive line that paved the way for 659 yards vs. Charlotte C Part of offensive line that paved the way for 659 yards vs. Charlotte Has played 898 snaps in 2015 with starts at center and right guard Has played 543 snaps on the season in 10 games with 5 starts His 898 snaps played is second-most on the team Named to the Rimington Award watch list prior to 2015 season 70 Conner Trent (6-5/306/r-So.) 73 Chandler Brewer (6-6/310/Fr.) Part of offensive line that paved the way for 659 yards vs. Charlotte Played 28 snaps against Charlotte, a season high RG Earned first career start vs. Jackson St. and was in on career high 92 snaps Has played 105 snaps in 2015 Has seen action on 810 snaps in his true freshman season Saw action in 11 of 12 contests this season Played in two games as a redshirt freshman in 2014 Has played in all 12 games with 10 starts in 2015 Named to the All-C-USA Freshman Team in 2015 56 Maurquice Shakir (6-3/322/r-Jr.) 65 Hunter Rogers (6-7/328/r-Jr.) Season high 93 snaps came against Marshall Career high 45 snaps came against Illinois Has seen time in all 37 games in his career RT Part of offensive line that paved the way for 659 yards vs. Charlotte Played 92 snaps against JSU in opener, his first appearance as a Blue Raider Has been a fixture on the field goal and extra point units Leads the team with 921 snaps played in 2015 Voted Honorable Mention All-C-USA in 2015 Been in on a total of 180 snaps in 2015 19 Derek Barnes (6-0/180/r-Jr.) 80 Ed Batties (6-0/198/r-Sr.) Had one catch for seven yards at UTSA Hauled in first three catches in his career for 37 yards against Vanderbilt Totaled 13 catches for 175 yards and two TDs at Illinois X 13 catches at Illinois is an MT record and 175 yards is a career high Has 960 receiving yards and 13 receiving TDs on 77 catches in 2015 Has caught a pass in each of the last three and five of the last six contests His 13 receiving TDs are a single season school record Has eight catches for 84 yards in 2015 Voted Second Team All-C-USA in 2015. 87 Richie James (5-9/171/r-Fr.) 13 Demetrius Frazier (5-10/198/r-Jr.) Totaled career high 198 yards on nine catches with two TDs at FAU Hauled in two catches for 2 yards at UTSA H Leads all Div. I freshman with 100 catches in 2015, an MT record Had six catches for 51 yards at LA Tech Has 25 catches for 180 yards and one touchdown in 2015 Leads an Div. Thesimilar with 1,220 receiving yards while adding six Tbs. Voted First Team All-C-USA in 2015 ... Also named to Freshman Had seven catches for 96 yards vs. Memphis in 2014, both career highs Also named to Freshman Team Named a Freshman All-American by USA Today 81 Christian Collis (6-0/211/r-Sr.) 86 Rod Ducksworth (6-0/167/Jr.) Caught two passes for 30 yards at UTSA ■ Had three receptions for 76 yards against FIU, both career highs Z Hauled in two catches for 20 yards and one TD against North Texas Caught two passes vs. Alabama, including his first career TD Has hauled in 12 catches for 159 yards and a TD in 2015 Has missed five games in 2015 due to injury Collected 14 receptions for 168 yards and a touchdown this season Had 851 yards on 50 receptions and seven TDs in 2014 at Jones County JC Has played in 43 games and earned 30 starts as a Raider 84 Terry Pettis (6-5/228/r-Jr.) 88 Lucas Hamilton (6-5/262/r-So.) Had two catches for 27 yards and one touchdown at UTSA First career reception went for a 1-yard TD vs. Jackson St. TE Collected five catches for 126 yards with one TD reception against Marshall Recorded four catches for 167 yards and two TDs against Charlotte Has played in all 12 games in 2015 with two starts Played in nine games in his redshirt freshman campaign ■ Has hauled in 28 receptions for 593 yards and four TDs in 2015 Earned his first career start against WKU in 2014 Has played in all 37 games in his career with 14 starts 87 Cody Clark (6-1/177/r-Jr.) 15 Canon Rooker (5-11/173/r-So.) Has 18 touchbacks in 72 kickoffs this season. Went 2-3, hit career-long 46 yard field goal to beat Marshall in 3OT PK Had five touchbacks in 10 kickoffs against Jackson St. ■ Is 11-15 on the year with only two misses from inside 40 yards ■ Is 144-144 in his career on PATs and holds MT record for consecutive made PATs Sat out 2014 with an injury Tied MT single game record for PATs made vs. JSU and again vs. Charlotte Had 23 touchbacks in 70 kickoffs in 2013 87 Richie James (5-9/171/r-Fr.) 80 Ed Batties (6-0/198/r-Sr.) Has only one kick return for 18 yards in 2015 Returned two kickoffs for 72 yards at UTSA KR Lone return came against Illinois in September Has nine kick returns for 193 yards on the season Leads the team in all-purpose yards with 1,323 Voted First Team All-C-USA in 2015 ... Also named to Freshman Team Second on the team in all-purpose yards with 1,222 Returned four kicks for 95 yards in 2014 Named a Freshman All-American by USA Today Voted Second Team All-C-USA in 2015

RADIO/TV CHART


12 Brent Stockstill (6-0/200/r-Fr.)

OFFENSIVE 2-DEEP THUMBNAILS

2 Austin Grammer (6-2/204/r-Jr.)

Khuil)/TV CHAR			DEFENSIVE 2-DEEP THUMBNF
	0	49 Steven Rhodes (6-3/248/Jr.)		11 Peter Bailey (6-4/252/Jr.)
LE	S	 Totaled three tackles, two TFLs, two sacks and a QB hurry at UTSA Recorded five tackles, all solo, against Marshall Had four tackles, one TFL, a forced fumble and a fumble recovery vs. Charlotte Leads the team with seven QB hurries and leads all lineman with 32 tackles 		 Had one tackle against North Texas Recorded two tackles against Jackson St. in debut as Blue Raider Earned First Team All-State honors in 2014 at Hinds CC Collected 61 tackles, seven TFLs, 6.5 sacks and a forced fumble in 2014
		92 Patrick McNeil (6-1/318/r-Sr.)		99 Jimal McBride (6-2/319/Jr.)
LT	1 AND	 Recorded four tackles in season finale at UTSA Has 13 tackles, one TFL, one sack and three QB hurries in 2015 Named Honorable Mention All-C-USA in 2014 and 2015 Has 36 starts across last three seasons, missing only one game in 2014 		 Recorded one tackle in season finale at UTSA Recorded three tackles in back-to-back games vs. FIU and LA Tech Has 11 tackles and two QB hurries in 2015 Has played in all 12 games in his junior campaign
		51 Shaquille Huff (6-1/318/r-Jr.)		97 Raynard Felton (6-4/278/r-Jr.)
RT	200	 Had three tackles, one for loss, a QB hurry and a forced fumble at UTSA Led all lineman vs. FIU with four tackles, two for loss, with one sack Recorded two tackles in opener against Jackson St., both for loss Credited with 21 tackles, six TFLs, one sack and three hurries in 2015 		 Totaled three tackles and half of a TFL against NT Had three total tackles and forced a fumble against WKU Recorded three tackles, one TFL and a pass breakup against Charlotte Has 24 tackles, 3.5 TFLs, two breakups and a forced fumble in 2015
	-	59 Chris Hale (6-4/266/r-Jr.)		91 Justin Akins (6-4/257/r-So.)
RE		 Totaled threee tackles and forced a fumble against North Texas Recorded seven tackles, two TFLs and a sack against Marshall Totaled six tackles, one for loss against Alabama Leading all linemen in TFLs (6.5) and sacks (4) in 2015 	(H-3Q)	 Recorded career-high three tackles against North Texas Credited with his first career QB hurry against FIU Had a sack in his first career action against Jackson State Has tallied 11 tackles, two TFLs, 1.5 sacks and a QBH in his debut season
	-	8 Trey Wafford (5-10/203/Sr.)		31 DJ Sanders (6-0/213/So.)
SAM		 Recorded three tackles, one for loss, at UTSA Led the team in tackles (9) and TFLs (2) against North Texas Totaled nine tackles and a sack at Illinois Sixth on the team with 48 tackles in 2015 	Bee	 Collected four tackles at UTSA to run his season total to 39 Totaled a career-high six tackles against Marshall Recorded five total tackles against Alabama Returned his second career interception 75 yards for a TD vs. Jackson St.
		24 Cavellis Luckett (6-0/241/Sr.)		30 Darius Harris (6-2/224/r-Fr.)
MIKE		 Recorded two tackles and a QB hurry against UTSA 10 tackles led MT at FAU, added 2 TFLs, half a sack, a QBH and a breakup Led MT with six tackles vs. Jackson St., one of which was a TFL Third on the team with 65 tackles in 2015 with five for loss Voted Honorable Mention All-C-USA in 2015 		 Had five tackles against UTSA, bringing his 2015 total to 40 Recorded seven tackles for the second straight game at WKU Third on the team with seven tackles against Vanderbilt Had a 42-yard interception return for touchdown vs. Charlotte Named to the All-C-USA Freshman Team in 2015
		38 T.T. Barber (6-1/233/Sr.)		39 James Roberson (6-0/218/r-Sr.)
WILL		 Had six tackles in each of the last two games vs. North Texas and UTSA Totaled 13 tackles, three for loss, against Marshall while adding an INT Leads MT in tackles (93) and TFLs (11.5) through 12 games Voted First Team All-C-USA in 2015Rotary Lombardi Award candidate Led MT last two seasons with 72 tackles in 2014 and 119 in 2013 		 Credited with one tackle at UTSA, giving him 18 on the season Had season high four tackles at Illinois Recorded two tackles and half a sack against Jackson St. Has played in all 49 games in his career with 3 starts
		21 Jamarcus Howard (6-0/182/Sr.)		9 Jeremy Cutrer (6-2/170/Jr.)
RC	S	 Made a season high seven tackles at UTSA and added a pass breakup Recorded five tackles, an interception and a pass breakup against FAU Intercepted a pass at WKU, the first WKU QB Doughty has thrown in 2015 Returned a blocked field goal for a TD against Jackson St. 		 Had three tackles, two pass breakups, and a blocked FG against Marshall Had two interceptions, two pass breakups and a fumble recovery vs. Charlotte Tied for team lead with 8 tackles, added 77-yard INT return vs. Alabama Had one tackle, two pass breakups, a QB hurry and a FG block in MT debut Voted Second Team All-C-USA in 2015
		20 Kevin Byard (5-11/215/r-Sr.)		2 Alex Dale (5-10/192/r-Jr.)
FS		 Recorded eight tackles and an interception at UTSA Caught 18th career interception vs North Texas, an MT record Fourth on the team with 61 tackles on the year Made 39th consecutive start at Alabama, an MT record Voted First Team All-C-USA in 2015Thorpe Award candidate 	Y	 Had two tackles and a 34-yard INT return TD at UTSA, his first career TD Forced a fumble against FIU and added a tackle Caught his first career interception against Vanderbilt Has 20 total tackles, one sack, one INT and three forced fumbles in 2015
		42 Xavier Walker (6-4/208/Sr.)		22 Quay Watt (6-0/204/r-Sr.)
SS		 Recorded four tackles against North Texas, bringing his 2015 total to 26 Totaled five tackles and two pass breakups against Marshall Recorded four tackles and a pass breakup against Alabama Played in 33 games in his three-year career with 30 starts 		 Recorded three tackles in regular season finale at UTSA Totaled nine tackles and two pass breakups against Marshall Recorded team best and career high 10 total tackles against WKU Second on the team with 66 tackles in 2015 and has three pass breakups
		47 Michael Minter (6-0/184/r-So.)		28 Dontavious Heard (6-1/196/Jr.)
LC		 Recorded seven tackles, one for loss, and a pass breakup against NT Shattered previous best of seven with team-high 16 tackles against Marshall One of his 16 tackles was for loss and he added three pass breakups Tied for team lead with eight tackles vs. Vandy and added a forced fumble Fifth on the team in 2015 with 50 tackles in just 10 games 	Sec. Sec. Sec. Sec. Sec. Sec. Sec. Sec.	 Recorded three tackles against North Texas, giving him 19 in 2015 Had two tackles and a pass breakup at LA Tech Totaled five tackles, one for loss, and a QB hurry against Alabama Registered 32 tackles and nine pass breakups at Phoenix College in 2014
		99 Matt Bonadies (6-1/195/Fr.)		43 Trevor Owens (6-2/205/Fr.)
Р	C	 Punted six times for an average of 40.0 yards against FAU Had six punts averaging 44.7 yards at LT, including career long 53 yarder Had four punts for an average of 42.3 yards in against FIU Took over starting job before FIU and averages 40.6 yards per punt 		 Punted seven times for an average of 45.6 yards at Illinois Recorded career long punt of 68 yards at Illinois Had seven punts averaging 41.1 yards at Alabama Averaging 36.2 yards per punt on the season
		80 Ed Batties (6-0/198/r-Sr.)		87 Richie James (5-9/171/r-Fr.)
PR		 Has returned 17 punts for 69 yards in 2015 Second on the team in all-purpose yards with 1,222 Averaged 8.6 yards per punt return last season, 32nd nationally Returned a punt 61 yards for a touchdown in last year's season opener Voted Second Team All-C-USA in 2015 		 Has not returned a punt yet in 2015 Leads the team in all-purpose yards with 1,323 Voted First Team All-C-USA in 2015 Also named to Freshman Team Named a Freshman All-American by USA Today

go**blue**raiders.com



PLAYER BIOS



Honors: 2015 – Earned the Dr. James E. Walker Junior Academic Award following spring drills.

2015: Played in 10 games and earned two starts ... Saw action in 239 snaps during the year, including a season-high 71 against North Texas ... Was integral in the Blue Raider offense setting single-season records in total offense and passin g yards and helping produce the first 3,000-yard passer and 1,000-yard receiver combo in school history.

2014: Played in 12 games and made four starts ... Was in on 400 total snaps, including a season-high 72 against UAB ... Made his first collegiate start in win over ODU, then also got starts in consecutive games against Marshall, UAB and BYU.

Copiah-Lincoln: Enrolled at Middle Tennessee in January 2014 ... Helped Copiah-Lincoln to a 7-2 record in 2013 as the offense averaged 33.3 points and 430.2 yards ... Started all nine games ... Named MACJC Second Team All-State ... Played in the MACJC All-Star game ... Team averaged 31.4 points in 2012 in going 9-3.

High School: Played at South Delta High School where he had 43 tackles and eight sacks as a senior and 82 stops and 11 sacks as a junior ... Started every game at South Delta and earned all-district honors ... Voted Best Lineman his senior year and Best Offensive Lineman his junior and senior seasons.

Personal: David Jerome Adams ... Parents: Lindzey and Vera Adams ... Born: 10/17/93 ... Major: Liberal Studies.



r-Sophomore / Defensive Line / 6-4 / 257 Jenkinsburg, GA (Jackson HS)

2015: Saw action in all 12 games ... Enters bowl game with 11 total tackles, including 2.0 TFLs and 1.5 sacks ... Played 186 total snaps, including a season-high 25 at LA Tech ... Collected his first career sack in season opener against Jackson State ... Added two stops at LA Tech ... Registered three stops in win over North Texas.

2014: Sat out due to NCAA transfer rules and will be eligible in 2015.

2013: Took a redshirt year at Georgia Tech before transferring to Middle Tennessee.

High School: Played four seasons for coach Mike Parris at Jackson High School ... Served two years as a team captain ... A two-time all-state selection ... Recorded a personal best four sacks in one game against Drew HS ... Named to the Prepstar All-Southeast Region Team ... Ranked as the state's No. 78 prospect overall by Rivals ... Had more than 20 Division I offers.

Personal: Justin David Akins ... Parents: David Akins and Sherry Whitaker... Born: 4/11/95 ... Has two siblings -- Dillon Whitaker and Zion Akins ... Major: Liberal Studies.

CAREER STATISTICS												
Tackles	; G	UA	Α	Total	TFL	Yds	QBS	YDS	PD	FF	FR	Blk
2015	12	6	5	11	2.0	12	1.5	11	0	0	0	0



Freshman **/** Running Back **/** 5-10 **/** 174 Pacolet, SC (Broome HS)

2015: Played in nine games and had one start ... Ranks third on the team in rushing with 378 yards on 83 carries to go with four touchdowns ... Played 192 total snaps with 146 coming against FIU, LA Tech and Marshall ... Missed the Jackson State and Alabama games with an injury ... In his first collegiate game, Anderson rushed 12 times for 66 yards and a touchdown in win over Charlotte ... Had five carries for 22 yards at WKU ... Rushed 29 times for 144 yards and three touchdowns in win over FIU ... Led the team with 101 yards rushing on 25 carries in win over Marshall ... Did not play at UTSA due to an injury.

High School: Lettered in football, basketball, and track at Broome High School ... Named the Region 3-AAA Player of the Year in 2014 while also earning all-state honors ... Voted the team's Offensive Player of the Year as a senior ... Was among the state's rushing leaders with over 2,100 yards and 28 touchdowns (10.7 yards a carry) ... Named the Spartanburg Herald Journal and the WSPA Channel 7 Player of the Week against Chester High School when he returned a punt for a touchdown and rushed for 349 yards and six touchdowns ... Crowned the state long jump champion in 2014 ... Was all-state in track in 2013 and 2014 while earning all-region honors in 2012, 2013, and 2014 ... Played football for Coach Jett Turner.

Personal: Desmond Ronnell Anderson ... Parents: Demetrius and Anita Anderson ... Born: 4/28/97 ... Cousin Charone Peake is a wide receiver at Clemson ... Major: Undecided.

CAREER STATISTICS												
Rushing	G	Att	Yds	TD	Lg	Avg/C	Avg/G					
2015	9	83	378	4	20	4.6	42.0					
Receiving	G	Rec	Yds	TD	Lg	Rec/G	Avg/C	Avg/G				
2015	9	1	42	0	42	0.1	42.0	4.7				



#91

r-Senior / Defensive End / 6-1 / 244 Port a Prince, Haiti (Antioch HS)

Honors: 2013 – Earned Most Improved Defensive Lineman Award following spring drills ... 2012 – Earned Named the Most Improved Defensive Lineman at the conclusion of spring drills.

2015: Saw action in all 12 games and had one start ... Enters bowl game with 18 tackles, including 2.0 TFLs and two hurries ... Ranked third among linemen with 469 snaps played, including a season-high 58 against Marshall ... Missed spring drills while recovering from an injury ... Had 2.5 tackles against Vanderbilt ... Turned in four stops, including a TFL and a quarterback hurry at WKU ... Had three tackles, including a TFL at LA Tech ... Collected two stops at UTSA.

2014: Played in nine games and had seven starts ... Finished year with 14 tackles, including a TFL and a half sack ... Played 394 total snaps, including a season-best 63 at Marshall ... Turned in four tackles in win over WKU (3 solos) ... Had a half sack at ODU ... Credited with five stops at Marshall ... Suffered a knee injury against BYU and was lost for the season.

2013: Played in all 13 games and earned 12 starts ... Ranked tied for 12th on the team with a career-best 30 stops ... Led team with four hurries to go with 2.0 sacks ... His 592 snaps played led the defensive line ... Played 50 or more snaps four times, including a season-high 60 against North Texas and Marshall ... Played on the field goal block team ... Turned in four tackles at UNC (3 solos) ... Had three solo stops in win over Memphis, including a sack ... Registered three tackles, including

a sack in win over FIU ... Had a career-high nine tackles in bowl game against Navy.

2012: Played in all 12 games ... Finished year with eight tackles, including 1.5 TFLs and a quarterback hurry ... Was in on 263 total snaps ... Registered two solo stops at Georgia Tech ... Had a TFL against Mississippi State ... Credited with a hurry and an assisted TFL vs USA ... Had two stops against Troy while playing a season-best 34 snaps.

2011: Took a redshirt year.

High School: A three-star recruit by ESPN and Rivals.com ... Named second team all-mid-state by the Tennessean and was the district Defensive MVP his senior year ... Named preseason all-state in 2010 by Murphy Fair ... As a senior, he posted 57 tackles, 14 TFLs, 5.5 sacks, four forced fumbles and an interception while adding three receptions as a tight end ... As a junior he tallied 40 stops, 14 TFLs, 12 sacks, and two forced fumbles ... Played for Coach Mike Woodward.

Personal: Alexandro Antoine ... Parents: Innocent and Creda Antoine ... Born: 10/26/92 ... Major: Liberal Studies.

CAREER STATISTICS Tackles G UA Α Total TFL Yds QBS YDS PD FF FR Blk 2012 2 12 5 3 8 1.5 Ο 0 0 0 Ο 0 2013 13 15 15 30 2.0 20 2.0 20 0 0 0 0 2014 9 9 5 14 1.0 5 0.5 4 0 0 0 0 2015 12 9 9 18 2.0 4 0 0 0 0 0 0 Total 46 38 32 70 6.5 31 2.5 24 0 0 0 0



PETER BAILEY

Junior **/** Defensive End **/** 6-4 **/** 252 Kissimmee, FL (Hinds CC)

2015: Played in 11 games ... Enters bowl game with seven total tackles ... Was in on 161 total snaps, including a season-high 24 against FIU ... Had two stops in opening win over Jackson State.

Hinds CC: Rated a three-star recruit by 247Sports ... Earned first team all-state honors after collecting 61 tackles, seven TFLs, 6.5 sacks and a forced fumble in 2014 ... As a freshman he turned in 38 tackles, including two sacks, nine TFLs and a forced fumble ... Named to Who's Who among student's in American Community and Junior Colleges.

High School: Played at Osceola High School.

Personal: Peter A. Bailey ... Parents: Peter Bailey Sr. and Kimberly Cone ... Born: 12/17/93 ... Major: Liberal Studies.

CAREER STATISTICS Tackles G UA Α Total TFL Yds QBS YDS PD FF FR Blk 2015 11 3 4 7 Ο 0 Ο Ο 0 0 0 0



2015: Honors: 2015 – Voted First Team All-C-USA ... Named TSWA Player of the Week on Sept. 29 ... Voted Preseason First Team All-C-USA ... Named to Rotary Lombardi Award Watch List ... 2014 – Named Second Team All-C-USA ... Voted Preseason First Team All-C-USA ... Named to the Lombardi Watch List ... 2013 – Named Team MVP by the Armed Forces Bowl media ... Voted First Team All-C-USA ... Named C-USA Defensive Player of the Week on Oct. 2 ... Earned Most Improved Strength Training Award for linebackers following spring drills ... 2012 – Named the TSWA Defensive Player of the Week on Oct. 2 ... Voted to the SBC All-Freshman Team as selected by the writers.

CAREER: Ranks 4th all-time in total tackles and 4th in tackles for loss.

2015: Played and started all 12 games ... Enters bowl game with a team-best 40 straight starts, while leading the team in tackles with 89 ... Also leads team in TFLs with 11.5 and 4.0 sacks to go with three pass breakups and four hurries ... Missed spring drills while recovering from an injury ... Added a sack and a hurry against Jackson State ... Collected seven stops, including a TFL at Alabama ... Led the team with six solo tackles against Charlotte ... Turned in 14 tackles, including a sack, two TFLs and a pass breakup at Illinois ... Had a sack against Vanderbilt ... Collected six tackles and a fumble recovery at WKU ... Added six tackles and a pass breakup against FIU ... Led team with nine tackles, including a sack at LA Tech ... Notched 13 tackles, including 3.0 TFLs, and an interception against Marshall ... Collected nine tackles, including 2.0 TFLs in win over FAU.

2014: Played and started all 12 games ... Paced all linebackers with 734 snaps played, including 96 against WKU and 83 each versus Memphis and Southern Miss ... Led the team in tackles with 72, including 7.5 TFLs, a sack, two interceptions and two forced fumbles ... Had two TFLs in limited action against Savannah State ... Turned in a game-high 14 tackles at Minnesota ... Had nine stops in win over WKU (7 solos) ... Credited with nine tackles, including two TFLs against Memphis ... Collected his first interception of the season against ODU to go with a hurry

... Had six solo stops and a forced fumble in win over USM ... Credited with eight tackles, including a sack, 1.5 TFLs and an interception against UAB ... Had six stops to go with a TFL and a forced fumble at FIU ... Turned in five tackles, including a TFL in win over FAU.

2013: Started all 13 games ... Led the team with 119 total tackles, including a team-best 11.5 TFLs and 3.0 sacks (ranked 35th nationally in total tackles and 21st in solo stops) ... Also had three interceptions, three hurries, three forced fumbles, two pass breakups and three fumble recoveries (ranked 9th nationally) ... His 908 snaps played led all linebackers ... Played 104 total snaps against ECU and was on the field for 80 or more five times ... Led team with nine tackles, two TFLs and a hurry in win over WCU ... Also led team with nine stops at UNC ... Registered 12 tackles to go with an interception, sack, forced fumble and a pass breakup in win over Memphis ... Added a team-high 14 tackles in win at FAU ... Turned in a career-best 15 tackles to go with a sack and forced fumble at BYU ... Had 10 stops against ECU ... Collected seven tackles, including two TFLs, a sack and an interception at North Texas ... Turned in a game-high 14 tackles in win over Marshall, including 10 solos ... Led team with nine stops at UAB ... Had four tackles, including a TFL and returned an interception 24 yards for a touchdown at USM ... Collected five stops, including two TFLs and a fumble recovery against UTEP ... Recovered a bowl record two fumbles, forced a fumble and collected seven tackles against Navy in Armed Forces Bowl.

2012: Played in nine games and earned six starts ... Ended year with 43 stops, including 3.5 TFLs, an interception, a forced fumble and a hurry ... Was in on 338 total snaps ... Made his first collegiate start against Memphis and had four stops ... Turned in a career-best 11 tackles, including 10 solos to go with two TFLs and a forced fumble in win over Georgia Tech ... Had a TFL and a hurry against ULM ... Did not play against FIU, Mississippi State or North Texas due to a shoulder injury ... Came back at WKU and had two stops in 34 snaps ... Registered his first career interception in win at USA ... Shared team lead with eight tackles in win over Troy.

High School: Earned honorable mention all-state honors while garnering all-region accolades ... Also tabbed the Region 1-A Defensive Player of the Year in 2011 ... Voted the Offensive Player of the Game at the Georgia-Florida Border Wars All-Star game after throwing for a touchdown and scoring a touchdown (took snaps at QB, LB, and RB) ... Also named the South's most valuable player in the Georgia North-South All Star Football Classic ... Averaged more than 90 tackles a season for three years in a row ... Was vice president of the senior class and a member of the FCA ... Played for Coach Frank Killingsworth.

Personal: Trevonti Terrell Barber ... Parents: Tony Barber and Brenda Barber ... Born: 6/1/94 ... Major: Liberal Studies.

	CAREER STATISTICS													
Tackles	s G	UA	Α	Total	TFL	Yds	QBS	YDS	PD	FF	FR	INT		
2012	9	28	15	43	3.5	7	0	0	0	1	0	1-0		
2013	13	73	46	119	11.5	45	3.0	16	5	3	3	3-55		
2014	12	50	22	72	7.5	20	1.0	2	1	2	0	2-22		
2015	12	62	27	89	11.5	52	4.0	35	3	0	1	1-0		
Total	46	213	110	323	34.0	124	8.0	53	9	6	4	7-77		



Honors: Earned the "Grinder Award" for receivers following 2015 spring drills.

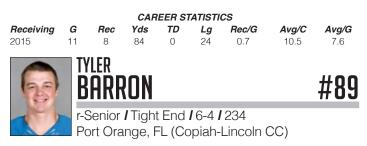
2015: Played in 11 games and earned two starts ... Enters bowl game with eight receptions for 84 yards ... Hauled in three passes for 37 yards against Vanderbilt ... Made his first collegiate start at WKU ... Had one catch in win over FIU and one at LA Tech ... Added a 19-yard reception against North Texas.

2014: Walked on to Middle Tennessee.

2013: Attended Cumberland University where he was on the football roster but did not compete in any games.

High School: Lettered in football, basketball and track at Calvary Christian High School in Clearwater, FL ... Earned all-conference honors in football and basketball, and was an all-state pick in track.

Personal: Derek Darnell Barnes ... Parents: Adolphus Barnes and Amy Coburn ... Born: 10/28/94 ... Major: Leisure Sport & Tourism.



2015: Played in six games and had one start ... Saw action in 94 total snaps ... Was lost for the season following the WKU game with an injury ... Missed spring drills while recovering from an injury ... Had one catch at Alabama.

2014: Played in 10 games ... Finished with four catches for 50 yards ... Played 188 total snaps, including a season-high 37 against UTEP to lead all tight ends ... Missed the WKU and Memphis games with a concussion ... Had a 14-yard reception at Marshall which was the first of his career ... Added a reception against BYU and had a 13-yard grab at FIU ... Pulled in a 12-yard catch at UTEP.

Snow College: Enrolled at Middle Tennessee in January 2014 ... Finished with 34 receptions for 388 yards and two touchdowns in 2013 ... Was the team's second-leading receiver ... Named to Preseason Watch List for tight ends prior to 2013 season.

High School: Lettered in football, basketball, and weightlifting at Warner Christian High School ... Earned all-county and all-area honors from the Orlando Sentinel his senior year as team finished runner-up in the Florida Class 1B State Championship ... Also tabbed honorable mention all-state as a quarterback.

Personal: Tyler James Barron ... Parent: Lori Berfield ... Born: 5/28/93 ... Major: Liberal Studies.

CAREER STATISTICS												
Receiving	G	Rec	Yds	TD	Lg	Rec/G	Avg/C	Avg/G				
2014	10	4	50	0	14	0.4	12.5	5.0				
2015	6	1	1	0	1	0.2	1.0	0.2				
Total	16	5	51	0	14	0.3	10.2	3.2				



r-Senior **/** Wide Receiver **/** 6-0 **/** 198 Fresno, TX (Kilgore College)

Honors: 2015 – Voted Second Team All-C-USA ... Named to the Biletnikoff Award Watch List.

2015: Played and started in all 12 games ... Enters the bowl game with a career-best 77 receptions for a personal-high 960 yards and a school record 13 touchdowns ... Had four 100-yard receiving games and hauled in eight or more catches five times ... Led team with eight receptions for 123 yards and two touchdowns in win over Jackson State ... Hauled in five passes for 120 yards and a school record tying three touchdowns against Charlotte ... Set a new school record with 13 catches at Illinois for 175 yards and two scores ... Registered 10 receptions for 82 yards and a touchdown at WKU ... Registered nine grabs for 111 yards and two touchdowns at LA Tech ... Had four catches for 88 yards and a touchdown against North Texas ... Had six catches for 82 yards at UTSA.

2014: Played in all 12 games and had 11 starts ... Paced the team in receptions with 45 for 474 yards and three touchdowns ... Had an 8.6 yard punt return average to rank 32nd nationally ... His 698 snaps played led all receivers ... Was second on the team with 11 plays of 20 or more yards ... Led team with four grabs in his first collegiate game against Savannah State to go along with a 61-yard punt return for a touchdown ... Also led the team with seven receptions at Minnesota ... Hauled in the game-winning touchdown catch in the third overtime against WKU from 25 yards ... Had seven receptions for 48 yards in win at ODU ... Had five grabs vs USM ... Reeled in a career-high eight passes for 110 yards and two touchdowns against FIU ... Registered his second straight eight-catch game in win over FAU.

2013: Took a redshirt year.

Kilgore College: Named a second team NJCAA All-American in 2012 while also garnering all-conference honors ... Led team with 67 receptions for 976 yards and 11 touchdowns as a sophomore ... Ranked 9th in NJCAA in receiving yards per game and 7th in touchdowns ... Hauled in nine catches for 93 yards and a score his freshman season.

High School: Played at Hightower High School where he lettered in football and basketball ... Earned all-district and all-area honors as a junior and senior ... As a senior, he had 15 touchdown receptions and four more on the ground.

Personal: Ed'Marques Marquell Batties ... Parents: Eddie and Patricia Batties ... Born: 11/21/91 ... Major: Liberal Studies.

CAREER STATISTICS											
Receiving	G	Rec	Yds	TD	Lg	Rec/G	Avg/C	Avg/G			
2014	12	45	474	3	37	3.8	10.5	39.5			
2015	12	77	960	13	59	6.4	12.5	80.0			
Total	24	122	1434	16	59	5.1	11.8	59.8			



2015: Played in three games and was in on seven snaps.

2014: A walk-on who took a redshirt year.

Prior to MT: Signed with Navy out of high school and spent one year at the Naval Academy Prep School in Newport, R.I. ... Signed with UTC where he redshirted in 2012.

High School: Two-star defensive back according to Rivals.com ... 2011 graduate of Brentwood Academy in Brentwood, Tenn. ... Played for head coach Ralph Potter ... Led the Eagles to a 10-3 record as a senior ... Made the Tennessean Dream Team ... Posted 73 tackles and an INT as a senior ... Made the Dean's List and the Honor Roll ... Also competed in track & field.

Personal: William Cordez Beaird ... Parent: Evaline Beaird ... Born: 11/6/92 ... Major: Liberal Studies.



. INAN

r-Freshman / Offensive Line / 6-3 / 285 Fairfield, OH (Fairfield HS)

2015: Played in six games with most of his time coming on special teams ... Saw action in 62 total snaps, including a season-best 21 vs Charlotte.

2014: Took a redshirt year.

High School: Three-star recruit by Scout.com ... Led Fairfield High School to a 9-1 mark his senior year and a trip to the playoffs for the first time in eight years ... Voted second team all-Southwest District in 2013 while also garnering all-area accolades ... Also first team all-city, all-conference, and region 15 team member ... Ranked as the 30th best lineman prospect by the Rivals Camp Series in summer 2013 ... Named to 2013 Preseason All-Tri-State Football Third Team ... A member of the Captains Council, the J. Kyle Braid Leadership Foundation, and the Fairfield safe and drug free coalition ... Played for coach Jason Krause.

Personal: Robert Edward Behanan Jr ... Parent: Kerri Behanan ... Born: 5/13/96 ... Major: Undecided.



JLIIILII r-Junior / Defensive Tackle / 6-1 / 307 #98

Columbus, GA (Carver HS)

2015: Played in nine games ... Enters bowl game with 10 tackles and two hurries ... Received 206 total snaps with a season-best 31 at Illinois ... Had five tackles at Illinois ... Missed the WKU, FIU and LA Tech games with an injury ... Collected two tackles and a hurry against Marshall ... Also had two stops at FAU.

2014: Played in 10 games ... Finished with seven tackles and a half TFL ... Had one stop in win over WKU and against Marshall, FIU and FAU ... Added two tackles against UAB ... Played 210 total snaps, including a season-high of 30 against WKU.

2013: Played in 11 games and was in on 156 total snaps ... Has 10 total tackles on the season and two hurries ... Turned in two tackles at UNC and FAU ... Played a season-high 23 snaps against FAU ... Also had two assisted stops against FIU ... Credited with a hurry at Southern Miss.

2012: Took a redshirt year.

High School: Lettered in football and track at Carver High School ... Earned all-state honors in 2010 and 2011 and was a member of the Georgia Top 125 ... Was all-region in 2010 and 2011 while garnering allcity honors three years in a row ... Finished with 65 solo tackles, 15 TFLs, and 13 sacks in 2011 ... Added a record 20 TFLs as a junior.

Personal: Derious Emanuel Bennett ... Parent: Denise Bennett ... Born: 9/30/93 ... Major: Liberal Studies.

CAREER STATISTICS												
Tackles	s G	UA	Α	Total	TFL	Yds	QBS	YDS	PD	FF	FR	Blk
2013	11	5	5	10	0	0	0	0	0	0	0	0
2014	10	4	3	7	0.5	1	0	0	0	0	0	0
2015	9	4	6	10	0	0	0	0	0	0	0	0
Total	30	13	14	27	0.5	1	0	0	0	0	0	0



r-Sophomore **/** Safety **/** 6-0 **/** 193 Tampa, FL (Freedom HS)

2015: Played in four games ... Enters bowl game with five total tackles ... Played 28 total snaps ... Had a tackle in win over Jackson State ... Missed the Alabama and Charlotte games with an injury ... Registered three stops in win over North Texas.

2014: Did not play in any games.

2013: Took a redshirt year.

High School: Lettered in football and lacrosse at Freedom High School ... Turned in 75 tackles, eight sacks, two interceptions, 11 pass breakups, and three fumble recoveries his senior year.

Personal: Richard Oakley Bisaccia ... Parents: Rich and Jeannie Bisaccia ... Born: 7/21/94 ... Major: Leisure Sport & Tourism ... Father Rich is the special teams coach for the Dallas Cowboys.

Tackles 2015	G 4		A 1	Total	TFL		 	PD 0	FF 0	FR 0	INT 0
6	No.	MA B	ITT ON	IAD	IES					#	;99
	5			man / d, GA			195				

2015: Played in seven games ... Led team with a 40.6-yard average, including a long of 53 yards ... Also had eight punts downed inside the 20 ... Had a 38-yard punt that was downed inside the 20 in win over Jackson State ... Earned his first career start against FIU and averaged 42.4 yards on four punts ... Had a 44.7-yard average on six punts at LA Tech and put two inside the 20 ... Averaged 40 yards a punt in a driving rain storm at FAU and placed three inside the 20-yard line.

High School: A three-year starter for Buford High School where he was part of three straight state championships ... 2014 Class AAA first team all-state ... Owns the school scoring record, longest made field goal (48) and best average kickoff yardage ... Selected as one of two kickers for the 2013 Georgia Rising Seniors Junior Bowl, recognized as 2012 Region Specialist of the Year, 1st Team All Region, 2013 2nd Team All-State, Gwinnett All-County Team Kicker, Class AAA 1st Team Offense Kicker in the State of Georgia, National Kickoff Champion Class of 2015 (Chris Sailer), Georgia Nike Camp Kickoff Champion (Chris Sailer), Georgia Nike Camp Finalist (Chris Sailer), 2013 Vegas Event Last Man Standing Field Goal Champion Class of 2015 (Chris Sailer), and 1st Place Punter Class of 2015 (Kornblue Kicki ng) ... As a senior he made 5 of 7 field goals, had a punting average of 47.8 yards and 88 percent of his kickoffs were touchbacks ... Hit a 43-yard field goal to help Buford win the 2012 state championship over St. Pius, and hit a 48 and 42-yard field goal in the third round of the playoffs that season ... Also lettered in soccer at Buford ... Played football for Coach Jess Simpson.

Personal: Matthew Gregory Bonadies ... Parents: Gregory and Debbie Bonadies ... Born: 12/23/96 ... Major: Undecided.

	CAREER STATISTICS												
Punting	G	No.	Yards	Lg	Avg	FC	+50	In20					
2015	7	26	1056	53	40.6	4	2	8					





#73

#16

Freshman / Offensive Line / 6-6 / 310 Florence, AL (Florence HS)

Honors: 2015 - Named to the All-C-USA Freshman Team.

2015: Played in all 12 games and had 10 starts (4 at tackle, 6 at guard) ... Ranks third among linemen with 810 snaps played, including a season-best 92 against Jackson State ... Was integral in the Blue Raider offense setting single-season records in total offense and passing yards and helping produce the first 3,000-yard passer and 1,000-yard receiver combo in school history.

High School: A three-year letterman and starter in football ... Helped lead Florence High School to an 11-3 record and a spot in the semifinals of the state championship his senior year while earning second team all-state honors by the ASWA ... Was also first team all-region in 6A ... Earned honorable mention all-state recognition as a junior ... Garnered first team all-region and all-county honors in 2012 and 2013 ... Played for Coach Jason Wallace.

Personal: Chandler Wade Brewer ... Parent: Darrell and Sue Anne Brewer ... Born: 6/12/97 ... Major: Undecided.



KHALIL BROOKS

Freshman / Cornerback / 5-11 / 190 Atlanta, GA (Benjamin E. Mays HS)

2015: Took a redshirt year.

High School: Lettered in football and track at Benjamin E. Mays High School ... Earned first team all-region honors as a senior after registering 92 tackles, three interceptions, two forced fumbles and two fumble recoveries ... Had 76 tackles as a junior on way to earning second team all-region honors ... Was a state participant in the 4x100 in track ... Member of the Beta Club, National Honor Society and Top 10 Percent.

Personal: Khalil Hasaan Brooks ... Parent: Mary Brooks ... Born: 7/7/97 ... Major: Undecided.



r-Junior / Safety / 6-1 / 178

Donalsonville, GA (Seminole County Middle HS)

Honors: 2014 – Named team's most improved safety following spring practice.

2015: Played in nine games ... Enters bowl game with 13 tackles and was second on the team in special teams tackles with 12 ... Saw action in 178 total snaps ... Was credited with four stops at Illinois ... Had two tackles at LA Tech ... Collected two tackles in win over North Texas.

2014: Played in all 12 games ... Finished with a career-high 24 tackles to go with two pass breakups ... Saw action in 358 total snaps, including a season-high 67 against WKU ... Had two stops and a pass breakup against Savannah State ... Registered five tackles, including four solos in win over WKU ... Added a pass breakup at Memphis ... Led the team in tackles at ODU with seven ... Collected three tackles against Marshall ... Had two stops in wins over UAB and FAU.

2013: Played in all 13 games and earned one start ... Had 17 total tackles to go with two pass breakups, a fumble recovery and a blocked kick ... Played 389 snaps on the season, including a season-high 63 against

Marshall (201 total snaps on special teams) ... Tied for third on the team with five special teams tackles ... Credited with a fumble recovery at FAU ... Had four total tackles at BYU ... Turned in five stops at North Texas ... Made his first career start at safety against Marshall and responded with five tackle and two pass breakups ... Also recorded his first career blocked punt which he also picked up for a touchdown in the win over the Herd.

2012: Took a redshirt year.

High School: Listed as the 44th best player in state of Georgia by 247sports.com ... Led Seminole County to an 11-2 record in 2011 and a trip to the state quarterfinals by registering a school record 1,805 rushing yards (ranked ninth in state) and 33 touchdowns ... Named to the Atlanta Journal Constitution and the Associated Press All-State first team (chosen as a running back by the AP and a defensive back by the AJC) ... Voted the Region 1-A Offensive Player of the Year and the Albany Herald Player of the Year ... Named to the Dothan Eagle Fantastic 12 ... Rushed for 270 yards on 23 carries in 2011 state first round game ... Only played in one game as a junior after dislocating his hip ... Rushed for 1,400 yards and 26 touchdowns as a sophomore ... For his career he rushed for 3,816 yards ... Lettered in football, baseball, and basketball at Seminole County ... Played for Coach Alan Ingram.

Personal: Christopher Eugene Brown ... Parents: Christopher and Erica Brown ... Born: 9/9/93 ... Major: Liberal Studies.

CAREER STATISTICS												
Tackle	s G	UA	Α	Total	TFL	Yds	QBS	YDS	PD	FF	FR	Blk
2013	13	8	9	17	0.0	0	0	0	2	0	1	1
2014	12	18	6	24	0.0	0	0	0	2	0	0	0
2015	9	9	4	13	0.0	0	0	0	0	0	0	0
Total	34	35	19	54	0.0	0	0	0	4	0	1	1



houston BROWN
r-Senior / Corne

r-Senior / Cornerback / 5-10 / 200 Murfreesboro, TN (Brentwood HS)

2015: Played in seven games with most of his time on special teams ... Has two total tackles ... Was in on 28 total snaps ... Registered one tackle against Charlotte and North Texas.

2014: Did not compete in any games.

2013: Played in his first collegiate game against FIU and also saw action against UTEP ... Had 15 snaps against the Panthers and five in win over the Miners.

2012: Did not see action in any games but was a valuable member of the scout team.

2011: Took a redshirt year.

High School: Lettered in football, basketball, and track at Brentwood High School ... Earned all-region honors in 2010 and was a member of the Tennessee Top 100.

Personal: Finess Houston Brown III ... Parents: Finess and Catina Brown ... Born: 7/6/93 ... Major: Liberal Studies ... Other: His father was a walkon WR at MT from 1991 to 1993.

	CAREER STATISTICS												
Tackles	G	UA	Α	Total	TFL	Yds	QBS	YDS	PD	FF	FR	Blk	
2015	7	2	0	2	0	0	0	0	0	0	0	0	



Freshman / Wide Receiver / 5-10 / 162 Knoxville, TN (South Doyle HS)

2015: Took a redshirt year.

High School: Originally enrolled at the University of Tennessee as a blueshirt recruit ini June 2015 ... Rated a three-star recruit by Rivals.com, ESPN, Scout and 247Sports ... Ranked the nation's No. 111 athlete and the No. 31 overall prospect from the state of Tennessee in the 247Sports Composite for the 2015 class ... Helped lead South-Doyle to the Class 5A state quarterfinals in 2014, posting 1,381 yards rushing and 21 touchdowns in leading team to a 12-1 record ... Played running back, wide receiver and defensive back for South-Doyle ... Selected to play in the 2014 "Border Bowl" All-Star Game ... Played in the 2014 Toyota East vs West All-Star Game ... As a junior, he rushed for 1,936 yards on 210 carries with 29 touchdowns to go along with 29 receptions ... Also starred in basketball at South Doyle.

Personal: Jocquez Dashawn Bruce ... Born: 2/17/97 ... Parent: La'Nema Bruce ... Major: Undecided.





r-Senior / Running Back / 5-8 / 192 Smyrna, TN (Smyrna HS)

Honors: Earned the "Grinder Award" for running backs following 2015 spring drills.

2015: Played in seven games and had one start ... Finished fourth on team with 199 yards rushing and three touchdowns ... Also had a kickoff return average of 23.7 to lead the team ... Had nine carries for 33 yards and two touchdowns in win over Jackson State, while adding 111 yards on kickoff and punt returns combined ... Ran six times for 36 yards in win over Charlotte ... Led team with 76 yards rushing and a touchdown at WKU ... Started against FIU and rushed twice for 12 yards before leaving the game early with an injury ... Missed the rest of the season.

2014: Played in 11 games ... Finished with 221 yards on 42 carries for an impressive 5.3 average ... Also had a career-best six touchdowns ... Played 123 total snaps ... Did not participate in spring practice while recovering from offseason surgery ... Had four carries for 24 yards and two touchdowns against Savannah State ... Rushed for 34 yards on just five carries against WKU to go along with three receptions for 27 yards ... Led team with five receptions at Marshall to go with 29 rushing yards and a touchdown ... Had nine carries for 64 yards and two touchdowns in win over UAB ... Did not play against BYU because of an injury ... Led team with 37 yards on the ground in seven attempts at FIU ... Turned in 19 yards rushing on just three carries at UTEP.

2013: Played in nine games and earned two starts ... Ranked third on the team with 398 yards rushing with three touchdowns and a 4.9 per carry average ... Also had 13 receptions for 69 yards ... Played 186 total snaps with a season-high 37 against Marshall ... Missed the WCU and UNC games with a shoulder injury ... Started against Memphis and had two receptions ... Led team with four catches at BYU ... Had eight carries for 19 yards and a touchdown at home against ECU ... Got sick on the plane and did not play at North Texas ... Had a career-best 20 carries for 68 yards against Marshall ... Registered 10 carries for 57 yards at UAB before suffering an ankle sprain ... Did not dress for FIU due to ankle injury ... Rushed for 80 yards on 14 carries at Southern Miss ... Ran for a career-best 120 yards on 15 carries against UTEP to go with two touchdowns (long run of 49 yards) ... Also added three receptions against the Miners ... Led team with 43 rushing yards against Navy.

2012: Saw action in 10 games and earned one start ... Finished the year with 12 catches for 122 yards and a touchdown while also rushing for

150 yards ... All of his receptions came in the last six games ... Made the move to receiver prior to spring drills but moved back to running back at the conclusion of spring workouts ... Had 10 carries for 56 yards in win over FAU ... Added 28 yards rushing on just six attempts at Memphis ... Did not play at Georgia Tech ... Earned his first career start at FIU ... Had nine carries for 21 yards and a reception against Mississippi State ... Recorded three receptions in win over North Texas ... Had six carries for 26 yards and a reception at WKU ... Set career highs in catches and yards in win at USA with six receptions for 90 yards and a touchdown ... Score came on a 49-yard catch ... Left USA game early with a foot injury ... Did not play against Troy.

2011: Originally signed with the University of Pittsburgh but transferred to MT in August and had to sit out the 2011 campaign due to NCAA transfer rules.

High School: Rated one of the top 12 prospects in Tennessee by Rivals ... Was a two-way contributor to Smyrna's state runner-up team as a senior, starring as a running back on offense and free safety and cornerback on defense ... Rushed for 1,515 yards and 19 touchdowns ... Also had 20 receptions for 260 yards and four TD catches ... Totaled 47 tackles and four interceptions on defense ... Named to the Tennessee Sports Writers Association (TSWA) Class 6A All-State Team ... District 7-AAA Offensive Player of the Year ... Led Smyrna to a 13-2 record as a senior and a berth in the Tennessee Class 6A championship game ... Rated the No. 13 player in Tennessee by SuperPrep ... SuperPrep All-Dixie Team ... Played under Coach Matt Williams.

Personal: Jeremiah Lamont Bryson ... Born: 6/29/92 ... Parent: Marica Bryson ... Major: Organizational Communication.

CAREER STATISTICS											
Rushing	G	Att	Yds	TD	Lg	Avg/C	Avg/G				
2012	10	39	150	0	12	3.8	15.0				
2013	9	82	398	3	49	4.9	44.2				
2014	11	42	221	6	34	5.3	20.1				
2015	7	45	199	3	28	4.4	28.4				
Total	37	208	968	12	49	4.7	26.2				
Receiving	G	Rec	Yds	TD	Lg	Rec/G	Avg/C	Avg/G			
2012	10	12	122	1	49	1.2	10.2	12.2			
2013	9	13	69	0	11	1.4	5.3	7.7			
2014	11	11	64	0	18	1.0	5.8	5.8			
2015	7	3	1	0	3	0.4	0.3	0.1			
Total	37	39	256	1	49	1.1	6.6	6.9			



#5

#20

r-Senior **/** Safety **/** 5-11 **/** 215 Lithonia, GA (M.L. King HS)

Honors: 2015 – Named First Team All-C-USA ... Voted Preseason First Team All-C-USA ... Named to Jim Thorpe Award Watch List ... Named to the Senior Bowl Watch List ... Earned the "Grinder Award" for safeties following spring drills ... 2014 – Named First Team All-C-USA ... Voted the C-USA Special Teams Player of the Week on Sept. 29 ... Named the TSWA Defensive Player of the Week on Sept. 30 ... Named Preseason First Team All-C-USA ... Voted the C-USA Special Teams Player of the Week on Sept. 29 ... Named the TSWA Defensive Player of the Week on Sept. 30 ... Named Preseason First Team All-C-USA ... Named to Jim Thorpe Watch List ... 2013 – Voted Honorable Mention All-C-USA ... Named to Jim Thorpe Watch List ... Named the TSWA Defensive Player of the Week on Nov. 12 and Nov. 25 ... 2012 – Named First Team All-SMC by CollegeSportsMadness.com ... Named the SBC Defensive Player of the Week on Nov. 26 ... Voted the College Performance Awards National Defensive Back of the Week on Nov. 25 ... Earned Named the Most Improved Safety at the conclusion of spring drills.

Career: Ranks 1st in Interceptions (19) ... Ranks 1st in Interception Return Yards (377) ... Ranks 1st in Interception Return Touchdowns (4) ... Ranks 6th in total tackles (307).

2015: Played in 11 games and had nine starts ... Ranks fourth on team with 61 tackles to go with a team-high four interceptions and five pass

breakups ... Ranked second among safeties with 646 snaps played ... Shared team lead with eight tackles, including a TFL and an interception against No. 2 Alabama ... Missed the first half of the Charlotte game after getting a targeting foul late against Alabama ... Had 11 tackles at Illinois ... His interception against Vanderbilt let him tie the school record of 17 for his career ... Led team with 10 tackles and a pass breakup in win over FIU ... Had two pass breakups at LA Tech ... Did not play against Marshall due to an injury ... Came back against FAU but only played seven snaps on special teams ... With an interception against North Texas he became the school's all-time leader in that category (18) ... Led team with eight tackles and an interception at UTSA.

2014: Played and started all 12 games ... Ranked fourth on the team with 66 tackles, including 3.0 TFLs, a team-high six interceptions, four pass breakups, two forced fumbles and a blocked kick ... Ranked seventh nationally and first in C-USA in interceptions ... Played a team-high 980 snaps, including 112 against WKU, 102 versus UAB and 100 against Southern Miss ... Collected an interception and a pass breakup against Savannah State ... Had seven stops and an interception at Minnesota ... Added nine tackles and a pass breakup in win over WKU ... Turned in five stops, including a TFL at Memphis ... Had five tackles, including a TFL, an interception and a forced fumble at ODU to go with a 76-yard punt return for a touchdown (first-ever punt return) ... Credited with five tackles, an interception, a pass breakup and had his first career blocked kick when he rejected a PAT against USM ... Had seven tackles and an interception against UAB ... Collected seven tackles, including a TFL against BYU ... Led the team with eight tackles and a forced fumble at FIU ... Had his sixth interception of the season and 15th of career in win over FAU.

2013: Played and started all 13 games ... Had a career-best 106 tackles which ranks second on the team and his five interceptions (28th nationally) led the Blue Raiders ... Also finished with five pass breakups, a forced fumble and a fumble recovery ... Equaled his own school mark with two interceptions returned for touchdowns ... Led the team with 996 snaps played (played 104 snaps vs ECU) ... Collected seven tackles and a pass breakup at UNC ... Added eight stops in win over Memphis

... Made the game-saving interception in back of end zone at FAU to secure victory in overtime ... Had six tackles and an interception at BYU ... Registered 15 tackles and a fumble recovery against ECU ... Turned in a career-best 17 stops at North Texas, including two TFLs ... Had eight tackles and an interception he returned 47 yards against Marshall ... Collected eight stops at UAB ... Had a 51-yard interception return for a touchdown against FIU to go with a forced fumble and pass breakup ... Led team with eight tackles to go with an interception he returned 51 yards for a touchdown (his return yards gave him 326 for his career which was a new school record) at USM ... Led team with 14 stops in bowl game against Navy.

2012: Started all 12 games ... Tied for third on team with 74 tackles to go with a team-best four interceptions, two pass breakups, two forced fumbles and a hurry ... Equaled the school record with two interception returns for touchdowns ... Also set single-season record for interception return yards with 167 ... Led the entire team with 925 total snaps played and had 80 or more snaps four times ... Turned in 11 tackles in first career game against McNeese ... Had a forced fumble vs FAU ... Recorded his first career interception against Memphis and returned it 68 yards for a touchdown ... Collected 11 tackles against ULM, including 10 solos while adding a hurry ... Had seven stops in win over FIU ... Registered an interception and three tackles against North Texas ... Led team with seven stops at WKU and also had seven at USA ... Forced three turnovers in win against Troy with two interceptions and a forced fumble to go with a pass breakup and six tackles ... Second pick went for 77 yards and game-winning score late in fourth quarter ... Had six stops and a pass breakup at ASU.

2011: Took a redshirt year.

High School: Voted first team all-state for Class AAAAA by the Atlanta Journal Constitution and the Associated Press ... Also earned all-region honors on offense and defense, while also garnering all-area and all-county accolades ... A two-star recruit by ESPN who was a two-way standout for M.L. King ... As a senior, he collected 94 tackles, two interceptions, two blocked punts, and two fumble recoveries, while adding 35

receptions for 723 yards and six touchdowns on offense to go with 245 rushing yards and two scores ... Also returned 12 kickoffs for 350 yards and a touchdown ... Played in the 2010 Georgia North vs South All-Star Game ... Lettered in football and track ... Played for Coach Michael Carson.

Personal: Kevin Leon Byard ... Parents: Kevin Byard Sr. and Artina Stanley ... Born: 8/17/93 ... Major: Health Education.

	CAREER STATISTICS												
Tackle	s G	UA	Α	Total	TFL	Yds	QBS	YDS	PD	FF	FR	INT	
2012	12	48	26	74	0.0	0	0	0	2	2	0	4-167	
2013	13	61	45	106	1.0	2	0	0	5	1	1	5-159	
2014	12	43	23	66	3.0	8	0	0	4	2	0	6-1	
2015	11	41	20	61	1.0	3	0	0	5	0	0	4-50	
Total	48	193	114	307	5.0	13	0	0	16	5	1	19-377	



2015: Played in all 12 games ... Served as the team's holder on field goals and extra points.

2014: A walk-on who took a redshirt year.

High School: Lettered in football and baseball for four years at Boyd-Buchanan High School ... Earned all-state honors two years in football and was an all-district pick four times ... Was all-state in baseball and all-district ... Finished with the school career mark for total rushing yards and touchdowns ... Played for Coach Grant Reynolds.

Personal: James Thomas Cardwell ... Parents: Carter and Allison Cardwell ... Born: 2/24/96 ... Major: Undecided.



Honors: 2015 – Named to the Rimington Watch List ... Won the most improved offensive lineman award following spring drills ... 2014 – Won the Donald Craig Sophomore Academic Award following spring practice ... Named the team's most improved offensive lineman for strength training at the end of spring drills ... 2013 – Voted to the All-C-USA Freshman Team.

2015: Played in 10 games and earned five starts ... Was in on 543 total snaps ... Was integral in the Blue Raider offense setting single-season records in total offense and passing yards and helping produce the first 3,000-yard passer and 1,000-yard receiver combo in school history.

2014: Played and started all 12 games (8 at right guard, 4 at center) ... Was second among offensive linemen with 871 snaps, including a season-best 91 against WKU ... Helped anchor a line that allowed the Raiders to rush for 209.7 yards a game and 243.9 in conference play (second most in league) ... Part of a line that produced seven 200-yard rushing games, including two of 300 or more.

2013: Played in nine games and earned three starts ... Played 323 total snaps, including a season-high 72 against WCU ... Made his first career start at center against WCU ... Started at UNC and suffered an ankle injury ... Missed the Memphis game ... Started at FAU and got hurt again ... Missed the BYU, ECU, and North Texas games ... Returned against Marshall and played 12 snaps.

2012: Took a redshirt year.

High School: Lettered in football and wrestling at Northside High School

... Named second team all-state by the Georgia Sportswriters Association and first team all-region in 2011 as a defensive tackle ... Also earned 2011 Defensive Lineman of the Year honors ... Four-year starter for Northside High School where he registerd a total of 120 tackles, 11 sacks and 21 TFLs ... Named one of the 50 players you should know in middle Georgia by the Macon Telegraph ... Played for Coach Kevin Kinsler.

Personal: Joshua Dylan Chester ... Parents: Earl and JoAnn Chester ... Born: 8/24/93 ... Major: Marketing and minor in business administration.



r-Junior / Placekicker / 6-1 / 177 Watkinsville, GA (North Oconee HS)

Honors: 2015 – Earned the "Grinder Award" for Specialists following spring drills ... 2014 – Named the C-USA Special Teams Player of the Week on Sept. 15 ... Voted a "Star of the Week" by the Lou Groza Award on Sept. 14 ... 2013 – Earned Most Improved Strength Training Award for specialists following spring drills.

2015: Played in all 12 games ... Has connected on 11 of 15 field goals and all 52 extra points ... Leads team in scoring with 85 points ... Hit all 10 extra points against Jackson State ... Made 1 of 2 field goals at Alabama ... Scored 13 points and hit all 10 extra points in win over Charlotte ... Connected on a 42-yard field goal at Illinois and just missed a game-winning 43-yard attempt with :04 left ... Hit field goals of 44 and 28 yards against Vanderbilt ... Nailed a career long 46-yard field goal in the third overtime to send the Blue Raiders to an upset win over Marshall ... Hit two of three field goals in win over North Texas.

2014: Played in all 12 games ... Connected on 9 of 15 field goals and all 46 extra points to lead team in scoring with 73 points ... Saw his streak of nine straight made field goals come to an end at Minnesota when he missed a 41 yarder ... Made a career-best three field goals and scored a personal-high 14 points in the win over WKU, including a key 42-yard field goal in the second overtime ... Hit two field goals and all five extra points in win at ODU ... Did not make a field goal the last five games of the season.

2013: Played in all 13 games as the Raiders' primary placekicker ... Hit 12 of 16 field goals, including two game winners, and all 46 of his extra points (third most in a season) ... Ended season with eight straight made field goals to tie for the second longest streak in school history ... His 82 points scored is the fourth most in a season by a kicker at MT ... Made 1 of 2 field goals in win over WCU in his debut as the Raiders' kicker ... Had the game-winning field goal against Memphis with 1:49 to play when he nailed a 40 yarder ... Hit a 42-yard field goal at BYU ... Made one of two three-pointers against ECU ... Connected on a 37-yard field goal in win over Marshall ... Hit the game-winning field goal attempts of 32 and 22 yards in win over FIU as he scored 12 points ... Hit two three-pointers and scored 11 points against UTEP ... Made both field goals in bowl game against Navy, including a career long 43 yarder.

2012: Took a redshirt year after appearing in one game (McNeese).

High School: Lettered in soccer four years and his senior year in football at North Oconee High School ... Started playing football his senior year ... Earned first team Northeast Georgia honors by the Athens Banner Herald in 2011 ... Owns single-season school record in touchbacks (36) and field goals made (7) ... Was 7-for-9 in the field goal department with a long of 48 yards.

Personal: Cody Trenton Clark ... Parents: Don and Vicki Clark ... Born: 3/2/94 ... Major: Recording Industry and minor in entrepreneurship.

			CAREER S	TATISTICS	;		
FG	FGM-A	1-29	30-39	40-49	50+	LG	Blk
2013	12-16	6-6	3-5	3-5	0-0	43	1
2014	9-15	4-5	3-4	2-6	0-0	42	0
2015	11-15	5-6	2-3	4-6	0-0	46	0
Total	32-46	15-17	8-12	9-17	0-0	46	1
Scoring	TD	FG	PAT	Saf	Points		
2013	0	12-16	46-46	0	82		
2014	0	9-15	46-46	0	73		
2015	0	11-15	52-52	0	85		
Total	0	32-46	144-144	0	240		



CLEMONS -Freshman **/** Wide Receive

r-Freshman / Wide Receiver / 5-11 / 176 Powder Springs, GA (McEachern HS)

2015: Played in six games \dots Was in on 55 total snaps \dots His lone reception came against North Texas.

2014: Took a redshirt year.

High School: Lettered in football and basketball at McEachern High School ... 2013 Georgia Sportswriters Association Class AAAAA all-state first team ... Attended the 2013 Rivals Series Camp by Under Armour ... Was two-time all-county, two-time Cobb County Player of the Week and a Atlanta Touchdown Club Back of the Week winner ... Voted to the South Team for the 2013 GACA North/South All-Star game

... Played quarterback for McEachern High School and completed 82 of 141 passes for 1,186 yards and 13 touchdowns as a senior ... Also rushed 79 times for 1,171 yards (14.8 yds/carry) and 16 scores while totaling six 100-yard games ... Averaged 9.3 yards a rush in 2012 with 847 yards on 91 attempts ... Played for coach Kyle Hockman.

Personal: Tymashian Monterrio Clemons ... Parents: Monterrio and Capusine Clemons ... Born: 4/2/95 ... Major: Undecided.

Receiving 2015	G 6	Rec	CAR Yds 2	EER ST TD 0	Lg	CS <i>Rec/G</i> 0.2	Avg/C 2.0	Avg/G 0.3
		iristi OLL						#81
		Senior pelika,				'6-0 / 21 HS)	1	

Honors: 2013 – Earned Most Improved Strength Training Award for receivers following spring drills.

2015: Played in seven games and had five starts ... Enters bowl game with 14 catches for 168 yards and a touchdown ... Had three receptions for 42 yards against Jackson State ... Added three catches at Alabama before suffering a shoulder injury ... Missed the Charlotte, Illinois, Vanderbilt, WKU and FIU contests ... Returned against LA Tech and collected four receptions for 55 yards ... Had two catches and a touchdown in win over North Texas.

2014: Played in 11 games and earned three starts ... Finished with 13 catches for 79 yards and a touchdown ... Was in on 295 snaps, including a season-high 40 against FAU ... Broke his ankle late in spring practice and missed the season opener ... Made his 2014 debut at Minnesota and had one reception ... Had four receptions for 36 yards in win over WKU ... Had two catches in win over FAU, including one for a touchdown.

2013: Played in all 13 games and earned 11 starts ... Tied for fourth on team with 18 receptions for 228 yards and a touchdown ... His 606 snaps played was third among receivers ... Had a season-high 66 snaps against Marshall ... Registered two receptions for 27 yards in win over Memphis ... Added two grabs at BYU and three at home against ECU ... Had three catches for 56 yards and a touchdown against Marshall ... Collected three passes for a career-best 71 yards in win over FIU.

2012: Played in all 12 games and had 11 starts ... Ranked third on the team with 18 receptions for 206 yards and two touchdowns ... Ten of his 18 catches went for a first down or touchdown ... Third among receivers with 536 snaps ... Collected three catches for 41 yards against McNeese ... Had three receptions for 32 yards against Memphis and two went for touchdowns ... Also had three grabs in win at Georgia Tech ... Lone catch at FIU went for 28 yards to set up the winning touchdown ... Had a 37-yard catch that setup the final points in road win over USA.

#10

2011: Took a redshirt year.

High School: Rated a three-star recruit by Rivals.com ... Named honorable mention all-state for Class 4A ... Also tabbed all-area and was a member of the Super 8 Area team ... Was second in the state track meet with a triple jump of 43-5.5 ... Collected 45 catches for 832 yards and eight touchdowns his senior season ... As a junior, he reeled in 27 receptions for 439 yards and five touchdowns ... Lettered in football, basketball, and track ... Played for Coach Smitty Grider.

Personal: Christian O'Neal Collis ... Parents: Terence Collis and Racquel Ellington ... Born: 8/28/93 ... Major: Mass Communication and minor in theatre.

CAREER STATISTICS											
Receiving	G	Rec	Yds	TD	Lg	Rec/G	Avg/C	Avg/G			
2012	12	18	206	2	37	1.5	11.4	17.2			
2013	13	18	228	1	35	1.4	12.7	17.5			
2014	11	13	79	1	16	1.2	6.1	7.2			
2015	7	14	168	1	32	2.0	12.0	24.0			
Total	43	63	681	5	37	1.5	10.8	15.8			



```
COOMBES
```

r-Freshman / Fullback / 5-11 / 206 Mt. Juliet, TN (Wilson Central HS)

2015: Did not play in any games.

2014: Attended Carson-Newman.

High School: Lettered in football and track at Wilson Central High School ... Named the District 9-AAA Defensive MVP his senior year after posting 112 tackles, eight sacks and four forced fumbles ... Earned all-district honors as a junior when he registered 92 tackles, including eight TFLs, and two forced fumbles.

Personal: Kyle Payne Coombes ... Parents: David and Tracy Coombes ... Born: 7/26/95 ... Major: Chemistry ... Note: Brother Tyler Coombes played at Tennessee from 2010 to 2014.





r-Junior / Cornerback / 6-2 / 170 Kentwood, LA (Sumner HS)

Honors: 2015 – Voted Second Team All-C-USA ... Named the C-USA Defensive Player of the Week on Sept. 21 ... Named the C-USA Special Teams Player of the Week on Nov. 9.

2015: Played and started in nine games ... Enters bowl game with 29 tackles, including 3.0 TFLs, a sack, three interceptions and a team-best 13 pass breakups ... Also owns two blocked kicks ... Had two pass breakups and a blocked field goal in his first game as a Blue Raider against Jackson State ... Shared the team lead with eight tackles against No. 2 Alabama to go with a pass breakup and an interception that he returned 77 yards ... Registered two interceptions, a fumble recovery and two pass breakups in win over Charlotte ... Credited with five tackles, a TFL and a pass breakup at Illinois ... Had five stops and a pass breakup against Vanderbilt ... Registered a sack and two pass breakups at LA Tech ... Had two tackles and three pass breakups against Marshall while blocking the game deciding field goal in the third overtime ... Did not play at FAU or against North Texas due to a sprained ankle ...

Mississippi Gulf Coast: A versatile athlete from the junior college ranks that has the ability to play safety and cornerback ... Listed as the No. 2 safety prospect in junior college as the 25th best overall JC prospect ... Originally committed to LSU in 2013 but enrolled at Mississippi Gulf Coast where he was coached by Chad Huff ... Registered 44 tackles, three tackles for loss, one sack, one interception, nine pass break-ups

and one forced fumble as a sophomore in 2014 at MGCCC \ldots Accounted for 108 rushing yards and 108 receiving yards with one touchdown as a freshman

High School: Rated as a four-star prospect according to Rivals, 247 Sports and ESPN ... Coming out of high school he was ranked as high as the No. 16 safety nationally and the No. 6 overall prospect in Louisiana by Rivals ... Member of the Rivals 250 ... Attended Jewel Sumner High School in Kentwood, La. where he was coached by Zephaniah Powell ... Had 39 tackles, 3 interceptions and 18 passes defended as a senior in high school.

Personal: Jeremy Cutrer ... Born: 2/27/94 ... Parents: Tinika Cutrer and Marshall Mutin ... Major: Undecided.

Tackles 2015		UA 24		Total	TFL	Yds	ATISTIC QBS 1.0	YDS		••	FR 1	
6	11.	AL D	ex AL	E								#2
	2		r-Junior / Safety / 5-10 / 192 Memphis, TN (MUS HS)									

2015: Played in all 12 games ... Enters bowl game with 20 tackles, including 2.0 TFLs, a sack, two interceptions and a team-best three forced fumbles ... Added two stops against Jackson State ... Had a pass breakup at Alabama ... Credited with a sack and forced fumble against Charlotte ... Turned in two stops at Illinois and also against Vanderbilt ... Had two tackles and a forced fumble at WKU ... Collected a forced fumble and a pass breakup against FIU ... Added three tackles, including a TFL at FAU ... Had an interception at UTSA that he returned 34 yards for a touchdown.

2014: Played in eight games ... Was in on 86 total snaps, including a season-high 22 against Southern Miss ... Played mainly on special teams ... Had two pass breakups in win over USM ... Missed the Marshall and UAB games with an ankle injury ... Returned against BYU and FIU, then missed FAU and UTEP with an ankle injury.

2013: Did not compete in any games.

#9

2012: Sat out the year after transferring from Cincinnati.

High School: Ranked as a three-star recruit by Rivals.com and two-star recruit by Scout.com and 247sports.com ... Named to the Tennessee Sports Writers Association Division 2-AA all-state football team ... Rated as the No. 137 cornerback in the 2012 class by Scout.com ... Graded as the No. 163 athlete in the class of 2012 and the No. 39 prospect in the 2012 class in the state of Tennessee by 247sports.com ... Rated as the No. 27 cornerback in the class of 2012 and the No. 18 prospect in the state of Tennessee in the 2012 class by ESPN ... Recorded 64 tackles with two interceptions as a junior at Memphis University School ... Participated in track & field in high school ... Coached by Bobby Alston.

Personal: Alex Dale ... Parents: Frederick Dale (deceased) and Avery Dale ... Born: 1/10/94 ... Major: Liberal Studies.

CAREER STATISTICS												
Tackles	G	UA	Α	Total	TFL	Yds	QBS	YDS	PD	FF	FR	INT
2014	8	0	0	0	0	0	0	0	2	0	0	0
2015	12	15	5	20	2.0	9	1.0	7	2	3	0	2-34
Total	20	15	5	20	2.0	9	1.0	7	4	3	0	2-34



2015: Did not play in any games.

2014: A walk-on who took a redshirt year.

High School: Earned letters in football and baseball at Franklin High School ... Earned all-district honors in 2013 for football ... Connected on all five of his field goal attempts his senior year, including a long of 47 yards ... Played for Coach Donnie Webb.

Personal: Joe Charles DeFatta ... Parents: Joe and Jodi DeFatta ... Born: 8/11/95 ... Major: Undecided ... Note: Brother David DeFatta lettered at MT from 2007-2009.



DUCKSWORTH

#86

Junior *I* Wide Receiver *I* 6-0 *I* 167 Taylorsville, MS (Jones County JC)

2015: Played in 11 games and earned four starts ... Enters the bowl game with 12 receptions for 159 yards and a touchdown ... Has played 320 total snaps ... Collected two receptions and a touchdown at Alabama ... Also had two grabs against Vanderbilt and two more at WKU ... Hauled in three catches for 76 yards in win over FIU ... Did not play at LA Tech due to an injury.

Jones County: A two-year starter at Jones County ... Had 50 receptions for 851 yards and seven touchdowns as a sophomore (17.0 yards a catch) on his way to earning first team all-state and first team all-region honors ... Finished runner-up in the Player of the South voting ... Registered 20 catches for 346 yards and a touchdown as a freshman.

High School: As a senior at Taylorsville High School, he had 84 receptions for 1,857 yards and 14 touchdowns while averaging 22.1 yard a catch ... Earned first team all-state honors and played in the North-South Mississippi All-Star game.

Personal: Rodregus Deshad Ducksworth ... Parent: Mary Ducksworth ... Born: 9/3/93 ... Major: Liberal Studies.

CAREER STATISTICS											
Receiving	G	Rec	Yds	TD	Lg	Rec/G	Avg/C	Avg/G			
2015	11	12	159	1	46	1.1	13.2	14.5			



r-Junior / Long Snapper / 6-0 / 217 Hoover, AL (Hoover HS)

Honors: 2015 - Named Honorable Mention All-C-USA.

2015: Played in all 12 games ... Was the team's primary snapper for field goals, extra points and punts.

2014: Was the primary snapper the first eight games of the season ... Played 70 total snaps ... Had knee surgery in off-week going into BYU game and missed the rest of the season.

2013: Played in 11 games ... The team's primary snapper for field goals and extra points ... Played 53 total snaps.

2012: Took a redshirt year.

High School: A three-year letterman in football at Hoover High School ... Team went 41-4 during his three years and won the 2009 6A State Championship ... Hoover was state runner-up in 2010 and 2011 ... Ranked as the number one long snapper in Alabama and top 10 nationally ... Named a finalist for the 2011 National Long Snapper of the Year award ... Won the Hoover High School Special Teams Leadership Award in 2011 ... FCA president in 2011-12 and named the FCA Athlete of the Year for 2010-11 ... Played for Coach Josh Niblett.

Personal: William O'Neil Eads ... Parents: Chad and Jamie Eads ... Born: 1/3/94 ... Major: Mathematics Education and minor in secondary education.



.

Freshman **/**Offensive Line **/**6-3**/**310 Hoschton, GA (Mill Creek HS)

2015: Took a redshirt year.

High School: Four-year letterman in football and wrestled for two years at Mill Creek High School ... Started two years in football ... Named first team all-county and first team all-region his junior year and helped lead his team to a state quarterfinal appearance as a sophomore ... Competed in the National Underclassmen All-American Game in Myrtle Beach, SC ... Played for Coach Shannon Jarvis.

Personal: Joshua Ryan Fannin ... Parents: John and Natalie Fannin; Paula Fannin (mother) ... Born: 1/24/96 ... Major: Undecided.





r-Junior **/** Defensive Tackle **/** 6-4 **/** 278 Jacksonville, FL (Ribault HS)

Honors: 2013 – Earned Most Improved Strength Training Award for defensive linemen following spring drills.

2015: Played in all 12 games ... Has enjoyed a career year with 24 tackles, including 3.5 TFLs, two pass breakups and a forced fumble ... Saw action in 460 snaps, including a season-high 50 against Marshall ... Credited with 2.5 tackles, including a TFL and a pass breakup against Charlotte ... Also had a pass breakup at Illinois ... Had three tackles, including a TFL against Vanderbilt ... Credited with three tackles and a forced fumble at WKU ... Had three stops against FIU and also against FAU ... Added three tackles in win over North Texas and also had three against UTSA.

2014: Played in all 12 games ... Finished with 16 tackles, including a TFL, a forced fumble and a blocked kick ... Played 408 total snaps, including a season-high 43 against UAB ... Collected one tackle each against Savannah State, Minnesota, ODU, Southern Miss and FIU ... Had three stops at Memphis ... Turned in a TFL in win over USM ... Registered two solo stops against UAB ... Had three tackles and a forced fumble at UTEP.

2013: Played in three games ... Had four total tackles on the season and played 17 snaps ... Suffered a broken ankle during fall camp and missed the first nine games of the season ... Made his debut against FIU in week 10 and had three tackles.

2012: Took a redshirt year.

High School: Rated a two-star recruit by Rivals.com and Scout.com ... Lettered in football, basketball, and baseball at Ribault High School ... Earned all-conference honors as a junior and senior ... In 2011, he tallied 75 tackles, four forced fumbles, five fumble recoveries, 14 TFLs, eight sacks, and an interception returned for a touchdown ... Three-year starter in football and basketball ... Played for Coach Anthony Flynn. **Personal:** Raynard Felton ... Parent: Keasha Jennings ... Born: 1/24/94 ... Other: Cousin is Patrick Sapp, a former NFL player Rick Stockstill signed at Clemson ... Major: Liberal Studies.

CAREER STATISTICS													
Tackle	s G	UA	Α	Total	TFL	Yds	QBS	YDS	PD	FF	FR	Blk	
2013	3	2	2	4	0.0	0	0	0	0	0	0	0	
2014	12	10	6	16	1.0	3	0	0	0	1	0	1	
2015	12	13	11	24	3.5	8	0.5	2	2	1	0	0	
Total	27	25	19	44	4.5	11	0.5	2	2	2	0	1	



Freshman *I* Offensive Line *I* 6-6 *I* 378 Chicago, IL (Creekside HS)

2015: Took a redshirt year.

High School: Lettered three years in football, wrestling and basketball at Joliet Catholic Academy in Chicago then lettered in football his only season at Creekside High School ... Earned first team all-state, all-region and all-county honors in 2014 ... Posted 60 pancakes and allowed just one sack in helping lead Creekside to the second round of the state playoffs ... Played for Coach Olten Downs.

Personal: DeAndre Nathaniel Ford ... Parent: Kevin and Shannon Ford ... Born: 9/16/97 ... Major: Aerospace.





r-Junior / Wide Receiver / 5-10 / 198 Brunswick, GA (Brunswick HS)

Honors: 2014 – Named team's most improved wide receiver following spring drills.

2015: Played in all 12 games ... Enjoyed a career year with 25 receptions for 180 yards and a touchdown ... Was fourth among receivers with 317 snaps played ... Registered two receptions against Jackson State ... Had four receptions against Charlotte ... Turned in six catches for 51 yards at LA Tech ... Collected three receptions for 20 yards in win over FAU ... Hauled in three passes for 21 yards and a touchdown against North Texas ... Had two receptions for 20 yards in win over UTSA.

2014: Played in all 12 games and had two starts ... Finished year with 15 receptions for 165 yards ... Saw action in 491 snaps, including a seasonhigh 68 against FAU ... Had two catches for 17 yards against Savannah State ... Hauled in a career-high seven passes for 96 yards at Memphis ... Reeled in two passes against BYU and also in win over FAU.

2013: Played in all 13 games ... Had five total receptions for 74 yards on the season ... Played 141 total snaps ... Made the move to receiver during the spring ... Finished with two receptions for 20 yards at UNC for his first collegiate catches ... Had a 31-yard reception in win over FIU ... Hauled in a 20-yard catch in win over UTEP ... Had one catch vs Navy in bowl game.

2012: Took a redshirt year.

High School: Named a three-star recruit by Rivals.com ... Lettered in football and track at Brunswick High School ... Named honorable mention all-state in 2011 while also earning all-region and all-area honors ... Voted the Area Defensive Player of the Year ... Tabbed the MVP of the 2011 City Championship game ... Played in the 2011 Georgia North-South All-Star Game ... Collected 1,175 all-purpose yards and 12 touchdowns while adding 48 tackles and five interceptions on defense ... Played for Coach Victor Floyd.

Personal: Demetrius Rashawn Frazier ... Parents: David and Aretha Frazier ... Born: 10/16/93 ... Major: Liberal Studies.

CAREER STATISTICS													
Receiving	G	Rec	Yds	TD	Lg	Rec/G	Avg/C	Avg/G					
2013	13	5	74	0	31	0.4	14.8	5.7					
2014	12	15	165	0	33	1.3	11.0	13.8					
2015	12	25	180	1	30	2.1	7.2	15.0					
Total	37	45	419	1	33	1.2	9.3	11.3					



#79

#13

Jordan

Senior / Safety / 5-11 / 198 Plainfield, NJ (Scottsdale CC)

OST-DIXON

Honors: 2014 – Earned the Dr. James E. Walker Junior Academic Award following spring practice.

2015: Played in four games ... Has one assisted tackle on the season ... Has played 35 total snaps ... Missed the Jackson State and Alabama games due to injury ... Returned against Charlotte, then missed the Illinois, Vanderbilt, WKU and FIU games ... Returned against LA Tech and played 18 snaps ... Did not play against Marshall or UTSA.

2014: Played in all 12 games ... Most of his action came on special teams ... Finished with six total tackles on the season ... Played 130 total snaps, including season-high 31 against Savannah State ... Collected three tackles against Savannah State ... Also had three stops at Marshall.

Scottsdale CC: Enrolled at Middle Tennessee in January 2014 ... Turned in 34 tackles, 10 pass breakups and an interception in helping lead Scottsdale to a 10-1 record in 2013 ... Played in six games as a freshman.

High School: Lettered in football, basketball, baseball, and track at Easton Area High School ... As a senior he collected 60 tackles, four TFLs, and two interceptions ... Selected to the 2011 McDonald's All-Star Classic ... Earned all-area and all-district honors ... Was all-region as a quarterback in 2009.

Personal: Jordan Chandler Frost-Dixon ... Parents: Albert Dixon and Charlene Frost ... Born: 8/7/93 ... Major: Liberal Studies.

CAREER STATISTICS													
Tackles	G	UA	Α	Total	TFL	Yds	QBS	YDS	PD	FF	FR	INT	
2014	12	4	2	6	0.0	0	0	0	0	0	0	0	
2015	4	0	1	1	0.0	0	0	0	0	0	0	0	
Total	16	4	3	7	0.0	0	0	0	0	0	0	0	



RUBEN

Freshman **/** Running Back **/** 5-9 **/** 175 Hepzibah, GA (Aquinas HS)

2015: Played in just one game ... Rushed 10 times for 45 yards and a touchdown in win over Jackson State ... Played 20 total snaps vs JSU.

High School: Rated a three-star recruit by 247Sports and Rivals ... Was the 2014 FFN All-CSRA Offensive Player of the Year after compiling over 2,000 rushing yards (27 touchdowns) and earned Class A first team all-state honors ... Rushed for 1,928 yards and 22 touchdowns, and was tabbed the Player of the Year and first team all-state by the Georgia Sports Writers Association as a junior ... Finished his career with 5,465 all-purpose yards and 62 touchdowns to go with 171 tackles, 12 TFLs, five interceptions, and six fumble recoveries on defense ... Played for Coach James Leonard.

Personal: Ruben Cornelius Garnett ... Parent: Pamela Garnett ... Born: 9/24/96 ... Major: Mechatronics Engineering.

	CAREER STATISTICS										
Rushing	G	Att	Yds	TD	Lg	Avg/C	Avg/G				
2015	1	10	45	1	13	4.5	45.0				



Honors: 2014 – Named team's most improved quarterback following spring practice.

2015: Played in three games ... Had 12 total snaps ... Completed his only pass on the season ... Saw time against Jackson State, North Texas and UTSA.

2014: Did not see action in any games.

2013: Took a redshirt year ... Played early in year against UNC and Memphis on kickoff team but suffered a season-ending injury.

NE Mississippi JC: Played in four games during the 2012 season and completed 30 of 48 passes for 245 yards and a touchdown.

High School: Lettered in football, basketball, and baseball at CPA ... Named the 2011 Region Player of the Year after passing for 1,964 yards.

Personal: Nolan Ross Genovese ... Parents: Ross Genovese and Tammy Genovese ... Born: 8/13/92 ... Major: Organizational Communication.



r-Junior / Quarterback/Receiver / 6-2 / 204 Tuscaloosa, AL (American Christian Academy)

Honors: 2014 – Voted a Manning Award Star of the Week on Sept. 29 ... Named TSWA Player of Week on Sept. 2 and Sept. 16 ... Voted the Athlon C-USA Player of the Week on Sept. 14.

2015: Played in all 12 games and had one start ... Played both quarterback and receiver ... Completed 6 of 9 passes on the year for 45 yards and a touchdown, while rushing for 70 yards and a score ... Also had eight receptions for 102 yards ... Completed 2 of 3 passes against Jackson State while adding 14 rushing yards ... Had a 16-yard touchdown pass against Alabama ... Saw action at wide receiver against WKU and responded with two receptions ... Added a 20-yard catch against FIU ... Had four receptions for 59 yards at LA Tech ... Rushed four times for 32 yards and a touchdown against North Texas while completing both of his pass attempts.

2014: Started all 12 games ... Finished the year by completing 221 of 338 passes for 2,557 yards and 17 touchdowns ... Also rushed for 442 yards and six scores ... Threw for 200 or more yards eight times ... Ranked 17th nationally in completion percentage at 65.4 ... Completed 15 of 17 passes for 250 yards and a touchdown against Savannah State ... Threw for 255 yards and a score at Minnesota ... Enjoyed one of his best overall games in win over WKU with 218 passing yards and 125 rushing yards while accounting for four touchdowns (3 rushing) ... Had a career long 59-yard run against WKU for a score ... Threw for 237 yards on 24 completions at Memphis ... Completed 25 of 30 passes for 259 yards and two touchdowns to go with 67 yards on the ground and two scores at ODU ... Connected on 21 of 26 passes for a career-high 332 yards in win over USM ... Matched his personal-best with 25 completions at Marshall ... Tossed a career-best three touchdown passes and 286 total yards at FIU ... Threw game-winning touchdown pass with 19 seconds to play against FAU ... Rushed for a team-high 106 yards and a touchdown at UTEP (third of his career) .

2013: Played in 10 games ... Completed 21 of 46 passes for 190 yards and a touchdown, while also rushing for 169 yards and two scores ... Played 151 total snaps ... Came in for an injured Logan Kilgore against WCU and completed 7 of 9 passes for 61 yards while scoring a touch-down on a 10-yard run ... Completed 3 of 6 passes for 32 yards at UNC,

including a 12-yard touchdown pass ... Completed all three of his passes against BYU while also adding 18 yards on the ground ... Rushed 15 times for 106 yards and a touchdown at North Texas but completed just six of 22 passes in the most extensive playing time of his career ... Completed two of four passes for 38 yards against FIU ... Rushed twice for 25 yards in limited action against UTEP.

2012: Took a redshirt year.

High School: Lettered four years in football, three years in baseball, and two years in basketball at American Christian Academy ... Rated a three-star recruit by Rivals.com and two-star by Scout.com ... Named 2A first team all-state in 2010 and 2011 ... A member of the 2011 Alabama Super 12 team ... Finalist for 2A State Player of the Year in 2011 ... Led team to back-to-back 12-2 seasons and state semi-final appearances in 2010 and 2011 ... In 2010 and 2011, combined for nearly 6,000 passing yards, 62 touchdowns, and over 1,000 rushing yards (20 touchdowns) ... Passed for 3,007 yards and 30 touchdowns in 2011 ... As a junior he completed 146 of 198 passes for 2,553 yards and 32 touchdowns (only one interception) ... Averaged 15.8 points, 7.0 rebounds, and 4.0 assists a game in basketball and hit over 400 in baseball ... Played football for Coach John Causey.

Personal: Michael Austin Grammer ... Parents: David and Ashley Grammer ... Born: 2/2/94 ... Major: Organizational Communication.

				С	AREER	STAT	TISTIC	s			
Passing	G	Att	Стр	Int	Yds	TD	Lg	Pct	Avg/P	Avg/G	Effic
2013	10	46	21	2	190	1	30	45.7	4.1	19.0	78.8
2014	12	338	221	12	2557	17	65	65.4	7.6	213.1	138.4
2015	12	9	6	1	45	1	15	66.7	5.0	4.1	123.1
Total	34	393	248	15	2,792	19	65	63.1	7.1	82.1	131.1
Rushing		G	Att	Yds	; TD		Lg	Avg/C	Av	g/G	
2013		10	33	169	2		26	5.1	16	6.9	
2014		12	124	442	6		59	3.6	36	6.8	
2015		12	18	70	1		19	3.9	6	.4	
Total		34	175	681	9		78	3.9	20	0.0	
Receiving	g	G	Rec	Yds	; TD		Lg	Rec/G	Av	g/C	Avg/G
2015		12	8	102	0		26	0.6	12	2.8	9.3
			חופ								



r-Junior **/** Defensive End **/** 6-4 **/** 266 Atlanta, GA (Dunwoody HS)

2015: Played in all 12 games and earned 11 starts ... Enters the bowl game with a career-best 28 tackles, including 6.5 TFLs, four sacks and a forced fumble ... Is fourth among linemen with 463 snaps ... Credited with a sack and a hurry against Jackson State ... Added six stops, including a TFL at Alabama ... Collected a sack against Charlotte ... Had three tackles at LA Tech ... Registered seven tackles, including two TFLs and a sack in win over Marshall ... Credited with three tackles and a forced fumble against North Texas.

2014: Saw action in 10 games ... Finished with 13 tackles, including 2.0 TFLs and a sack ... Played 192 total snaps, including a season-high 26 at FIU ... Sat out spring practice while recovering from offseason surgery

... Turned in three stops at Minnesota and added two tackles in win over WKU ... Had three tackles, including a sack in win over UAB ... Credited with two stops in win over FAU, including a TFL ... Did not play at UTEP.

2013: Played in nine games ... Finished year with 10 tackles, including a TFL and a hurry ... Played 153 total snaps, including a season-high 31 at BYU ... Had three solo stops, including a TFL and a hurry at UNC ... Credited with three solo stops at BYU ... Suffered an injury at UAB and missed the remainder of the season.

2012: Took a redshirt year.

High School: A two-star recruit by Scout.com ... Lettered in football, basketball, and baseball at Dunwoody ... Played defensive end and

tight end ... Did not play his senior year of football due to a foot injury ... Earned all-region honors in baseball ... Hale played in the prestigious 25th annual Area Code Games in Long Beach, Calif. in 2011 as one of 30-players on the southeast squad ... Played for Coach Jim Showfety.

Personal: Chris Jordan Hale ... Parents: Darryl and Genice Hale ... Born: 11/16/93 ... Other: His cousin is former Heisman Trophy winner Troy Smith (Ohio State) ... Major: Liberal Studies.

CAREER STATISTICS

Tackles	5 G	UA	Α	Total	TFL	Yds	QBS	YDS	PD	FF	FR	Blk
2013	9	8	2	10	1.0	1	0	0	0	0	0	0
2014	10	7	6	13	2.0	10	1.0	9	0	0	0	0
2015	12	18	10	28	6.5	46	4.0	38	0	1	0	0
Total	31	33	18	51	9.5	57	5.0	47	0	1	0	0



LUCAS HAMILTON

r-Sophomore / Tight End / 6-5 / 262 Lenoir City, TN (Lenoir City HS)

Honors: 2014 – Earned the Jeanne Massaquoi Freshman Academic Award following spring practice ... 2013 – Named the team's Junior Lifter of the Year.

2015: Played in all 12 games and earned two starts ... Had one reception on the season ... Was second among tight ends with 222 snaps played ... Lone catch against Jackson State went for a touchdown.

2014: Played in nine games and had one start ... Had one tackle on the season ... The majority of his time came on special teams ... Played 88 total snaps with a season-high 31 against Savannah State ... Earned his first career start in win over WKU ... Missed the Memphis, ODU, USM and Marshall games with an injury ... Played on special teams against UAB, BYU, FIU, FAU and UTEP to close the season.

2013: Took a redshirt year.

High School: Earned all-state honors his senior year for Lenoir City High School ... Was also all-region and all-district ... Had 41 catches for 710 yards and eight touchdowns as a senior while registering 29 receptions for 527 yards and seven scores as a junior ... Ended prep career with 92 receptions for 1,493 yards and 16 touchdowns.

Personal: Lucas Andrew Hamilton ... Parents: Andy and Whitney Hamilton ... Born: 3/10/95 ... Other: Is the cousin of Nascar driver Elliott Sadler ... Major: Mechatronics Engineering.





Junior / Linebacker / 6-2 / 228 Grenada, MS (Itawamba CC)

2015: Played in two games ... Battled injuries all season ... Sat out the Jackson State game due to an injury ... Had two stops and an interception against Charlotte ... Played 29 total snaps with 26 coming against Charlotte.

Itawamba: A two-year starter at Itawamba ... As a sophomore he turned in 73 tackles, 12 TFLs, seven sacks and two pass breakups ... Earned second team all-state accolades and first team all-region recognition in 2014 ... Finished with 52 tackles, five TFLs, and two sacks as a freshman.

High School: An all-state performer at Grenada High School where he registered 95 tackles, nine sacks, and 15 TFLs as a senior.

Personal: Myles Harges ... Parent: Johnnie and Latonia Johnson ... Born: 6/16/94 ... Major: Liberal Studies.



r-Freshman *I* Linebacker *I* 6-2 *I* 224 Horn Lake, MS (Horn Lake HS)

Honors: 2015 - Named to the C-USA All-Freshman Team.

2015: Played in all 12 games ... Saw time on defense and special teams ... Enters bowl game with 40 total tackles to rank seventh on the team ... Also has a TFL, an interception, a pass breakup and a forced fumble ... Credited with four tackles and a half sack in win over Jackson State ... Had 2.5 tackles to go with a forced fumble and an interception that he returned 42 yards for a touchdown against Charlotte ... Turned in five tackles at Illinois and collected six against Vanderbilt ... Had seven stops at WKU ... Collected five tackles and a pass breakup at UTSA.

2014: Took a redshirt year.

#88

High School: Played quarterback and defensive back for Horn Lake High School ... Named to Bulldogblitz.com Preseason Mississippi Top 50 at No. 21 and fifth defensive back ... Played just first five games of 2013 before being lost to an injury ... Finished year with nine rushes for 47 yards, five receptions for 77 yards and added 19 tackles, a sack and interception on defense ... As a junior he tallied 50 tackles, two interceptions, two fumble recoveries, rushed for 480 yards and had 21 catches for 158 yards ... Played goalie for the soccer team as a sophomore and had a goals against average of 1.180.

Personal: Darius Leseaun Harris ... Parents: Dana Harris and Yolanda Cuthrell ... Born: 1/17/96 ... Major: Undecided.

	CAREER STATISTICS													
Tackle	s G	UA	Α	Total	TFL	Yds	QBS	YDS	PD	FF	FR	Blk		
2015	12	23	17	40	1.0	3	0.5	3	1	1	0	1-42		
0.44	0			aviou RD							‡	‡28		

Junior / Cornerback / 6-1 / 196 Atlanta, GA (Phoenix College)

2015: Played in 10 games ... Enters the bowl game with 19 tackles, including 1.5 TFLs and three pass breakups ... Saw action in 220 total snaps ... Had a pass breakup against Jackson State ... Credited with five tackles, including a TFL and a hurry at No. 2 Alabama ... Had two stops and a pass breakup in win over Charlotte ... Also had two tackles against FIU ... Added two tackles and a pass breakup at LA Tech ... Also collected two stops at FAU ... Had three tackles against North Texas ... Turned in two stops at UTSA.

Phoenix College: As a sophomore he played cornerback and also saw some time at wide receiver for Phoenix ... Finished with 32 tackles and nine pass breakups on defense and had four receptions for 82 yards and two touchdowns on offense ... Was a backup free safety and started one game at receiver in 2013 before ending season with a hand injury in early October ... Attended Iowa Western in 2012 and redshirted.

High School: Attended Martin Luther King High School in Atlanta, GA where he lettered in football.

Personal: Dontavious Heard ... Grandparents: Boyd and Catherine Heard ... Born: 11/15/92 ... Major: Liberal Studies.

CAREER STATISTICS												
Tackles	5 G	UA	Α	Total	TFL	Yds	QBS	YDS	PD	FF	FR	INT
2015	10	14	5	19	1.5	4	0	0	3	0	0	0



2015: Suffered a knee injury in fall camp and was lost for the season.

2014: Took a redshirt year.

High School: Rated a three-star recruit by 247Sports.com ... Rushed for 1,172 yards in 2013 for North Cobb High School to go with 14 touchdowns on 135 attempts (8.7 per carry) ... Also added 19 receptions for 286 yards and two scores while being named the team's offensive MVP ... Named First Team All-Region 4AAAAAA ... Rushed for over 1,000 yards and 15 touchdowns as a junior while also recording two receiving scores ... Earned all-state and all-county honors as a junior ... Lettered in football and track ... Played for coach Shane Queen.

Personal: J'Vaski J'Vonte Herrod ... Parents: Landon Prewitt and Jekisha Herrod, and grandparents Eric and Loria Hughes ... Born: 2/11/96 ... Major: Undecided.



```
Senior / Cornerback / 6-0 / 182
```

Tuscaloosa, AL (Coffeyville CC)

Honors: 2015 - Named the most improved corner following spring drills.

2015: Played in 11 games and had three starts ... Enters the bowl game with a career-best 23 tackles, including 1.5 TFLs, two interceptions and three pass breakups ... Had two tackles and returned a blocked field goal 63 yards for a touchdown against Jackson State ... Collected his first career interception at WKU ... Turned in three tackles and a pass breakup against FIU ... Did not play at LA Tech due to an injury ... Started at FAU in place of Jeremy Cutrer and responded with five tackles, an interception and a pass breakup ... Had seven stops to go with a TFL and a pass breakup in win over UTSA.

2014: Played in eight games and had one start ... Finished year with four tackles ... Played 95 total snaps with a season-high 24 at ODU ... Missed first two games of the season with a hamstring injury ... Made his Blue Raider debut in win over WKU ... Had two stops at ODU ... Missed the Marshall and UAB games with a hamstring ... Returned against BYU ... Had a solo stop at UTEP.

Coffeyville CC: Rated a three-star recruit by Rivals.com and 247Sports. com ... Earned second team all-Jayhawk Conference honors in 2013 after tallving 53 tackles, 3.0 TFLs, two interceptions, five pass breakups, two forced fumbles and two blocked kicks ... In September 2013, Howard was named NJCAA National Defensive Player of the Week and Jayhawk Conference/Verizon Wireless Defensive Player of the Week after returning an interception for a 59-yard touchdown and also a fumble recovery he returned 35 yards for another score.

High School: Earned honorable mention all-state honors as a senior at Tuscaloosa (AL) Northridge High School ... Lettered in football and track.

Personal: Jamarcus Cordell Howard ... Parents: Lesley and Elizabeth Prewitt ... Born: 11/13/93 ... Major: Liberal Studies.

	CAREER STATISTICS													
Tackles	5 G	UA	Α	Total	TFL	Yds	QBS	YDS	PD	FF	FR	INT		
2014	8	3	1	4	0.0	0	0	0	0	0	0	0		
2015	11	17	6	23	1.5	2	0	0	3	0	0	2-17		
Total	19	20	7	27	1.5	2	0	0	3	0	0	2-17		



r-Junior / Defensive Tackle / 6-1 / 318 Covington, GA (Eastside HS)

Honors: 2014 - Named team's most improved defensive lineman following spring drills.

2015: Played and started all 12 games ... Has enjoyed a career year with 21 tackles, including 6.0 TFLs, a sack, three hurries, a forced fumble and a fumble recovery ... Added two TFLs in win over Jackson State ... Registered a TFL at Alabama and two total stops ... Also had two tackles against Vanderbilt ... Credited with four tackles, including two TFLs and a sack against FIU ... Collected three stops in win over Marshall ... Had three tackles to go with a TFL, forced fumble and fumble recovery against UTSA.

2014: Started all 12 games ... Finished with 28 total tackles to go with 5.0 TFLs, 2.0 sacks, two hurries and a forced fumble ... Played 424 total snaps with a season-high 47 against WKU ... Had a sack and a forced fumble against Savannah State ... Added five stops and a TFL at Minnesota ... Collected two tackles, a pass breakup and a hurry against WKU ... Credited with four stops (3 solos) at Memphis ... Had two tackles, including a sack against UAB ... Had three solo tackles at FIU ... Credited with four tackles at UTEP and two were TFLs.

2013: Played in all 13 games and had one start ... Had 28 tackles on the season, including 7.5 TFLs (second on team) and 2.0 sacks ... Played 349 total snaps ... Had a TFL against WCU ... Made his first career start at UNC and had two tackles ... Credited with three solo stops at BYU ... Had three tackles, including two TFLs at North Texas ... Turned in four assisted tackles against Marshall ... Had two stops, including a TFL at UAB ... Collected a TFL as his lone tackle against FIU ... Had three stops, all for loss of yards, including two sacks at Southern Miss ... Added six tackles in bowl game against Navy.

2012: Took a redshirt year.

High School: Rated a three-star recruit by Scout.com ... Earned first team all-state, all-region, all-area, and all-county as a senior at Eastside High School ... Registered 65 tackles, 16 TFLs, and eight sacks in 2011 as he was voted the Region Defensive Player of the Year ... Invited to the 2011 Georgia Senior All-Star Bowl and was a team captain ... Turned in 53 tackles, including 36 for TFLs as a sophomore ... Was all-region and all-county as a junior ... Played for Coach Rick Hurst.

Personal: Shaquille Darnell Huff ... Parents: Ronald and Lawanda Huff ... Born: 1/19/93 ... Major: Liberal Studies.

	CAREER STATISTICS													
Tackle	s G	UA	Α	Total	TFL	Yds	QBS	YDS	PD	FF	FR	Blk		
2013	13	14	14	28	7.5	19	2.0	7	0	0	0	0		
2014	12	19	9	28	5.0	36	2.0	30	1	1	0	0		
2015	12	15	6	21	6.0	24	1.0	8	0	1	1	0		
Total	37	48	29	77	18.5	79	5.0	45	1	2	1	0		



Jacksonville, FL (Arizona Western JC)

Honors: 2015 - Named First Team All-C-USA.

2015: Played and started in 11 games ... Was fourth among linemen with 757 snaps played, including 80 or more four times ... Was integral in the Blue Raider offense setting single-season records in total offense and passing yards and helping produce the first 3,000-yard passer and 1,000-yard receiver combo in school history.

2014: Played in eight games and earned three starts ... Played 309 total

snaps with a season-high 80 against FIU ... Made his first collegiate start at FIU ... Helped a line that allowed the Raiders to rush for 209.7 yards a game and 243.9 in conference play (second most in league) ... Part of a line that produced seven 200-yard rushing games, including two of 300 or more.

2013: Took a redshirt year.

Arizona Western: A three-star recruit by 247Sports ... Earned first team all-conference honors in leading Arizona Western to an 8-2 record in 2012 and a No. 7 final ranking ... Played for Coach Tom Minnick.

High School: Lettered three years in football at Nease High School ... Was all-region and all-county as a junior and senior.

Personal: Jaylen Kane Hunter ... Parents: Jermaine Holder and Angela Hunter ... Born: 8/10/93 ... Major: Integrated Studies.





#87

r-Freshman / Wide Receiver / 5-9 / 171 Sarasota, FL (Riverview HS)

Honors: 2015 – Named First Team Freshman All-American by USA Today ... Voted First Team All-C-USA ... Named to the C-USA All-Freshman Team ... Named the most improved receiver following spring drills ... Named to the Biletnikoff Award Watch List.

2015: Played in all 12 games and had 11 starts ... Enters bowl game with 100 receptions for 1,220 yards and six touchdowns ... Set the single-season record in receptions and became just the second player in school history to reach 1,000 receiving yards ... Had four games with 10 or more receptions and four 100-yard receiving games ... Turned in six receptions for 78 yards against Jackson State ... Hauled in a career-best 10 passes for 95 yards at No. 2 Alabama ... Led team with six catches in win over Charlotte ... Had 12 receptions for 141 yards and a touchdown at Illinois ... Reeled in eight passes against Vanderbilt for 95 yards ... Had seven receptions for 141 yards and two touchdowns ... Had six catches for 104 yards in win over FIU ... Hauled in 10 passes for 73 yards at LA Tech ... Registered nine receptions for 198 yards and two touchdowns in win at FAU (yardage went down as third most in school history) ... Had 11 receptions for 98 yards in a win over North Texas ... Hauled in seven passes at UTSA.

2014: Took a redshirt year.

High School: A three-star recruit by 247Sports.com ... Played quarterback his senior year ... As a senior at Riverview High School he was voted honorable mention all-state for Class 8A as an athlete by the Orlando Sentinel ... Named honorable mention all-Southwest Florida Regional Elite Team in 2013 after passing for 442 yards and seven touchdowns to go with 1,044 rushing yards and 15 scores ... As a junior he had 49 receptions for 727 yards and seven touchdowns ... Lettered in football and track (competed in 400 meters, long jump, triple jump and 4x400 relay) ... Was a state qualifier as a sophomore and junior in the 400, triple jump, and 4x400 ... Played for coach Todd Johnson.

Personal: Richard Rhondel James Jr ... Parents: Richard James Sr. and Trina Jones ... Born: 9/5/95 ... Major: Undecided.

CAREER STATISTICS												
Receiving	G	Rec	Yds	TD	Lg	Rec/G	Avg/C	Avg/G				
2015	12	100	1220	6	69	8.3	12.2	101.7				



r-Freshman **/** Offensive Line **/** 6-3 **/** 300 Nashville, TN (Pearl Cohn HS)

2015: Played in eight games and had two starts ... Filled in late in year for injured Darius Johnson ... Had 238 total snaps on the season with 202 coming in the last three games, including 92 against North Texas ... Earned his first collegiate start against North Texas ... Played a role in the Blue Raider offense setting single-season records in total offense and passing yards and helping produce the first 3,000-yard passer and 1,000-yard receiver combo in school history.

2014: Took a redshirt year.

High School: Voted first team all-state by TSWA after helping Pearl Cohn High School to a 10-2 record in 2013 ... Voted District 10-AA Offensive Lineman of the Year by the Tennessean ... Named to Preseason Mid-State Top 25 ... Played for the West at the 7th Annual Toyota East/ West All-Star Classic ... Anchored a line that produced a back (Keshawn Vaughn) that rushed for 2,407 yards in 2013 while collecting 75 pancakes and allowing no sacks ... Lettered in football and track ... Played for coach Tony Brunetti.

Personal: Carlos Gene Johnson ... Parent: Carlos Stanfield (deceased) and Trellis Johnson ... Born: 7/2/96 ... Major: Undecided.



r-Senior **/** Offensive Line **/** 6-3 **/** 305 Orlando, FL (Dr. Phillips HS)

Honors: 2015 – Voted Preseason First Team All-C-USA ... Named to Rotary Lombardi Award Watch List ... Nominated for AFCA Good Works Team ... Presented the Terry Whiteside Award for excellence in academics, football, strength training, community service, and campus activities ... Earned the "Grinder Award" for offensive lineman following spring drills ... 2014 – Named Second Team All-C-USA ... 2013 – Voted Honorable Mention All-C-USA ... Named Most Improved offensive lineman following spring drills and the Most Improved Strength Training award for offensive linemen.

2015: Played and started in six games ... Averaged 73 snaps in his six games ... Was integral in the Blue Raider offense setting single-season records in total offense and passing yards and helping produce the first 3,000-yard passer and 1,000-yard receiver combo in school history ... Made move from tackle to guard in the spring ... Suffered a stress fracture in his leg during fall camp and missed the Jackson State, Alabama, Charlotte and Illinois games ... Returned to the lineup against Vanderbilt at left tackle ... Suffered an injury prior to first half at FAU and was lost for the season.

2014: Started all 12 games ... Led all linemen with 942 snaps played, including 90 or more three times ... Helped anchor a line that allowed the Raiders to rush for 209.7 yards a game and 243.9 in conference play (second most in league) ... Part of a line that produced seven 200-yard rushing games, including two of 300 or more.

2013: Started all 13 games ... Ranked second among linemen with 969 total snaps played ... Had 70 or more snaps in a game eight times, including 103 against Marshall ... Was part of a line that produced five different 100-yard rushers and seven games of 200 or more yards on the ground.

2012: Started all 12 games ... Part of a line that ranked second nationally in fewest sacks allowed and paved the way for three different 100-yard rushers ... Played 70 or more snaps nine times ... Had 74 knockdowns, including a season-high nine against Georgia Tech ... Gave up one sack all season ... Had 70 or more snaps nine times ... Played a career-best



91 snaps in win at FIU ... Was in on all 83 snaps vs USA and 76 vs FAU and WKU.

2011: Took a redshirt year.

High School: Rated a three-star recruit by Rivals.com ... Lettered four years in football and one year in weightlifting ... Helped lead team to a 14-1 record in 2010 and state runner-up in Class 6A (opened holes for National Player of the Year Dee Hart) ... Was all-county ... Had 75 pancake blocks as a senior and did not allow a quarterback sack . Voted the school's freshman of the year in 2007 ... Played for Coach Dale Salapa.

Personal: Darius Levon Johnson ... Parents: Keith Johnson and Nicole Butler ... Born: 12/3/92 ... Other: Cousin Joe Joseph played for the Washington Redskins in 2010 ... Major: Concrete Industry Management.







Honors: 2015: Was hurt early in spring drills and missed the entire season.

2014: Played in all 12 games ... Finished with 14 tackles and a hurry on the season ... Was in on 337 total snaps with a season-high 36 against Memphis ... Had two stops in win over Savannah State ... Added three tackles at Memphis ... Credited with two tackles against Marshall ... Had three solo stops against BYU and had two tackles at UTEP.

2013: Took a redshirt year.

High School: Rated a two star recruit by Rivals.com ... Registered 102 total tackles to go with 14.5 sacks, 45 TFLs, three hurries and a forced fumble in helping lead Norcross to a 15-0 season and a No. 3 national ranking ... Had three TFLs in state championship game playing with a torn ACL ... Earned all-state, all-region, and all-county honors ... Played for Coach Keith Maloof ... Nickname is "J-Rock".

Personal: Jahmal Anthony Jones ... Parents: Marlon Jones and Chryssie Wells ... Born: 8/15/95 ... Other: Father played four years in the NFL with Tampa Bay and Cleveland ... Major: Liberal Studies.



Naples, FL (Naples HS)

2015: Played in two games ... Was in on 19 snaps against Charlotte and North Texas.

2014: Saw action in one game against Savannah State in the season opener.

2013: Did not play in any games.

2012: Did not compete in any games.

2011: Took a redshirt year.

High School: Played defensive back at Naples High School.

Personal: Michael Joseph Kee ... Parents: Barrie and Deanne Kee ... Born: 8/9/92 ... Major: Economics and minor in business administration.



r-Sophomore / Cornerback / 5-9 / 180 Nashville, TN (Hillsboro HS)

2015: Did not play in any games.

2013-14: Attended Tennessee State.

High School: Lettered in football and track at Hillsboro High School ... Earned all-city and all-district honors as a senior after posting over 2,000 all-purpose yards and 18 touchdowns ... Was also all-city as a junior Won the Tennessee Hope Scholarship ... Played for Coach Craig Clayton.

Personal: Robert William Kirby III ... Parents: Robert and Judy Kelley ... Born: 2/3/95 ... Major: Liberal Studies.



r-Freshman / Defensive End / 6-4 / 239 Oxford, MS (Oxford HS)

2015: Played in just one game ... Credited with one tackle against Jackson State in three total snaps.

2014: Took a redshirt year.

High School: A three-star recruit out of Oxford High School by 247Sports.com ... Named first team all-state by 247Sports.com and the Mississippi Association of Coaches ... Voted second team all-state by the Clarion Ledger ... Earned Mississippi Association of Coaches allregion honors and was also placed on the 2013 All-End Zone Team after tallying 85 tackles, 17 TFLs, 8.0 sacks, 13 hurries and an interception ... Played in the Bernard Blackwell North-South All Star Game ... Also named all-area by the Oxford Eagle and was voted first team all-district by the coaches ... As a junior he had 97 tackles, 10.0 TFLs, and 7.5 sacks ... Lettered in football and track ... Played for coach Johnny Hill.

Personal: Darrius Deion Liggins ... Parent: Lindy Liggins ... Born: 4/29/96 ... Major: Undecided.





r-Freshman / Tight End / 6-3 / 238 Ocala, FL (Trinity Catholic HS)

Honors: 2015 - Named the Jeanne Massaquoi Freshman Academic Award winner following spring drills.

2015: Played in eight games ... Saw most of his 40 snaps on special teams.

2014: Took a redshirt year.

MHX

High School: Earned second team all-state honors at Trinity Catholic in 2013 ... Had 29 catches for 446 yards and four touchdowns as a senior ... Was a team captain and played tight end, fullback, defensive end, and long snapper ... Selected to all-county team in 2012 and 2013 ... Named to the 2012 IMG All-Madden Honorable Mention Team after registering 15 catches for 192 yards and two scores at Forest High School ... Was member of state championship team in 2010 ... Lettered in football and baseball ... Played for coach John Brantley at Trinity Catholic.

Personal: Maxwell Andrew Linder ... Parents: Scott and Janet Linder ... Born: 11/30/95 ... Major: Undecided.



r-Sophomore **/** Safety **/** 5-11 **/** 186 Murfreesboro, TN (Ensworth HS)

Honors: 2015 – Named the Donald Craig sophomore Academic Award winner following spring drills.

2015: Played in two games ... Saw a total of five snaps against Jackson State and Alabama.

2014: Saw action in two games ... Played in his first career game against Savannah State ... Also saw action on special teams at UTEP in the season finale.

2013: Took a redshirt year.

High School: Lettered in football, basketball and baseball at Ensworth ... Earned all-state and all-conference honors.

Personal: Justin Tyler Lloyd ... Parents: Jeff and Michelle Lloyd ... Born: 10/13/94 ... Major: Agribusiness and minor in business administration.





Senior / Linebacker / 6-0 / 241 McComb, MS (Mississippi Gulf Coast CC)

Honors: 2015 – Voted Honorable Mention All-C-USA ... Named the most improved linebacker following spring drills.

2015: Played and started all 12 games ... Enjoyed a career year with 65 tackles to rank third on the team ... Also had 5.0 TFLs, two hurries, two fumble recoveries and a forced fumble ... Played 621 total snaps ... Led team with six tackles, including a TFL against Jackson State ... Added seven stops at Alabama ... Turned in nine tackles at Illinois ... Had three tackles and a fumble recovery against Vanderbilt ... Credited with five stops, including a TFL and a forced fumble at WKU ... Also had five tackles, including a TFL against FIU ... Had five stops at LA Tech ... Registered seven tackles in win over Marshall ... Led the team with 10 tackles, including 2.0 TFLs, a pass breakup and a hurry at FAU ... Had a fumble recovery and three tackles against North Texas.

2014: Played in 12 games and earned three starts ... Finished fifth on the team with 57 tackles, including 3.0 TFLs and 2.0 sacks ... Also had four pass breakups, four hurries, a forced fumble and fumble recovery ... Played 456 total snaps ... Had five solo stops and a hurry against Savannah State ... Earned his first career start at Memphis and responded with five solo tackles and a pass breakup ... Added six tackles, including a sack at ODU ... Credited with seven tackles, a TFL, a forced fumble and a pass breakup against USM ... Had five tackles and a fumble recovery at Marshall ... Led team with nine stops, including a sack, TFL and two pass breakups against BYU ... Collected five tackles at FIU and four in win over FAU ... Also had five stops at UTEP.

Miss. Gulf Coast CC: Enrolled at Middle Tennessee in January 2014 ... Collected 83 tackles, eight tackles for loss and two sacks in leading Mississippi Gulf Coast to an 8-2 record and a No. 9 ranking in the NJCAA polls in 2013 ... Had three double digit tackle games ... Named First Team All-MACJC and MACJC All-Region ... Voted the MACJC Defensive Player of the Week on Sept. 17, 2013 after posting 14 tackles against No. 8 Hinds ... Had 68 tackles as a freshman to go with two sacks, nine tackles for loss, two forced fumbles and an interception

High School: Lettered in football and basketball at McComb High School ... Was the team defensive MVP in 2010, 2011 and 2012 ... Named the team's best linebacker as a junior and senior ... Won the team spirit award for basketball.

Personal: Cavellis Vankei Luckett ... Parents: Calvin and Vicki Luckett ... Born: 12/6/92 ... Major: Liberal Studies.



Detroit, MI (Florence (AL) HS)

2015: Took a redshirt year.

High School: Rated a three-star recruit by Rivals ... Registered 99 tackles his senior year at Florence High School to go with 29.5 TFLs, 7.5 sacks, nine pass breakups and 19 pressures ... Named Class 6A first team all-state in 2014 ... Ended his career with 231.5 tackles, 67.5 TFLs, 19 sacks, 30 pressures, 10 pass breakups, three blocked field goals, and an interception ... Played for Coach J.B. Wallace.

Personal: Malik Rashod Manciel ... Parent: Mechelle Manciel ... Born: 2/15/97 ... Major: Undecided.

MATHERS



r-Junior **/** Running Back **/** 5-11 **/** 195 Murfreesboro, TN (Ole Miss)

2015: Transferred to Middle Tennessee after three years at Ole Miss ... Sat out the 2015 campaign due to NCAA transfer rules.

2014: Played in 12 games and had one start ... Was third on the team in rushing with 290 yards to go with three touchdowns ... Also added six catches for 49 yards ... Rushed for a season-high 57 yards each in wins over Louisiana and Memphis ... Had 48 yards on the ground and a touchdown against Auburn, while adding 38 rushing yards against LSU.

2013: Played in 12 games with one start at running back ... Led the team with 563 rushing yards ... Fourth on team with three rushing TDs ... Also caught 10 passes for 83 yards ... Earned second letter ... vs. Southeast Missouri (9/7/13): Saw his first action of the year and rushed four times for 56 yards and his second career TD ... at Texas (9/14/13): Rushed four times for 14 yards ... at #1 Alabama (9/28/13): Rushed twice for 8 yards ... at Auburn (10/5/13): Rushed four times for 28 yards and caught a pass for -1 yards ... vs. #9 Texas A&M (10/12/13): Carried the ball eight times for 31 yards and caught a pass for 21 yards ... vs. #6 LSU (10/19/13): Rushed 12 times for 51 yards and caught a pass for no gain ... vs. Idaho (10/26/13): Set career highs in rushing attempts (14) and yards (138), highlighted by a 64-yard TD jaunt ... vs. Arkansas (11/9/13): Made his first career start and rushed 12 times for 44 yards ... vs. Troy (11/16/13): Rushed eight times for 59 yards, including a 45-yard run ... vs. #8 Missouri (11/23/13): Rushed seven times for a team-high 66 yards, including a 45-yard TD, and had two catches for 14 yards ... at Mississippi State (11/28/13): Ran the ball seven times for 10 yards ... Music City Bowl vs. Georgia Tech (12/30/13): Gained 58 rushing yards on 13 carries and posted career highs in receptions (5) and receiving yards (49) ... Did not play in the season opener while recovering from an ankle injury ... Spring 2013: Received the Eli Manning Award, presented to the most improved offensive player of the spring.

2012: Played in every game as a backup RB and on special teams ... On the season, had 208 rushing yards on 27 carries with one TD and returned three kicks for 20 yards ... Earned first letter ... vs. Central Arkansas (9/1): Rushed four times for 20 yards in his college debut ... vs. UTEP (9/8): Rushed for 26 yards on just three carries and caught a three-yard pass ... vs. #12 Texas (9/15): Ran three times for 18 yards ... at Tulane (9/22): Ran six times for 28 yards and caught a pass for 6 yards

#10

#24

... at #1 Alabama (9/29): Rushed once for 8 yards ... vs. Auburn (10/13): Ran once for 4 yards and returned a kick for 14 yards ... at #6 Georgia (11/3): Two rushes for eight yards ... vs. Vanderbilt (11/10): Rushed once for no gain ... vs. #24 Mississippi State (11/24): Returned a kickoff for no gain ... BBVA Compass Bowl vs. Pitt (1/5): Led the Rebels with a seasonhigh 96 rushing yards on just six attempts, including a 62-yard TD in the fourth quarter ... Also returned one kick for 6 yards ... Member of the 2012 signing class.

High School: Named The Tennessean's Player of the Year as a junior and senior and was named to the publication's Dream Team in 2011 ... Named district and county MVP in 2011 ... Earned Tennessee Gatorade and Old Spice Player of the Year honors his junior year ... A SuperPrep All-Region selection and rated the No. 8 player in Tennessee ... Earned Tennessee Class AAA Mr. Football honors ... Listed No. 84 on Mobile Press-Register Super Southeast 120 list ... Rated the No. 20 running back in the nation and the No. 7 player in Tennessee by Rivals.com ... Listed as the No. 35 running back in the nation by Scout.com ... Rated the No. 42 running back in the nation and No. 20 player in the state by ESPN.com ... Rushed for 2,253 yards and 27 touchdowns as a senior after rushing for 2,614 yards and 29 TDs as a junior ... Team finished 8-4 his senior year and advanced to the state playoffs ... Coached in high school by Philip Shadowen.

Personal: Son of Ira Mathers Jr. and Gale Jones ... Full name is l'Tavius Von Tez Mathers ... Born: Nov. 19, 1993 ... Major: Liberal Studies.



JIMAL MCBRIDE

Junior / Defensive Tackle / 6-2 / 319 Waycross, GA (Ware County HS)

Honors: 2014 – Named team's most improved defensive lineman for strength training after spring drills ... 2013 – Voted Honorable Mention All-C-USA.

2015: Played in all 12 games ... Enters the bowl game with 11 total stops and two hurries ... Averaged nearly 30 snaps per game ... Credited with three stops in win over FIU and also added three at LA Tech.

2014: Played in all 12 games and had one start ... Finished with 25 total tackles, including 4.5 TFLs, 2.5 sacks and a pass breakup ... Played 366 total snaps, including a season-high 38 against Marshall and BYU ... Had four solo tackles, including a sack and two TFLs in win over WKU ... Added three stops at Memphis and Southern Miss ... Credited with four tackles, including a sack and a pass breakup in win over UAB ... Had three stops, including a TFL in win over FAU ... Collected four tackles at UTEP.

2013: Played in nine games and had one start ... Finished with 27 total tackles, including 5.0 TFLs, and 1.0 sacks ... Played 242 total snaps with 184 coming in second half of season ... Made first career start as a true freshman against WCU and had two assisted tackles ... Suffered a knee injury against WCU and missed the UNC, Memphis, FAU, and BYU games ... Returned against ECU and had two tackles ... Had five tackles, including two TFLs and a sack against Marshall in a season-high 36 snaps ... Credited with four tackles, including two TFLs in win over UAB ... Added four stops against FIU ... Had three tackles, including a TFL in win over Southern Miss ... Turned in three solo stops against UTEP ...

Added four tackles in bowl game against Navy.

High School: As a senior at Ware County High School he earned allstate honors while also being voted the Atlanta Journal-Constitution 5A Defensive Player of the Year and the Region Defensive Player of the Year ... Turned in 127 tackles, six sacks, 27 TFLs, three pass breakups, and blocked two field goals in 2012 ... Also had 51 knockdowns as a tight end ... Lettered in football and track ... Played for Coach Ed Dudley.

Personal: Jimal L. McBride ... Parents: Jimmy McBride and Rhonda Burse ... Born: 11/30/94 ... Major: Liberal Studies.

				C	AREE	R ST	ATISTIC	cs				
Tackles	s G	UA	Α	Total	TFL	Yds	QBS	YDS	PD	FF	FR	Blk
2013	9	17	10	27	5.0	11	1.0	3	0	0	0	0
2014	12	17	8	25	4.5	14	2.5	8	1	0	0	0
2015	12	6	5	11	0.0	0	0.0	0	0	0	0	0
Total	33	40	23	63	9.5	25	3.5	11	1	0	0	0



#99

COREY

MCCARRON

r-Senior **/** Fullback **/** 6-2 **/** 245 Mobile, AL (Alabama)

2015: Played in all 12 games ... Saw action at fullback and special teams ... Was in on 169 total snaps.

2013 (Alabama): A reserve tight end who saw action in three games, Georgia State, Arkansas and Chattanooga ... Caught his first career pass from his brother, AJ, against Chattanooga for a three-yard completion.

2012 (Alabama): Sat out the season in accordance to NCAA FBS rules after transferring from South Alabama ... Worked on the scout team during practice.

High School: A four-year letterwinner in both football and baseball at Spanish Fort High School ... Graduated from Spanish Fort High but also attended St. Paul's Episcopal School ... Member of Spanish Fort's 5A Alabama State Championship team as a senior ... One of five players in the state to be a part of title-winning squads at two schools after helping St. Paul's to the 5A Alabama State Championship in 2007 ... The younger brother of former Crimson Tide quarterback AJ McCarron.

Personal: Matthew Corey McCarron ... Parents: Tony McCarron and Dee Dee Bonner ... Born: 1/4/93 ... Major: Professional Studies/Strategic Leadership.





r-Senior / Defensive Tackle / 6-1 / 318 Mobile, AL (Davidson HS)

Honors: 2015 – Named Honorable Mention All-C-USA ... 2014 – Named Honorable Mention All-C-USA.

2015: Played and started in all 12 games ... Enters bowl game with 13 tackles, a sack and three hurries ... Has played a key role in MT defense ranking in the top 40 nationally in rush defense and No. 5 in red zone defense ... Registered four tackles at No. 2 Alabama ... Added two tackles, including a sack at WKU ... Turned in four stops at UTSA.

2014: Started all 11 games he played ... Finished with 15 tackles, including 2.0 TFLs and a sack for the season ... Played 405 total snaps with a season-high 51 against WKU ... Sat out spring practice while recovering from offseason surgery ... Missed the Savannah State game with an asthma attack ... Had one tackle at Minnesota in his debut ... Collected two tackles, including a sack in win over USM ... Had three solo stops, including a TFL in win over UAB ... Added two tackles at FIU and at UTEP.

2013: Started all 13 games ... Led all linemen with a personal-best 35 tackles, including 2.5 TFLs and 2.0 sacks ... Also had two hurries and a forced fumble ... Ranked fourth among linemen with 492 snaps played ... Collected a sack against WCU ... Had five tackles in win over Memphis ... Added three stops at FAU ... Collected three tackles, including a sack and forced fumble against ECU ... Had four stops in win over UAB ... Credited with two hurries and two stops at Southern Miss ... Also had two stops in win over UTEP and four versus Navy.

2012: Played in 10 games and earned four starts ... Finished with 24 tackles, including two TFLs and a pass breakup ... Was in on 284 total snaps ... Tallied three stops and a pass breakup against McNeese ...

Registered three stops, including a TFL at Memphis ... Started at Georgia Tech and had three tackles ... Had seven stops against ULM to lead all linemen ... Did not play at Mississippi State ... Collected four tackles, including a TFL in win over North Texas ... Did not play against Troy.

2011: Suffered a knee injury during summer workouts and was lost for the season.

2010: Saw action in two games and was in on a total of 46 snaps ... Played in his first collegiate game against Minnesota and responded with three stops (played 24 snaps) ... Did not play the rest of the season after the Austin Peay game due to an injury.

High School: Rated a three-star recruit by Rivals.com and Scout.com ... Ranked the 92nd best defensive tackle in the country by Scout.com ... As a senior he had 90 tackles, five sacks, 13 tackles for loss and five pass breakups for Davidson High School ... In 2008, he collected 76 tackles, six tackles for loss, two sacks, five pass breakups, and 12 hurries.

Personal: Patrick Jamal-Mattece McNeil ... Parents: Michael and Melodie Campbell ... Born: 6/8/92 ... Major: Integrated Studies.

				C	AREE	ER ST/	ATISTI	CS				
Tackle	s G	UA	Α	Total	TFL	Yds	QBS	YDS	PD	FF	FR	Blk
2010	2	1	2	3	0	0	0	0	0	0	0	0
2012	10	13	11	24	2.0	6	0	0	1	0	0	0
2013	13	19	16	35	2.5	16	2.0	15	0	1	0	0
2014	11	8	7	15	2.0	9	1.0	7	0	0	0	0
2015	12	7	6	13	1.0	7	1.0	7	0	0	0	0
Total	48	48	42	90	7.5	38	4.0	29	1	1	0	0



Freshman / Linebacker / 6-1 / 205 Leesburg, GA (Lee County HS)

2015: Played in all 12 games ... Saw action in 265 total snaps ... Enters bowl game with 11 total tackles ... Collected three solo stops against Jackson State and added two against Charlotte ... Had two tackles at UTSA.

High School: Lettered in football and track for four years at Lee County High School ... 2014 first team all-region and first team all-Albany Herald ... 2013 second team all-region ... Had 85 tackles, seven pass breakups and five blocked kicks in 2014 while collecting 87 stops, four pass breakups and six blocked kicks in 2013 ... Played for Coach Dean Fabrizio.

Personal: Christopher Chanton Melton ... Parents: Christopher Melton Sr. and Denice Preston ... Born: 1/12/97 ... Major: Construction Management.



Honors: 2014 – Named team's most improved cornerback following spring drills.

2015: Played and started in 10 games ... Enters bowl game ranked fifth on the team in tackles with 50 ... Also has 6.0 TFLs to go with a sack, an interception, a forced fumble and eight pass breakups ... Led all corners with 715 total snaps played ... Had 2.5 tackles in his first career start against Charlotte ... Credited with seven tackles to go with a sack and forced fumble against Vanderbilt ... Had five stops at WKU ... Registered

three tackles, including a TFL, to go with an interception and a pass breakup against FIU ... Had two pass breakups at FAU ... Against North Texas he had seven stops, including a TFL and a pass breakup ... Had two tackles, including 2.0 TFLs in win over UTSA.

2014: Played in eight games ... Had one tackle and a pass breakup on the season ... Played 59 snaps on the year with most of those on special teams ... Saw his first action of the season at ODU on special teams ... Had a pass breakup and a tackle at Marshall.

2013: Took a redshirt year.

#40

High School: Earned 3A all-state and first team all-region honors by the Atlanta Journal-Constitution in 2012 ... As a senior he hauled in 21 catches for 345 yards and five touchdowns while adding seven interceptions on defense ... Turned in 93 total tackles ... Also had five touchdowns on kickoff and/or punt returns ... Was team MVP, had two defensive player of the week awards and was named special teams player of the week on four occassions as a senior ... Was a participant in the Metro Atlanta All-Star Game in 2012 ... Lettered in football, basketball, and track at McNair High School ... Played for Coach Ty Lockett.

Personal: Michael Carl Minter ... Parents: Michael and Kimtisa Minter ... Born: 9/12/94 ... Major: Liberal Studies.

				c	AREE	R ST	ATISTI	cs				
Tackles	s G	UA	Α	Total	TFL	Yds	QBS	YDS	PD	FF	FR	Blk
2014	8	0	1	1	0	0	0	0	1	0	0	0
2015	10	40	10	50	6.0	15	1.0	5	8	1	0	1-7
Total	18	40	11	51	6.0	15	1.0	5	9	1	0	1-7
			VOL	тг								

Freshman / Cornerback / 6-0 / 190 Union City, TN (Union City HS)

2015: Played in all 12 games ... The majority of his 187 snaps played came on special teams ... Has two total tackles on the season (one each against Charlotte and Marshall).

High School: Lettered in football, basketball, baseball and track at Union City High School ... Helped lead Union City to back-to-back state championships in 2013 and 2014 ... Tabbed first team all-state, all-region and all-district as a senior while also grabbing Defensive Player of the Year honors ... Played in the TACA East-West All-Star game ... Credited with 50 solo stops, six interceptions, and three forced fumbles to go with 890 yards rushing and 18 touchdowns his senior year ... Voted the Defensive Player of the Game at the 2013 and 2014 state championship games ... Also had four interceptions as a junior ... Played for Coach Darren Bowling.

Personal: Jovante Dominique Moffatt ... Legal Guardian: Priscilla Moffatt (aunt) ... Born: 12/25/96 ... Major: Undecided.



2015: Played in just one game ... Saw three snaps in season opener against Jackson State.

2014: Took a redshirt year.

High School: A three-year starter at Goodpasture Christian ... Earned all-district honors and named to Preseason Mid-State Top 25 ... Had 86

tackles, four sacks and two blocked punts as a senior ... Started on the offensive and defensive lines ... Also had four receptions as a tight end ... Lettered in football and track ... Played for coach Lesley Mote ... Co-founded the men's ministry at Goodpasture and served as an officer.

Personal: Jesse Clabern Moffitt ... Parents: Bill and Lisa Moffitt ... Born: 5/15/95 ... Major: Undecided.



#58

r-Sophomore *I* Offensive Line *I* 6-2 *I* 229 Murfreesboro, TN (Riverdale HS)

2015: Did not play in any games.

High School: Lettered in football and track at Riverdale High School.

Personal: Daniel James Morris ... Parents: Rev. Donald and Leigh Morris ... Born: 4/5/95 ... Major: Biochemistry and minor in lifespan development.



Freshman **/** Punter **/** 6-2 **/** 205 Lebanon, VA (Fork Union Military Academy)

2015: Played in six games ... Served as the team's starting punter the first six games of the year ... Enters bowl game with a 36.2 yard average on 31 punts with four placed inside the 20 ... Averaged 41.1 yards a punt on seven boots at Alabama ... At Illinois he averaged 45.6 yards a punt on seven attempts.

High School: Lettered four years in football and soccer and one year in basketball at Lebanon High School ... Earned second team all-state honors and was the kicker of the year in 2013 ... Had a 43.3 yard punting average.

Personal: Trevor Austin Owens ... Parents: Travis and Jennifer Owens ... Born: 12/15/95 ... Major: Science.

Punting 2015	G 6	No. 31	CAR Yards 1122	EER ST Lg 68	TATISTIC Avg 36.2	FC 7	+50 2	In20 4	
63	J	orda P ar	N KER						#6
E			I Runnir				4		

Honors: 2015 – Named the Dr. Sidney McPhee Senior Academic Award winner following spring drills ... Earned the most improved running

back award following spring practice ... 2014 – Named to the C-USA All-Academic Team ... Named an Arthur Ashe Jr. Sports Scholar ... 2013 – Earned the most improved strength training award for running backs ... 2012 – Named the TSWA Offensive Player of the Week on Nov. 5 and

Nov. 28 ... Voted Third Team All-SBC by Phil Steele ... Voted to SBC All-Freshman Team.

Career: Ranks 7th in 100-Yard Rushing Games (11) and 8th in rushing (2,609).

2015: Played in 10 games and earned six starts ... Averaged 28 snaps per game ... Enters the bowl game leading the team in rushing with 467 yards and six touchdowns to go with 12 receptions ... Led team in rushing against Jackson State with 68 yards and one touchdown ... Paced Blue Raiders with 142 yards rushing on just 14 carries while adding a career-high three touchdowns against Charlotte ... Also had three receptions against the 49ers ... Led team with 70 yards rushing at Illinois on

23 attempts ... Was hurt early at WKU and went on to miss the FIU and LA Tech games ... Returned against Marshall ... Led team with 55 yards rushing and a touchdown against North Texas ... Added 51 yards rushing at UTSA.

2014: Played in all 12 games and earned nine starts ... Finished second on the team in rushing with 546 yards on 128 attempts and two touchdowns ... Also added 11 receptions for 112 yards and a score ... Sat out spring practice while recovering from offseason surgery ... Had 13 carries for 67 yards at Minnesota, including a 39-yard run ... Set a new career rushing mark at ODU with 158 yards on 31 carries ... Rushed 14 times for 100 yards on the road at Marshall while adding his first career touchdown reception ... Only played one snap against UAB due to an ankle sprain.

2013: Played in 11 games and had six starts ... Despite playing just 21 snaps the last five games of the year, Parker led team in rushing with 745 yards on 146 carries and six touchdowns ... Also added 14 receptions to lead all backs ... Had four 100-yard games on the season ... Thirty-seven of his rushes went for first downs or touchdowns to lead the team ... Went 65 yards for a touchdown on his first carry of the season against WCU ... Finished with 156 yards rushing ... Had 109 rushing yards and a 22-yard touchdown run at UNC ... Also scored a touchdown in win over Memphis ... Rushed 28 times for 115 yards and a touchdown at FAU ... Rushed for 127 yards on 21 carries against Marshall to go with a touchdown ... Did not play at UAB or against FIU due to a hip injury ... Had two carries at Southern Miss ... Carried the ball seven times for 85 yards and a touchdown against UTEP.

2012: Played in all 12 games and had six starts ... Led the team in rushing with a MT freshman record 851 yards on 166 carries and three touchdowns ... Also added 10 receptions for 102 yards ... Finished fifth in the SBC in rushing yards ... Collected four 100-yard rushing games, including three in a row late in the year ... After Benny Cunningham was lost for season, Parker averaged 106.3 yards a game to end year ... Led team in rushing with 39 yards on nine carries against McNeese to go along with a reception on a two-point conversion ... Recorded his first 100-yard rushing game against FAU with 117 yards on 17 carries ... Had three carries for 23 yards against Georgia Tech ... Earned his first career start at Mississippi State and led team with 66 rushing yards on 13 attempts (5.1) ... Had 55 yards rushing and his first collegiate touchdown in win over North Texas ... Rushed for 149 yards on 32 carries and a touchdown at WKU ... Had a run of 58 yards in win over the Hilltoppers ... Rushed 24 times for a career-best 159 yards in win at USA ... Turned in his third straight 100-yard rushing game with 141 yards on 19 attempts against Troy, including a school and conference record 98-yard touchdown run.

High School: Led Collins High School and Gwinnett County in rushing as a senior with 1,700 yards and 21 touchdowns ... Also had 450 receiving yards to go with six 100-yard rushing games ... Had 219 yards rushing on 25 carries against Roswell ... Was the Suwanee High School Player of the Week in late September 2011 ... Named the Player of the Month by the Gwinnett County Touchdown Club his senior year ... As a junior he had 443 yards and six touchdowns on the ground while averaging less than seven carries a game ... Played for Coach Kevin Reach.

Personal: Jordan Rolando Parker ... Parents: Curtis and JoAnn Parker ... Born: 8/24/94 ... Major: Business Administration and minor in economics and finance.

			CAR	EER SI	ATISTI	cs		
Rushing	G	Att	Yds	TD	Lg	Avg/C	Avg/G	
2012	12	166	851	3	98	5.1	70.9	
2013	11	146	745	6	65	5.1	67.7	
2014	12	128	546	2	40	4.3	45.5	
2015	10	102	467	6	62	4.6	46.7	
Total	45	542	2609	17	98	4.8	57.9	
Receiving	G	Rec	Yds	TD	Lg	Rec/G	Avg/C	Avg/G
2012	12	10	102	0	66	0.8	10.2	8.5
2013	11	14	31	0	7	1.3	2.2	2.8
2014	12	11	112	1	50	0.9	10.2	9.3
2015	10	12	50	0	20	1.2	4.2	5.0
Total	45	47	295	1	66	1.0	6.3	6.5



r-Senior / Fullack / 6-0 / 268 Murfreesboro, TN (Siegel HS)

2015: Played in 10 games and earned two starts ... Saw time at fullback and on several special teams units ... Played 191 total snaps ... Had one carry for two yards on the season (UTSA).

2014: Played in all 12 games and had three starts ... Had four total tackles and a blocked kick on the season ... Saw action in 394 total snaps with a season-high 48 against Southern Miss ... Was credited with a blocked punt against Minnesota.

2013: Played in 11 games ... Was in on 84 total snaps with the bulk of that action coming on special teams ... Had one kickoff return for 12 yards ... Saw a season-high 12 snaps against WCU.

2012: Played in 11 games ... Was in on 83 total snaps, including a season-high 31 at ASU ... Had one rushing attempt for three yards on the season ... Also played on special teams.

2011: Took a redshirt year.

High School: Lettered in football and wrestling for four years at Siegel High School ... Earned all-district honors in football for 2009 and 2011 ... Played for Coach Greg Wyant.

Personal: Elmer Chase Pennycuff ... Parents: Elmer and Sabrina Pennycuff ... Born: 3/19/92 ... Major: Liberal Studies.

			CAR	EER ST	ATISTI	cs	
Rushing	G	Att	Yds	TD	Lg	Avg/C	Avg/G
2012	11	1	3	0	3	3.0	0.3
2013	11	0	0	0	0	0	0
2014	12	0	0	0	0	0	0
2015	10	1	2	0	2	2.0	0.2
Total	44	2	5	0	3	2.5	0.1



r-Junior **/** Tight End **/** 6-5 **/** 228 Fairburn, GA (Langston Hughes HS)

Honors: 2015 – Named the most improved receiver following spring drills.

2015: Played in all 12 games and had eight starts ... Enjoyed a career year with 28 receptions for 593 yards and four touchdowns ... His 21.2 yard per catch average is sixth best in school history ... Tallied two catches for 51 yards against Jackson State ... Also had two grabs at Alabama ... Hauled in four receptions for a personal-high 167 yards and two touchdowns (TD catches of 76 and 75 yards) against Charlotte ... Had five receptions for 62 yards at WKU ... Reeled in five passes for 126 yards and a touchdown in win over Marshall ... Caught two passes for 27 yards and a touchdown at UTSA.

2014: Played in all 12 games and earned six starts ... Finished with 15 receptions for 241 yards and a touchdown ... Played 360 total snaps, including a season-high 62 at Minnesota ... Had two catches for 21 yards at Memphis ... Also added two grabs at ODU for 36 yards ... Recorded two receptions for 77 yards and a touchdown in win over USM ... Had four receptions for 47 yards at Marshall ... Registered four catches for 55 yards at FIU.

2013: Played in all 13 games ... Finished with nine catches for 122 yards ... Played 182 total snaps ... Turned in two receptions for 27 yards against WCU, then added two grabs for 28 yards at UNC ... Had a 17-yard catch against BYU and also ECU ... Also hauled in one pass against Marshall.

2012: Took a redshirt year.

High School: Lettered in football and basketball at Langston Hughes High School ... Had 14 receptions for 142 yards and two touchdowns in 2011 and added 23 tackles on defense ... Played for Coach Willie Cannon.

Personal: Terry LaDon Pettis Jr. ... Parents: Terry Pettis Sr. and Pamela Bush ... Born: 10/26/93 ... Major: Liberal Studies.

			CAR	EER ST	TATISTI	cs		
Receiving	G	Rec	Yds	TD	Lg	Rec/G	Avg/C	Avg/G
2013	12	9	122	0	24	0.8	13.6	10.2
2014	12	15	241	1	59	1.3	16.1	20.1
2015	12	28	593	4	76	2.3	21.2	49.4
Total	36	52	956	5	76	1.4	18.4	26.5



Freshman *I* Defensive End *I* 6-4 *I* 240 Fairburn, GA (Creekside HS)

2015: Took a redshirt year.

High School: Lettered in football, basketball and baseball at Creekside High School ... In 2014, led Creekside with 64 tackles, 18 sacks and 22 TFLs ... Earned all-state and all-region honors as a senior ... Played for Coach Olten Downs.

Personal: Trae Jamal Philpots ... Parent: Gary Philpots and Ida Mae Philpots ... Born: 5/7/97 ... Major: Undecided.



r-Freshman / Wide Receiver / 6-0 / 180 Munford, TN (Munford HS)

2015: Took a redshirt year.

#84

High School: Lettered in football, baseball and bowling at Munford High School ... Earned all-district honors as a senior after posting 580 yards rushing and three touchdowns to go with eight receptions for 200 yards.

Personal: Tavans Plymouth Jr. ... Parents: Tavans and Dawn Plymouth ... Born: 11/22/95 ... Major: Engineering Technology.



RANDOLPH

#29

r-Freshman / Cornerback / 5-11 / 184 Pensacola, FL (Pensacola HS)

2015: Played in all 12 games ... Enters bowl game with six tackles and three pass breakups ... Played 225 total snaps, including a season-high 38 against FIU ... Had four tackles and a pass breakup against FIU ... Registered a pass breakup against North Texas.

2014: Took a redshirt year.

High School: Selected first team FACA 6A All-State as a senior at Pensacola High School ... Also on the all-area team and selected for the Max Emfinger All-American Game ... Named to the Florida North-South All-Star Game ... As a senior he had 53 tackles, 10 pass breakups, two interceptions and scored twice on defense and on a kickoff and punt return ... Made move from running back to cornerback during his sophomore season ... Nickname is Scooby ... Played for coach Mike Bennett.

Personal: Darryl Gregory Randolph ... Parents: Darryl Randolph and Ann



Newnan, GA (Westlake HS)

2015: Took a redshirt year.

High School: Lettered in football and basketball at Westlake High School ... Helped lead Westlake (10-2) to a region championship in 2014 after collecting 55 tackles, nine sacks and 17 TFLs ... Earned first team all-region honors as a defensive lineman and second team accolades as a tight end ... Played for Coach Bryan Love.

Personal: Tyshun Scott Render ... Parents: Scotty and Lorrie Render ... Born: 3/28/97 ... Major: Undecided.



Antioch, TN (Antioch HS)

Honors: 2015 - Named the most improved defensive lineman following spring drills ... Earned the "Grinder Award" for defensive linemen following spring drills ... 2013 - Named the DNJ Person of the Year on Dec. 29.

2015: Played and started all 12 games ... Enters bowl game with 32 total tackles, including 5.5 TFLs, 2.5 sacks, a forced fumble and fumble recovery, and a team-best seven hurries ... Led all defensive lineman with 619 total snaps ... Led team with three hurries at No. 2 Alabama ... Turned in four tackles, including a TFL, a forced fumble and a fumble recovery against Charlotte ... Credited with five tackles, including a TFL at Illinois ... Collected four stops at WKU ... Had three tackles and two hurries against FIU ... Collected five tackles in win over Marshall ... Had five stops at FAU ... Had three tackles, including a career-best two sacks in win over UTSA.

2014: Saw action in all 12 games and earned five starts ... Finished with 24 total tackles, including 3.0 TFLs, 2.0 sacks and a team-high six hurries ... Had a hurry in win over WKU ... Credited with two tackles, including a sack and a forced fumble at Marshall ... Also had two stops against UAB ... Turned in three solo stops and a hurry against BYU ... Started against FIU and had four tackles, including a TFL ... Had seven stops, including a sack in win over FAU.


2013: Played in all 13 games ... Finished with 10 total tackles, including a half sack on the season ... Played 237 total snaps with 166 being on special teams ... Had four tackles and a half sack in first collegiate game against WCU ... Had a stop at FAU and against Marshall ... Also had one tackle against UAB and Southern Miss ... Turned in two stops against FIU.

Prior to MT: Served five years in the United States Marine Corps.

High School: Lettered in football at Antioch High School where he played for Coach Mike Woodward.

Personal: Steven Corey Rhodes ... Parents: Reginal Rhodes Sr. and Narkita Rhodes ... Born: 11/22/88 ... Major: Organization Communication ... Steven and his wife Adrienne have two children. Kameron and Devon.

				С	AREE	R ST	ATISTI	cs				
Tackle	s G	UA	Α	Total	TFL	Yds	QBS	YDS	PD	FF	FR	Blk
2013	13	7	3	10	0.5	1	0.5	1	0	0	0	0
2014	12	15	9	24	3.0	11	2.0	10	0	1	0	0
2015	12	22	10	32	5.5	36	2.5	23	0	1	1	0
Total	37	44	22	66	9.0	48	5.0	34	0	2	1	0



r-Senior / Linebacker / 6-0 / 218 Atlanta, GA (South Atlanta HS)

Honors: 2014 - Named team's most improved linebacker for strength training following spring drills.

2015: Played in all 12 games ... Had 18 total tackles on the season ... Was in on 245 total snaps ... Collected three stops at Alabama ... Credited with four stops at Illinois ... Had three tackles at LA Tech.

2014: Played in all 12 games and had two starts ... Finished with 25 total tackles, including 2.0 TFLs and a sack ... Also added a hurry and a pass breakup ... Had three tackles in opener against Savannah State Added four tackles, including a TFL in win over WKU ... Credited with eight tackles (4 solos) at Memphis ... Collected three tackles at Marshall ... Had a sack against BYU.

2013: Played in all 13 games ... Finished with 35 total tackles, including 3.0 TFLs for the season ... Also had two pass breakups, a hurry, fumble recovery and two forced fumbles ... Played 352 snaps, including a season-high 36 at UNC and BYU ... Registered five tackles and a TFL against WCU ... Collected a fumble recovery and a quarterback hurry at FAU ... Had two tackles at BYU and also two stops against ECU to go with a forced fumble ... Credited with three solo tackles at North Texas ... Had two stops, including a TFL at UAB ... Turned in six tackles, including a TFL and a pass breakup at Southern Miss ... Had six stops and a forced fumble against Navy in Armed Forces Bowl.

2012: Played in all 12 games and had one start ... Finished the year with 13 tackles to go with a fumble recovery and forced fumble ... Turned in three tackles against Georgia Tech and North Texas ... Had a fumble recovery against FIU ... Made first career start at ASU.

2011: Took a redshirt year.

High School: A three-star recruit by Rivals.com ... Named first team all-state for Atlanta City schools as a linebacker ... Also earned all-city and all-metro honors while being named the team's MVP ... Registered 101 tackles, including 10 TFLs, three interceptions, seven forced fumbles, and six sacks ... Added 850 rushing yards and 10 touchdowns on offense (had a school record 98-yard run vs Woodward Academy) . Collected 89 tackles as a junior to go along with 15 TFLs, five forced fumbles, and three interceptions ... Played for Coach Julius Moses.

Personal: James Earl Roberson ... Parents: James Roberson Sr. and Leah Ervin ... Born: 4/12/93 ... Other: His father played at Florida State from 1990 to 1994 ... Major: Marketing and minor in business administration.

					c	AREE	R ST	ATISTIC	cs				
	Tackles	G	UA	Α	Total	TFL	Yds	QBS	YDS	PD	FF	FR	Blk
	2012	12	6	7	13	0	0	0	0	0	1	1	0
	2013	13	25	10	35	3.0	7	0	0	2	2	1	0
	2014	12	15	10	25	2.0	4	1.0	2	1	0	0	0
	2015	12	7	11	18	0.5	2	0.5	2	0	0	0	0
è	Total	49	53	38	91	5.5	13	1.5	4	3	3	2	0



2015: Played in all 12 games and had one start ... Was in on 180 total snaps, including a season-high 45 at Illinois ... Played a role in the Blue Raider offense setting single-season records in total offense and passing yards and helping produce the first 3,000-yard passer and 1,000-yard receiver combo in school history.

2014: Played in all 12 games with the majority of his time coming on special teams (field goal, extra point) ... Was in on 107 total snaps with a season-high 30 against UTEP ... Had 27 plays against Savannah State.

2013: Played in all 13 games ... Is on the field goal and extra point teams and all-region honors ... Played for Coach Rob Black. ... Was in on 155 total snaps, including a season-high 49 at North Texas ... Also had 29 snaps in win over FIU.

2012: Took a redshirt year.

High School: Lettered in football, basketball, and track at John T. Morgan Academy ... Earned all-state and all-district honors in 2011 ... Was the team's offensive lineman MVP and won the Hustle Award ... 2011 state champion in the shot put ... Had 63 pancake blocks and graded out at 90 percent in 2011 ... Registered 54 pancakes in 2010 and had a grade of 94 percent.

Personal: Hunter Thomas Rogers ... Parents: Jason and Laura Rogers ... Born: 2/15/94 ... Major: Liberal Studies.



CANON

r-Sophomore / Placekicker / 5-11 / 173 Richmond Hill, GA (Richmond Hill HS)

Honors: 2014 - Named team's most improved specialist for strength training following spring practice.

2015: Played in all 12 games as the team's primary kickoff specialist ... Averaged 60.5 yards on 72 kickoffs with 18 touchbacks ... Turned in five touchbacks in win over Jackson State ... Had four touchbacks against Charlotte.

2014: Suffered an injury late in the summer and was lost for the season.

2013: Served as the Blue Raiders' kickoff specialist for all 13 games ... Had 70 kickoffs for a 60.1-yard average and 23 touchbacks (12 in last four games) ... Also made his only extra point attempt ... Had two touchbacks in eight attempts against WCU ... In two kickoffs at UNC he had one touchback ... Had two touchbacks in four kickoffs against ECU ... Registered a season-best five touchbacks against FIU ... Credited with a four touchbacks in win over Southern Miss ... Added three touchbacks against UTEP and hit his first career extra point.

High School: Rated the 33rd best kicker in the country by Chris Sailer Kicking ... No. 12 ranked kicker in nation by Scout.com and No. 27 by ESPN ... A two star recruit by Rivals and Scout ... Named the Georgia 5A Special Team Player of the Year in 2012 ... Connected on 7 of 11 field goals his senior year and 39 of 44 PATs to help Richmond Hill to an 8-3 record ... As a junior, he hit 21-of-27 PATs, 1-of-3 field goals, and 7-of-16 kickoffs were touchbacks ... He made all three of his field goals as a sophomore and 9 of 10 extra points ... Lettered in footballf and soccer ... Played football for Coach Lyman Guy ... Member of the National Honor Society and Beta Club.

Personal: Canon Tate Rooker ... Parents: Robert and Missy Rooker ... Born: 10/25/94 ... Major: Biochemistry.

		0	AREER ST.	ATISTICS		
Kickoffs	G	Att	Yds	Avg.	TB	OB
2013	13	70	4205	60.1	23	0
2015	12	72	4356	60.5	18	2
Total	25	142	8561	60.3	41	2



Freshman / Offensive Line / 6-5 / 280
Knoxville, TN (Fulton HS)

2015: 2015: Took a redshirt year.

High School: Was part of three straight 4A State Championship teams while ending his career with 36 consecutive wins at Fulton High School Earned Class 4A first team all-state honors by the TSWA in 2014 Also named all-PrepXtra, all-region, and all-district ... Played in the TACA East vs West All-Star game ... As a junior he tallied 45 tackles, three sacks, caused five fumbles and recorded eight TFLs in earning all-state

Personal: Jonathan Sexton Roth ... Parents: Jamie and Sofia Roth ... Born: 4/18/97 ... Major: Forensic Science.





Sophomore / Linebacker / 6-0 / 213 Sandersville, GA (Washington County HS)

Honors: 2014 - Named to the C-USA All-Freshman Team.

2015: Played in all 12 games ... Also saw extensive time on special teams ... Enters bowl game with 39 total tackles to go with an interception, a pass breakup and a fumble recovery ... Led team in special teams tackles with 13 ... Returned an interception 75 yards for a touchdown in win over Jackson State ... Had five solo stops at Alabama ... Collected four stops and a pass breakup at Illinois ... Also had four tackles against FIU and on the road against LA Tech ... Credited with six stops in win over Marshall ... Had three tackles and a fumble recovery against North Texas ... Added four stops at UTSA.

2014: Played in all 12 games ... Finished with 15 tackles, an interception and a pass breakup ... Led the team in special teams tackles with 10 ... Had two tackles to go with his first career interception and a pass breakup at Marshall ... Also had two stops against WKU and FIU.

High School: Lettered in football, basketball and track at Washington County High School ... Led Washington County to a 13-1 record his senior year and a trip to the Georgia State Championship Game ... Had eight receptions for 169 yards and two touchdowns in title game loss ... Played defensive back, linebacker and wide receiver and was a four-year starter ... Turned in 90 tackles and eight interceptions on the season ... Named to the Augusta Chronicle's Dream 16 Team ... Named second team all-state by the Georgia Sports Writers and was the Georgia High School Football Daily 3-AAA Defensive Player of the Year ... Also tabbed the AJC.com 3-AAA Defensive Player of the Year and honorable mention all-state ... Named to the Augusta Chronicle All-Area First Team as a wide receiver ... Participated in the Border Bowl as a linebacker Placed in the 300-meter hurdles in the state track meet as a junior ... Had a 3.9 GPA ... Played for coach Joel Ingram.

Personal: Damion Jarell Sanders ... Parents: Johnny and Debra Sanders ... Born: 11/7/95 ... Major: Undecided.

	CAREER STATISTICS												
Tackles	G	UA	Α	Total	TFL	Yds	QBS	YDS	PD	FF	FR	INT	
2014	12	11	4	15	0	0	0	0	1	0	0	1-0	
2015	12	25	14	39	0	0	0	0	1	0	1	1-75	
Total	24	36	18	54	0	0	0	0	2	0	1	2-75	
Company of the second s		S r-J	HA	DUIC KIR or I Of	fensi					C)	#	‡56	

Honors: 2015 - Named Honorable Mention All-C-USA.

2015: Played in all 12 games and earned 11 starts ... Led all offensive linemen with 921 snaps played ... Was integral in the Blue Raider offense setting single-season records in total offense and passing yards and helping produce the first 3,000-yard passer and 1,000-yard receiver combo in school history.

2014: Took a redshirt year.

Santa Monica College: Enrolled at Middle Tennessee in January 2014 ... A 21-game starter at Santa Monica and helped lead team to an 8-2 record in 2013 and a 9-2 mark in 2012 ... As a freshman, he helped produce the school's first 1,000-yard rusher in 13 years.

High School: Started all 13 games his senior year at Palisades Charter High School ... Primarily played offensive line but did see limited action on the defensive line ... Led the team in pancake blocks ... Earned first team all-city and all-district honors ... Was the city runner-up offensive lineman of the year.

Personal: Maurquice Bryce Shakir ... Parents: James and Crystal Allen-Shakir ... Born: 10/14/93 ... Major: Liberal Studies.



JARED SINGLETARY

r-Senior **/** Cornerback **/** 5-8 **/** 175 Green Cove Springs, FL (Clay HS)

Honors: 2015 – Earned the "Grinder Award" for cornerbacks following spring drills ... 2014 – Named team's most improved cornerback for strength training following spring drills.

2015: Played in nine games and had two starts ... Enters the bowl game with 14 tackles, including a TFL and a pass breakup ... Played 290 total snaps ... Had three tackles and a pass breakup against Jackson State ... Collected six tackles, including a TFL at Alabama ... Missed the FIU, LA Tech, Marshall and FAU games with an injury ... Played the final snap against North Texas on Senior Day and had a stop at UTSA.

2014: Started all 12 games ... Finished sixth on the team with a careerhigh 53 tackles, including 2.0 TFLs ... Also added two interceptions, six pass breakups, two fumble recoveries, a forced fumble and a hurry ... Led all corners with 957 total snaps played ... Credited with a fumble recovery against Savannah State ... Collected seven tackles, including a TFL at Minnesota ... Added five tackles and an interception in win over WKU ... Led the team with a career-high 10 tackles and a forced fumble at Memphis ... Had a fumble recovery and a pass breakup at ODU ... Had seven solo stops against USM ... Added a pass breakup at Marshall ... Registered four tackles and a pass breakup in win over UAB ... Had five solo stops and two pass breakups against BYU ... Collected three tackles, including a TFL against FIU ... Also had three stops in win over FAU.

2013: Played in all 13 games and had eight starts ... Finished with 33 tackles for the season, including 2.0 TFLs, 2.0 sacks, an interception and a fumble recovery ... His 620 snaps played ranks third among corners ... Had five tackles at UNC and returned a fumble 25 yards for a touchdown

... Had six tackles, including two sacks in win over Memphis ... Both sacks vs Memphis came on Tigers' final drive of the game in a two-point contest ... Turned in three tackles and an interception at FAU ... Had nine tackles against ECU in a season-high 95 snaps ... Credited with three stops against Navy in Armed Forces Bowl.

2012: Played in six games ... Finished with three tackles on the season and had nine punt returns for 41 yards ... Turned in two stops at Memphis ... Did not play against Mississippi State, North Texas, WKU, USA, Troy or ASU due to an injury.

2011: Took a redshirt year.

High School: Rated a three-star recruit by Rivals.com ... As a senior, he tallied 92 tackles, five TFLs, four interceptions, three fumble recoveries and a blocked field goal ... Named all-county ... Was a three-year starter in football and a four-year starter in basketball ... Lettered in football, basketball, track, and weightlifting ... Played for Coach Matt Toblin.

Personal: Jared Steven Dwight Singletary ... Parent: Barbara Dennard and Billy Dennard (stepfather) ... Born: 6/16/93 ... Major: Psychology.

CAREER STATISTICS													
Tackles G UA A Total TFL Yds QBS YDS PD FF FR II											INT		
2012	6	3	0	3	0	0	0	0	0	0	0	0	
2013	13	23	10	33	2.0	17	2.0	17	1	0	1	0	
2014	12	40	13	53	2.0	10	0	0	6	1	2	2-0	
2015	9	10	4	14	1.0	3	0	0	1	0	0	0	
Total	40	76	27	103	5.0	30	2.0	17	8	1	3	2-0	



#4

r-Sophomore / Wide Receiver / 6-3 / 205 Greensboro, AL (Greensboro HS)

2015: Played in four games and was in on 19 snaps ... Did not have a reception.

2014: Played in five games ... Was in on 41 total snaps, including a season-high nine against UAB.

2013: Took a redshirt year.

High School: Rated a three star recruit by Rivals.com ... Earned all-state honors as a senior and junior at Greensboro High School ... Registered 25 catches for 456 yards and 10 touchdowns as a senior while also rushing for over 300 yards and collecting 50 tackles on defense ... As a junior he hauled in 31 receptions for 623 yards and five touchdowns to go with 263 rushing yards and two scores ... On defense, he tallied 77 tackles, two interceptions, and nine pass breakups while adding14 returns for 398 yards ... Lettered in football, basketball, and track ... Played for Coach Curtis Graves.

Personal: Jevontey Micheal Smith ... Parents: the late Booker T. Smith and Greta Wiggins Smith ... Born: 11/7/94 ... Major: Liberal Studies.



r-Freshman / Wide Receiver / 6-0 / 180 Nashville, TN (East Nashville HS)

2015: Did not play in any games.

Citrus College: Earned all-central league all-conference honors at Citrus College (Glendora, CA) ... Led team with 54 receptions and 757 yards ... Also caught a team-best seven touchdowns.

High School: Lettered in basketball and football at East Nashville High School ... Named to the Star Physical Therapy All-State team in 2013 ... Mr. Football nominee in 2013 ... Earned all-metro, all-city and all-district honors in 2013 and 2014 ... All-District as a wide receiver in 2012 and 2013.

Personal: Patrick JaShawn Smith ... Parents: Jaye Smith and LaShawn Stewart ... Born: 5/8/96 ... Major: Business with a concentration in Banking and Finance.



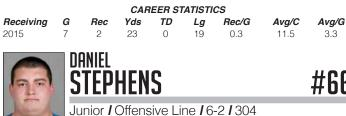
JIIIII r-Freshman / Tight End / 6-7 / 243 Summerville, SC (Summerville HS)

2015: Played in seven games and had one start ... Had two catches for 23 yards and played 152 total snaps ... Missed the Jackson State, Alabama, Charlotte, Illinois and Vanderbilt games with a shoulder injury ... Returned at WKU ... Had his first career reception against FIU ... Hauled in a 19-yard catch at FAU.

2014: Took a redshirt year.

High School: A three-star recruit by Scout.com ... Ranked as the 68th best tight end in the country by Scout.com ... As a senior for Summerville High School he caught 44 passes for 447 yards and three touchdowns ... Earned all-state honors in 2013 from SC Varsity, High School Sports Report, Athlon and the Associated Press ... Also on the all-region and all-county teams ... Won the senior class Short Range Routes at the 3rd Annual QB1 Quarterback Challenge ... Selected to play in the North-South All-Star Game ... Lettered in football, basketball and track ... Played for coach John McKissick.

Personal: Sean Michael Smith ... Parents: Dennis and Molly Smith ... Born: 4/26/96 ... Major: Undecided.



Junior / Offensive Line / 6-2 / 304 Duluth, GA (Peachtree Ridge HS)

2015: Played and started all 12 games ... Second among offensive linemen in snaps played with 898 ... Was integral in the Blue Raider offense setting single-season records in total offense and passing yards and helping produce the first 3,000-yard passer and 1,000-yard receiver combo in school history.

2014: Played in 11 games and earned 10 starts ... Was fourth among linemen with 760 snaps played ... Had 80 or more snaps in a game four times ... Missed the USM game due to an ankle injury ... Helped anchor a line that allowed the Raiders to rush for 209.7 yards a game and 243.9 in conference play (second most in league) ... Part of a line that produced seven 200-yard rushing games, including two of 300 or more.

2013: Played in nine games and had two starts ... Finished with 368 snaps played on the season ... Was part of a line that produced five different 100-yard rushers and seven games of 200 or more yards on the ground ... Made his first collegiate start against ECU and played a season-high 71 snaps ... Had 40 or more snaps six times.

High School: Rated a two star recruit by Rivals ... Named all-region and all-county for Peachtree Ridge High School ... Voted team's best lineman in 2012 and played in the Gwinnett All-Star Game ... Led the team in pancake blocks as a junior and senior while grading out over 80 percent combined over his last three years ... Was the state runner-up in weight lifting ... Played for Coach Mark Fleetwood.

Personal: Daniel A. Stephens ... Parents: Micheal and Sharon Stephens ... Born: 5/5/95 ... Major: Liberal Studies.



r-Junior / Linebacker / 6-1 / 215 Duluth, GA (Duluth HS)

Honors: 2015 – Earned the "Grinder Award" for linebackers following spring drills ... 2014 – Named team's most improved linebacker following spring drills ... 2013 – Earned the Jeanne Massaquoi Freshman Academic Award ... Named the Most Improved safety following spring drills.

2015: Missed the entire season with an injury.

2014: Saw action in four games and had one start ... Finished with 14 total tackles on the season ... Played 106 total snaps with a season-high 44 against FAU ... Played in his first game of the year against UAB, seeing time on special teams ... Credited with five tackles against FIU ... Turned in five stops in win over FAU ... Collected four tackles against UTEP.

2013: Played in six games ... Ended year with eight tackles to go with two pass breakups and a forced fumble ... Played 118 total snaps ... Played in his first collegiate game against Marshall after recovering from a preseason injury and collected two tackles and a pass breakup ... Had three solo stops and a forced fumble in win over FIU ... Credited with two tackles and a pass breakup in win over UTEP.

2012: Took a redshirt year.

High School: Rated a three-star recruit by Rivals.com ... Earned allregion honors as a senior ... Lettered in football and track at Duluth High School ... Named all-state, all-region, and all-county as a senior ... Selected for the Army All-American Combine ... A three-time Gwinnett County All-Star ... Completed 102 of 180 passes for 1,538 yards and 11 touchdowns in 2011 ... As a junior he completed 110 of 200 passes for 1,500 yards, and 18 touchdowns while adding 500 yards on the ground ... Played for Coach Corey Jarvis.

Personal: Anfornee La'Quinn Stewart ... Parents: Michael and Tonia Stewart ... Born: 10/17/93 ... Major: Liberal Studies.

G	Tackles	G	UA	A	C Total			ATISTI QBS		PD	FF	FR	INT
U .	2013	6	8	0	8	0.0	0	0	0	2	1	0	0
	2014	4	10	4	14	0.0	0	0	0	0	0	0	0
	Total	10	18	4	22	0.0	0	0	0	2	1	0	0
	6	1	PA S	tri Te	ck WA	RT						#	±9 0

r-F Mo

r-Freshman / Defensive Tackle / 6-2 / 266 Monroe, GA (George Walton HS)

2015: Played in six games and had 31 total snaps ... Had two total tackles ... Credited with one stop against Jackson State and one against Charlotte.

2014: Played in one game before taking a redshirt ... Credited with one tackle against Savannah State in 34 snaps played.

High School: Lettered in football, basketball and golf at George Walton Academy ... Voted team MVP as a junior and senior and was all-region all four years ... Also named Most Outstanding Defensive Lineman all four years and the Most Outstanding Tight End his junior season ... Led the team in tackles as a junior (100) and senior (115) ... Team captain in 2012 and 2013 while starting all four years ... Earned all-region honors in golf three times and was all-region in basketball twice ... Played for coach Don Williams.

Personal: Daniel Patrick Stewart Jr. ... Parents: Pat Stewart Sr. (deceased) and Catherine Stewart ... Born: 4/12/96 ... Major: Undecided.

	CAREER STATISTICS												
Tackles	G	UA	Α	Total	TFL	Yds	QBS	YDS	PD	FF	FR	INT	
2014	1	1	0	1	0.0	0	0	0	0	0	0	0	
2015	6	2	0	2	0.0	0	0	0	0	0	0	0	
Total	7	3	0	3	0.0	0	0	0	0	0	0	0	
6	BRENT STOCKSTILL												
	Z			hman eesbo) 20	0			

Honors: 2015 – Named the C-USA Freshman of the Year ... Voted Honorable Mention All-C-USA ... Voted to the C-USA All-Freshman Team ... Earned the "Grinder Award" for quarterbacks following spring drills ... Named the most improved quarterback following spring practice ... Named a Manning "Stars of the Week" on Sept. 21 ... Named to the Manning Award Watch List.

2015: Played and started all 12 games ... Enters bowl game having completed 301 of 451 passes for 3,678 yards and 27 touchdowns ... Set single-season MT records for completions, attempts, passing yards, passing touchdowns and 300-yard passing games ... Set the C-USA season freshman passing record ... In his first game as a starter he completed 24 of 30 passes for 348 yards and four touchdowns (all were highs for a freshman) ... Completed 22 of 42 passes for 174 yards at No. 2 Alabama ... Connected on 23 of 27 passes for 369 yards and five touchdowns in win over Charlotte (the five TDs equaled the second most in school history and most ever by a freshman) ... Completed 29 of 42 passes for 330 yards and three touchdowns at Illinois, including two fourth down conversions to set MT up for winning field goal attempt ... Registered 32 completions on 51 attempts against Vanderbilt for 286 yards and a touchdown ... Set school records in completions (36) and

attempts (56) against LA Tech in throwing for 381 yards and two scores ... Threw for 353 yards and three touchdowns in win over Marshall ... Had his sixth 300-yard game of the season at FAU with 301 yards and two touchdowns, while adding a 13-yard scoring run ... Threw for 322 yards and three touchdowns in win over North Texas to break the C-USA freshman passing record.

2014: Played in just one game and took a redshirt year ... Completed 2 of 3 passes for 41 yards against Savannah State in the season opener ... Traveled to every game.

2013: Was gray shirted.

High School: Ranked as a three-star prospect by ESPN.com and 247Sports.com while earning a pair of stars from Rivals.com and Scout. com ... ESPN.com listed him as a Top-30 dual-threat QB in the class of 2013 ... Siegel finished a school-record 13-1 in 2012, scoring 590 points and averaging 429.5 yards a game ... Was a Mr. Football finalist and earned a spot on the Tennessee Sports Writers All-State Team ... Lefthanded passer was 173-of-265 for 2,690 yards and 32 touchdowns ... Also rushed 108 times for 653 yards and 10 TDs ... Had a 32-5 touchdown to interception ratio ... Named to the Tennessean's 2012 Dandy Dozen entering the season ... As a junior he finished with 1,083 passing yards, completing almost 60 percent of his passes (.575) with 7 TDs ... Also tallied 356 rushing yards with 6 TDs on 87 carries ... Coached by Greg Wyant.

Personal: Brent Forrest Stockstill ... Parents: Rick and Sara Stockstill ... Born: 8/5/94 ... Major: Leisure Sport & Tourism.

				С	AREER	STAT	ISTIC	5			
Passing	G	Att	Стр	Int	Yds	TD	Lg	Pct	Avg/P	Avg/G	Effic
2014	1	3	2	1	41	0	33	66.7	13.6	41.0	114.8
2015	12	451	301	8	3678	27	76	66.7	8.2	306.5	151.45
Total	13	454	303	9	3719	27	76	66.7	8.2	286.1	151.21

Total Off.	G	Plays	Rush	Pass	Total	Avg/G
2014	1	5	-4	41	37	37.0
2015	12	502	15	3678	3693	307.8
Total	13	507	11	3719	3730	286.9



r-Sophomore *I* Running Back *I* 5-9 *I* 198 Dallas, GA (East Paulding HS) #26

Honors: 2014 – Named team's most improved running back and the most improved running back for strength training following spring practice.

2015: Played in six games ... Has also seen time on special teams ... Enters bowl game with 156 yards rushing on 23 carries and three touchdowns ... Owns a 6.8 yard per carry average ... Had five carries for a career-best 51 yards and two touchdowns in win over FIU ... Rushed for 30 yards on six carries in win over North Texas ... Rushed eight times for 56 yards and a touchdown at UTSA.

2014: Played in five games ... Had just three carries for one yard on the season and played 25 total snaps ... The majority of his snaps came on special teams.

2013: Took a redshirt year.

High School: Rated a three-star recruit by Rivals.com and listed as the No. 13 all-purpose back in the country after rushing for a school record 1,950 yards in 2012 ... Voted honorable mention all-state by the Atlanta Journal Constitution following his senior year at East Paulding High School ... Named first team all-region as a junior despite playing in just half the games due to a severe turf toe injury (rushed for 892 yards) ... Voted to Max Preps All-American Second Team as a sophomore and was first team all-state and rushing for 1,901 yards ... Set the career school record with 4,801 rushing yards to go with 51 touchdowns ... Lettered in football and track.

Personal: Kamani Jamar Thomas ... Parents: Scott and Sonja Thomas ... Born: 5/10/95 ... Major: Organizational Communication.

			CAR	EER ST	ATISTI	cs	
Rushing	G	Att	Yds	TD	Lg	Avg/C	Avg/G
2014	5	3	1	0	3	0.3	0.2
2015	6	23	156	3	26	6.8	26.0
Total	11	26	157	3	26	6.0	14.3



TRENT r-Sophomore / Offer

r-Sophomore / Offensive Line / 6-5 / 306 Church Hill, TN (Volunteer HS)

2015: Played in 11 games ... Been in on 105 total snaps with the majority of those coming on special teams ... A member of the extra point and field goal team.

2014: Played in two games ... Had a total of 18 snaps.

2013: Took a redshirt year.

High School: Rated a two star recruit by Rivals ... Earned all-conference honors in football and all-conference in basketball ... Lettered in football and basketball at Volunteer High School.

Personal: Michael Conner Trent ... Parents: Mike and Geri Trent ... Born: 3/29/95 ... Major: Liberal Studies.



Honors: 2015 – Named to Doak Walker Award Watch List ... 2014 – Named Honorable Mention All-C-USA.

2015: Played in 10 games and earned three starts ... Enters bowl game with 383 rushing yards on 117 attempts and two touchdowns ... Also has 13 receptions and a score ... Had 61 yards on 14 carries against Jackson State while adding two receptions ... Played just one snap on special teams at Illinois due to an injury ... Had four receptions against Vanderbilt ... Missed the WKU and FIU games with an injury ... Returned against LA Tech ... Had 13 carries for 53 yards in win over Marshall ... Rushed 25 times for 103 yards in win over FAU ... Led team at UTSA with 57 yards rushing and two touchdowns.

2014: Played in all 12 games and had two starts ... Was third on the team in rushing with a career-best 486 yards on 97 attempts for a 5.0 average ... Only lost seven yards all season ... Led the team in total touchdowns scored with 12, including a team-high eight rushing scores His 25 receptions for 351 yards was the most by a Raider back since 33 by Eugene Gross in 2005 ... Only participated in some non-contact work during spring drills while recovering from offseason surgery ... Recorded a rushing touchdown and a touchdown reception against Savannah State ... Had four carries for 23 yards at Minnesota (5.8) ... Rushed for 67 yards and a touchdown in win over WKU to go with a career long 52-yard reception ... Scored two rushing touchdowns and hauled in three passes for 42 yards at Memphis, including a one-handed grab for 26 yards ... Had a 27-yard touchdown reception at ODU ... Collected 60 rushing yards on five attempts and two touchdowns against Southern Miss while adding a career-best six receptions for 78 yards ... Had three receptions and a touchdown grab at Marshall ... Led team with 49 rushing yards against BYU to go with two receptions ... Rushed for 101 yards on 20 carries and two touchdowns at UTEP and also led the team with three catches for 40 yards.

2013: Played in five games and had three starts ... Finished with 241 yards rushing on 44 attempts for a 5.5 per carry average ... Also had five touchdowns ... Had his redshirt lifted in game nine at UAB in the third quarter ... Went on to rush six times for 18 yards and haul in one reception ... Credited with 95 yards rushing on 11 carries and had two touchdowns against FIU in his first career start ... Rushed for 103 yards a touchdown on just four carries against UTEP.

High School: Rated a three star recruit by Rivals.com and the 19th best prospect in Tennessee ... Named all-state as a junior and senior at Memphis University School ... Also earned all-region and all-district honors ... Was team MVP as a junior and senior ... Rushed for 1,640 yards and 19 touchdowns in 2012 while also recording 53 receptions for 610 yards ...

As a junior he rushed for 1,176 yards and 12 touchdowns ... Lettered in football, baseball, and track ... Played for Coach Bobby Alston ... Nickname is "Sugga Shane".

Personal: Shane Tucker ... Parents: Anthony and Conner Tucker ... Born: 8/17/95 ... Major: Liberal Studies.

			CAR	EER SI	ATISTI	cs		
Rushing	G	Att	Yds	TD	Lg	Avg/C	Avg/G	
2013	5	44	241	5	48	5.5	48.2	
2014	12	97	486	8	44	5.0	40.5	
2015	10	117	383	2	27	3.3	38.3	
Total	27	258	1110	15	48	4.3	41.1	
Receiving	G	Rec	Yds	TD	Lg	Rec/G	Avg/C	Avg/G
2013	5	1	4	0	4	0.2	4.0	0.8
2014	12	25	351	4	52	2.1	14.0	29.2
2015	10	13	126	1	33	1.3	9.7	12.6
Total	27	39	481	5	52	1.4	12.3	17.8
	_ 10							





Freshman *I* Wide Receiver *I* 6-0 *I* 185 Nashville, TN (East Nashville Magnet HS)

2015: Took a redshirt year.

High School: Rated a three-star recruit and the No. 44 player in the state by 247Sports ... Career numbers were 4,823 yards passing, 44 touch-down passes, 2,327 rushing yards and 25 touchdowns ... Earned TSWA first team all-state honors in 2013 and 2014 ... Was two-time all-city, all-district, all-midstate, and all-metro ... Played nine games his senior year before suffering a season-ending knee injury ... Through nine games he accounted for 2,098 yards and 27 touchdowns ... As a junior, he had 2,950 yards of total offense to go with 25 touchdowns in leading East Nashville to a 9-3 record and second round of the 3A playoffs ... Lettered four years in football and basketball ... Played for Coach Brian Waite.

Personal: Isiah Upton ... Parents: Roger Evan and Yolanda Upton ... Born: 2/15/97 ... Major: Undecided.



Freshman / Quarterback / 6-3 / 170 Suwanee, GA (North Gwinnett HS)

2015: Took a redshirt year.

High School: 2014 second team all-state, first team all-region and voted the Gwinnett County Quarterback of the Year ... Completed 194 of 317 passes for 3,142 yards and 34 touchdowns his senior year for North Gwinnett ... In 2014 season opener against No. 1 McEachern he tossed seven touchdowns (third most in Georgia football history), completed 38 of 48 passes, and threw for 498 yards to lead the upset win ... Also had 353 yards passing and seven touchdowns in win over Duluth ... As a junior he filled in for the starter and completed 48 of 74 passes for 660 yards and six touchdowns ... Had a total of 40 touchdown passes for his career ... Lettered four years in football ... Played for Coach Bob Sphire.

Personal: John A. Urzua ... Parents: Alejandro Urzua and Lindsey Page ... Born: 4/29/97 ... Major: Undecided.



2015: Played and started all 12 games ... Enters bowl game ranked sixth on the team in tackles with 48 ... Also has 6.5 TFLs, two sacks, three hurries and two pass breakups ... Is second among linebackers

with 635 snaps played, including a season-high 86 against Marshall ... Had four tackles and a hurry at Alabama ... Credited with a sack and two TFLs in win over Charlotte ... Collected nine tackles, including a sack at Illinois ... Led team with nine tackles, including 2.0 TFLs in win over North Texas.

2014: Played in all 12 games and earned nine starts ... Finished sixth on the team with 53 tackles, including 1.0 TFLs, three hurries and two pass breakups ... Led the team with three fumble recoveries and ranked 10th nationally ... Was third among linebackers with 615 total snaps, including a season-high 83 against WKU ... Had three tackles, including a TFL against Savannah State to go with a 20-yard fumble return for a touchdown ... Added five tackles at Minnesota ... Shared the team lead in tackles with nine against WKU (8 solos) ... Had six stops at Memphis ... Added seven tackles against USM ... Credited with six stops and a pass breakup at Marshall ... Had seven tackles and a fumble recovery against UAB ... Added five tackles against BYU ... Had a fumble recovery at FIU.

Mississippi Gulf Coast CC: Enrolled at Middle Tennessee in January 2014 ... Played at Mississippi Gulf Coast with fellow signee Cavellis Luckett ... Team finished 8-2 and ranked ninth nationally in 2013 ... Finished 2013 with 83 tackles, 3.5 sacks, 14 TFLs, two fumble recoveries, one forced fumble, an interception and two pass breakups ... Had double digit tackles three times and earned MACJC Defensive Player of the Week honors on Oct. 8, 2013 ... Had 49 tackles, two fumble recoveries as a freshman.

High School: Earned all-district honors in football at Whitewater High School ... Registered 15 touchdowns his senior year and totaled 95 tackles as a junior.

Personal: Tomoyuki Treymon Wafford ... Parents: Douglas and Shunaca Byars ... Born: 8/15/93 ... Major: Liberal Studies.

CAREER STATISTICS													
Tackles	; G	UA	Α	Total	TFL	Yds	QBS	YDS	PD	FF	FR	INT	
2014	12	38	15	53	1.0	1	0	0	2	0	3	0	
2015	12	31	17	48	6.5	19	2.0	10	2	0	0	0	
Total	24	69	32	101	7.5	20	2.0	10	4	0	3	0	



#16

#9

r-Sophomore / Wide Receiver / 5-9 / 161 Raleigh, NC (Hargrave Military Academy)

2015: Played in six games ... Has two receptions for 12 yards ... Saw action in 58 total plays, including a season-best 23 against Charlotte ... Also sees time on special teams.

2014: Played in one game and had eight total snaps ... Only game played was season opener against Savannah State.

2013: Took a redshirt year ... A walk-on.

fristan

High School: Lettered in football, basketball and track at Southeast Raleigh High School ... Was all-conference in football and basketball and all-area in football ... As a senior he hauled in 39 passes for 801 yards and eight touchdowns and had over 1,000 all-purpose yards ... At Hargrave Military in 2012 he led team with four interceptions while adding more than 400 yards in returns ... Played for Daniel Finn at Southeast Raleigh and Troy Davis at Hargrave.

Personal: Tristan Tyrell Walker ... Parents: William Walker (grandfather) and mother Torra Walker ... Born: 5/11/94 ... Major: Liberal Studies.

			CAR	EER ST	ATISTI	cs		
Receiving	G	Rec	Yds	TD	Lg	Rec/G	Avg/C	Avg/G
2015	6	2	12	0	10	0.3	6.0	2.0



2015: Took a redshirt year.

High School: Rated a three-star recruit by 247Sports ... Lettered in football and track at Dr. Phillips High School ... Named third team Class 8A all-state in 2014 by the Associated Press ... Also on the all-Sentinel team ... Played for Coach Rodney Wells ... Nickname is "Taz".

Personal: Vernon Lewis Walker ... Parent: Vernon Walker ... Born: 9/20/96 ... Major: Undecided.





Senior **/** Safety **/** 6-4 **/** 208 Duluth, GA (Itawamba CC)

Honors: 2014 – Named team's most improved safety for strength training following spring drills.

2015: Played and started eight games ... Enters bowl game with 26 tackles and four pass breakups ... Had four tackles and a pass breakup at Alabama ... Added 4.5 tackles in win over Charlotte ... Missed the Vanderbilt, WKU, FIU and LA Tech games with an injury ... Returned against Marshall and had five tackles and two pass breakups ... Added three tackles at FAU.

2014: Started all 12 games ... Ranked third on the team with a careerbest 67 total tackles, including a TFL ... Also had an interception, a forced fumble and four pass breakups ... Was second among safeties with 836 snaps played, including 80 or more in a game five times ... Registered four stops at Minnesota and had three solo tackles in win over WKU ... Collected nine tackles at Memphis to go with an interception, a TFL and a pass breakup ... Had two stops at ODU before leaving game with an injury ... Credited with nine solo stops and a forced fumble in win over USM ... Shared the team lead against UAB with eight tackles ... Had seven solo stops against BYU ... Led the team with 11 tackles at UTEP.

2013: Played in all 13 games and had 10 starts ... Ranked sixth on the team with 54 tackles to go with one interception, three pass breakups, two forced fumbles and a fumble recovery ... His 825 snaps ranked second among safeties ... Had six stops at UNC ... Made first start as a Blue Raider against Memphis and had three solo tackles ... Had nine tackles at FAU ... Registered four tackles and a fumble recovery at BYU ... Collected seven stops, a forced fumble and a pass breakup against ECU ... Had four tackles and first career interception at North Texas ... Credited with four stops and a pass breakup against Marshall ... Had four solo stops at UAB ... Also had four tackles and a pass breakup against Southern Miss ... Registered five solo stops and a forced fumble against UTEP.

Itawamba: Ranked third on the team as a freshman with 74 tackles in 2012 in helping lead Itawamba to a 6-3 record ... Also had four interceptions and seven pass breakups while returning three kickoffs for 44 yards ... Earned all-state and all-region honors ... Played for Coach Jon Williams.

High School: Lettered in football and baseball at Duluth High School ... Had 62 tackles, five interceptions, three TFLs, four caused fumbles and a fumble recovery hi senior year ... Earned First-Team Defense All-County and Super 6 of Gwinnett County (GA) in football ... Also played baseball ... Played football for Coach Corey Jarvis.

Personal: Xavier Rashad Walker ... Parents: Stephanie and Asa Walker ... Born: 4/22/93 ... Major: Exercise Science.

				C	AREE	R ST	ATISTIC	cs				
Tackles	s G	UA	Α	Total	TFL	Yds	QBS	YDS	PD	FF	FR	INT
2013	13	37	17	54	0.0	0	0	0	4	2	1	1-0
2014	12	49	18	67	1.0	2	0	0	4	1	0	1-35
2015	8	15	11	26	0.0	0	0	0	4	0	0	0
Total	33	101	46	147	1.0	2	0	0	12	3	1	2-35



#46

r-Senior / Safety / 6-0 / 204 Abbeville, SC (Holmes CC)

Honors: 2015 – Named team's most improved safety following spring drills.

2015: Played in all 12 games and earned seven starts ... Enters bowl game with a career-best 66 tackles to rank second on the team ... Also has a TFL, three pass breakups and a fumble recovery ... Made move from linebacker to safety in the spring ... Credited with four tackles in win over Jackson State ... Collected six tackles and a pass breakup at Alabama ... Had four tackles and a fumble recovery in his first career start against Charlotte ... Turned in five stops at Illinois ... Led team with eight tackles against Vanderbilt ... Paced the Raiders with 10 tackles at WKU ... Had seven stops in win over FIU ... Added nine tackles and two pass breakups in win over Marshall.

2014: Played in all 12 games ... Finished with 36 total tackles, including a TFL and a pass breakup ... Was in on 458 total snaps, including a season-high 63 against UAB ... Led the Blue Raiders with seven tackles and a TFL against Savannah State ... Turned in three solo stops in win over WKU ... Had five tackles at Marshall ... Added seven solo stops in win over UAB ... Had three tackles against BYU ... Credited with four stops and a pass breakup at UTEP.

Holmes CC: Enrolled at Middle Tennessee in January 2014 ... Collected 68 tackles in nine games at Holmes Community College in 2013 ... Had three games of double digit tackles ... Was the MACJC Player of the Week on Oct. 17 following a 13-tackle performance against Hinds ... Played nine games in 2012 and had 70 stops and an interception.

High School: Lettered in football and basketball at Abbeville High School ... Played in the 2010 Shrine Bowl ... Earned all-state, all-region and player of the year honors.

Personal: La'Quavas Montez Watt ... Parents: Ben Williams and Connie Coleman ... Born: 7/24/93 ... Major: Liberal Studies.

CAREER STATISTICS													
Tackles G UA A Total TFL Yds QBS YDS PD											FR	INT	
2014	12	24	12	36	1.0	2	0	0	1	0	0	0	
2015	12	49	17	66	1.0	3	0	0	3	0	1	0	
Total	24	73	29	102	2.0	5	0	0	4	0	1	0	
		I YK	LEEN										
	1	11	ΪΓI	י ר								120	
100	1	I N	/ト	15							- +	[57	

r-Senior **/** Defensive End **/** 6-0 **/** 258 Buena Vista, GA (Marion County HS)

Honors: 2014 - Earned Academic Achievement Award at the RCA's.

2015: Played in 10 games ... Most all of his 74 snaps have come on special teams ... Has four tackles on the season ... Owns one stop each against Vanderbilt, WKU, LA Tech and FAU.

2014: Played in seven games ... Moved from linebacker to defensive end for the last three games of the year due to injury to Alexandro Antoine ... Finished with five tackles on the season ... Played 59 total snaps on the season with 32 coming in the final two games ... Had two special teams tackles at Memphis and also against ODU ... Collected one stop at UTEP.

2013: Played in all 13 games ... Finished with 14 tackles on the season, including 1.5 TFLs ... Played 187 total snaps, including a season-high

37 at North Texas \ldots Had two solo tackles against WCU \ldots Also had two stops against FIU \ldots Credited with two tackles, including a TFL in win over UTEP.

2012: Played in all 12 games ... Finished the year with four tackles to go with a fumble recovery and a forced fumble ... Most of his 108 snaps came on special teams ... Two of his stops came on special teams ... Had a season-high 17 plays against North Texas ... Had two tackles and a forced fumble against FAU.

2011: Took a redshirt year.

High School: Earned first team all-state and all-region and all-county honors after rushing for 1,098 yards and 10 touchdowns in 2010 ... Rushed for 223 yards in the first round of the 2010 state playoffs ... Helped lead team to a 10-2 record his senior year and a region championship ... Also rushed for over 1,000 yards as a junior ... Lettered in football, basketball, and track ... Played for Coach Mike Swaney.

Personal: Ykeem Rashad Wells ... Parent: Lucinda Minion ... Born: 1/31/92 ... Major: Liberal Studies.

CAREER STATISTICS Tackles G Yds QBS PD FF FR Blk UA Α Total TFL YDS 2012 12 2 2 4 0 0 0 0 0 0 1 0 2013 13 7 7 14 1.5 1 0 0 0 0 0 5 0 2014 7 4 1 0 0 0 0 0 Ο 0 10 0 0 0 2015 З 1 4 0 0 0 0 0 42 16 1.5 0 0 0 Total 11 27 1 1 0 1



reshman / Wide Receiver / 5-10 / 185	
inson, AL (Clay-Chalkville HS)	

2015: Took a redshirt year.

High School: Rated a three-star recruit by 247Sports ... Ended his career as Clay-Chalkville's all-time leading rusher with 3,53 yards ... Named second team all-state by the Alabama Sports Writers Association in 2014 after helping lead Clay-Chalkville to a state championship and rushing for 1,428 yards and 19 touchdowns ... Against Niceville (Fla.) on ESPNU he rushed 12 times for 116 yards and a touchdown and had ESPN SportsCenters No. 1 Play of the Day when he ran over a safety on his 44-yard touchdown run ... Was selected to play in the 2014 Alabama-Mississippi All-Star game ... As a junior he rushed for 1,181 yards and had a 9.2-yard per carry average (130 attempts) ... He rushed for 903 yards on 101 carries as a sophomore ... Also lettered in basketball ... Played football for Coach Jerry Hood.

Personal: Terelle Lee West ... Parent: Angel Wedgeworth ... Born: 1/15/97 ... Major: Undecided.





r-Sophomore / Fullback / 5-10 / 226 Lenoir City, TN (Lenoir City HS)

2015: Played in three total games and was in on seven snaps ... Has five carries for 37 total yards on the season ... Turned in 27 rushing yards on three attempts against Jackson State ... Had two carries for 10 yards against Charlotte.

2014: Took a redshirt year.

High School: Lettered in football, basketball and track at Lenoir City High School ... Was all-county, all-district, and all-region three straight years ... Led team in tackles as a sophomore (105), junior (111), and senior (125) ... Played for coach Mike Zeller.

Personal: Jordan Tyler Willis ... Parents: Tim and Melinda Willis ... Born: 6/12/95 ... Major: Mechatronics Engineering.



r-Junior / Defensive End / 6-0 / 250 Powder Springs, GA (McEachern HS)

2015: Played in one game ... Had seven snaps in win over North Texas.

2014: Walked on to Middle Tennessee.

2012-13: Attended Nassau Community College.

High School: Lettered in football at McEachern High School (GA).

Personal: Azar Quentin Wilson ... Parents: Quentin Wilson and Norissa McPherson ... Born: 12/22/93 ... Major: Liberal Studies.





r-Senior / Fullback / 6-2 / 242 Memphis, TN (Kirby HS)

2015: Played in two games ... Saw action in 19 total snaps, including 12 against Charlotte ... Missed the rest of the season with an injury.

2014: Played in 10 games ... Saw action in 88 total snaps with a seasonhigh 20 against ODU ... Made his season debut against WKU on special teams.

2013: Played in 11 games ... Was in on 75 total snaps, including a season-high 17 against WCU ... Most of his play has come on special teams.

2012: Played in two games ... Saw action against FAU and Memphis ... Had three snaps against FAU.

2011: Took a redshirt year.

High School: Lettered in football at Kirby High School ... Named second team all-state as an offensive lineman in 2009 and was all-region as a defensive end in 2010 ... Had 68 tackles and six sacks as a senior ... Team captain in 2010 ... Played for Coach Jeremy Stewart.

Personal: William Kantrell Wilson ... Parents: Terry and Patricia Wilson ... Born: 9/5/93 ... Major: Mass Communication with minor in athletic coaching.





COACHES & Support



STOCKSTILL

Head Coach *I* 10th Season *I* 64-60 Record *I* 5th Bowl 2-Time Conference Coach of the Year

Winning on the field, off the field and having a first-class football program from top to bottom is the goal of any University at the highest level of intercollegiate athletics. That is exactly what Middle Tennessee has as a result of the leadership of Head Coach Rick Stockstill.

In his 10th season at the helm of the Blue Raiders and among the longest tenured coaches in the country, Stockstill has captured a league title, won the 2009 New Orleans Bowl, made five bowl appearances, been bowl eligible seven times, earned two public recognition awards from the NCAA for APR success, appeared on television 92 times, produced six of the top eight crowds in Floyd Stadium history, and had back-to-back eight-win seasons for the first time in 21 years.

Under his watch, the Blue Raiders have also produced six all-Amer-

ican's, including one academic all-American, three defensive players of the year, and two bowl game MVP's. Middle Tennessee also became the first Sun Belt team to win 10 games in a season, and set the Floyd Stadium single-game attendance record. He also has four NFL Draft picks with Erik Walden in 2008, Chris McCoy in 2010, Rod Issac in 2011, and Jimmy Staten in 2014.

The veteran leader put the Blue Raiders in the 2015 Popeyes Bahamas Bowl after going an impressive 4-0 in the month of November behind a record-setting offense and a bend-but-don't break opportunistic defense. The Blue Raiders produced 13 players honored by Conference USA for postseason awards, including four first team members, four on the All-Freshman Team and the league's Freshman of the Year in Brent Stockstill.

After winning eight games in 2012 and being left out of a bowl game, Stockstill showed his bounce back ability once again by leading the Raiders to another eight-win season and a trip to the Bell Helicopter Armed Forces bowl. The Blue Raiders were among the national leaders in turnovers gained (5th), turnover margin (T12th), fewest penalties (14th), third down conversions (25th) and rushing (31st).

Some regard the 2012 season as his best coaching job after leading the Blue Raiders to the nation's biggest win improvement from the previous year. His seventh MT squad went 8-4, won an FBS school record five road games, received votes in the ESPN/ USA Today Coaches Poll three straight weeks, and

upset ACC Coastal Division Champion Georgia Tech. Along the way, he produced a freshman all-American, eight all-conference players, and a national offensive player of the week.

In 2010, Stockstill's team battled back from a tough start to make back-toback bowl games for the first time in school history. The coach also had an Academic All-American in Jeremy Kellem, the SBC Defensive Player of the Year in Jamari Lattimore, and a total of nine players who were recognized on the All-Conference team.

The 2009 season was one for the record books as that squad accomplished what few believed possible with an FBS-record 10 wins, a final ranking of 33rd nationally in the ESPN/USA Today Coaches poll, a bowl victory, a seven-game winning streak, the most Sun Belt victories in school history, five road victories, and a second straight undefeated month of November. It all resulted in Stockstill being named Sun Belt Conference Co-Coach of the Year and 11 players earning All-Conference honors, including co-Defensive Player of the Year Chris McCoy, who was taken in the 7th round of the NFL Draft by the Miami Dolphins. To top things off, quarterback Dwight Dasher earned New Orleans Bowl MVP honors and became just the fourth player in NCAA history to pass for more than 2,500 yards and rush for 1,000 yards in the same season.

Stockstill, who owns upsets over Maryland (2008 and 2009) and Georgia Tech (2012), has also shown a commitment to academics during his tenure. The Blue Raiders have gone from an APR score of 892 to a very impressive 992, the biggest increase of any program in the country. The Blue Raiders were also crowned with the Sun Belt Conference Academic Award on two occasions (2006-07, 2007-08) and earned two public recognition awards

from the NCAA for APR success (2011, 2012). For his efforts, Stockstill was inducted as an honorary member into Phi Kappa Phi Honor Society in April 2010.

After 24 years as an assistant, Stockstill was given the chance to run his own program, and all he did was lead the Blue Raiders to a 2006 Sun Belt Conference championship, help set a new single-season attendance record, and take the program to its first postseason bowl game in the I-A era. Taking a Middle Tennessee team predicted to finish sixth in the Sun Belt during the preseason to a league title, Stockstill ended up as the 2006 Sun Belt Conference Coach of the Year and the Tennessee Sports Writers Association Coach of the Year while also garnering that honor from ESPN.com.

Stockstill's teams have amassed the top four tackles for loss and quarterback sack totals in school history and has produced the conference's top touchdown scorer twice. Individual players have 83 All-Conference honors, two Player of the Year Awards, four different National Player of the Week winners, and a Freshman of the Year.

During the 2006 championship run, Stockstill and his staff developed an All-American, 11 All-Conference players, 11 SBC Player of the Week winners, a consensus National Defensive Player of the Week (Damon Nickson won the Walter Camp and the Bronco Nagurski awards), and the school's all-time sacks leader (Erik Walden). Much of the team's success was attributed to their play on the road that year; the Blue Raiders won four conference road games. Only 10 other teams nationally could stake that claim.

Along with his extensive background in collegiate coaching circles, the driven and determined Stockstill has had the advantage of working alongside some of the greatest minds in college football history.

Stockstill, who made his way to Murfreesboro after spending the previous two years at South Carolina, has worked with legendary coaches Lou Holtz, Steve Spurrier, Danny Ford, Tommy Bowden, Ken Hatfield, and Tommy West.

Stockstill demonstrated the ability to develop and coach big-time players throughout his

career as an assistant. He joined the Gamecock staff in December 2003 and immediately made an impact in recruiting. Stockstill coached the Gamecock tight ends and served as recruiting coordinator in 2005 and was the wide receivers coach in 2004.

Before joining Holtz's staff at South Carolina, Stockstill was the offensive coordinator at East Carolina in 2003.

In his first year at South Carolina, Stockstill coached Troy Williamson to one of the best seasons ever for a Gamecock receiver. Williamson made 43 receptions for 835 yards (75.9 per game average) and seven touchdowns. Williamson's 835 receiving yards put him among the single-season leaders at USC, along with his seven touchdowns. Williamson was taken as the seventh pick in the 2005 NFL Draft by the Minnesota Vikings.

In addition to his on-field coaching at Carolina, Stockstill coordinated the signing of a top-20 recruiting class for the Gamecocks in his first season and was recognized as one of the top 25 recruiters in the nation by Rivals. com.

From 1989 to 2002, Stockstill was on the coaching staff at Clemson, where he helped lead the Tigers to some of their most proficient offensive performances in school history. He served in a variety of capacities during his tenure with Clemson, working as recruiting coordinator, wide receivers coach, co-offensive coordinator, passing game coordinator, and quarterbacks coach. One of his prize pupils was All-America wide receiver Rod Gardner, who was the number 15 pick of the 2001 NFL Draft. Stockstill played an integral role in Clemson's offense, which set more than 100 school records from 1998 to 2002.

Stockstill is credited with recruiting Clemson's all-time leading rusher (Raymond Priester), third all-time leading passer (Woodrow Dantzler), and

STOCKSTILL FILE

MIDDLE TENNESSEE

Season as Head Coach: 10th Record at MT/Overall: 57-55/57-55 Date Hired: December 12, 2005

PERSONAL

Birthdate: December 23, 1957 Hometown: Fernandina Beach, FL Spouse: the former Sara Fleischman Children: Brent and Emily Parents: Joel Stockstill and Kris Stockstill

EDUCATION

High School: Fernandina Beach, 1977 College: Florida State, B.S. Physical Ed., 1982

PLAYING EXPERIENCE

Quarterback at Florida State, 1977-82 (honorable mention All-American; played in three bowl games and the East-West Shrine Bowl and the Japan Bowl)

COACHING EXPERIENCE

- 1983-84: Bethune-Cookman (Off. Coord./QB) 1985-88: UCF (Asst. Head Coach/WR) 1989-92: Clemson (Quarterbacks) 1993: Clemson (QBs/Passing Game Coordinator) 1994-95: Clemson (Co-Offensive Coord./WR) 1996-98: Clemson (Wide Receivers) 1999-2002: Clemson (WR/Recruiting Coord.) 2003: East Carolina (Offensive Coordinator/QB) 2004: South Carolina (WR/Recruiting Coord.) 2005: South Carolina (TE/Recruiting Coord.)
- 2006-Present: MT (Head Coach)

HONORS

- 2004: Named a Top 25 recruiter by Rivals.com
- 2006: Named Sun Belt Conference Coach of Year
- 2006: Named TSWA Coach of Year
- 2006: ESPN.com's Sun Belt Coach of Year
- 2009: Named Sun Belt Conference Co-Coach of Year
- 2009: Named TSWA Coach of Year

NOTEWORTHY

Has coached or played under the likes of Bobby Bowden, Tommy Bowden, Danny Ford, Ken Hatfield, Lou Holtz, Steve Spurrier, Tommy West, and NFL Hall of Famer Larry Little ... In 2009, MT became the first SBC team to ever win 10 games.

number three and number four all-time leading receivers (Derrick Hamilton and Rod Gardner). As a coach, Stockstill has been a part of 17 bowl games, including five as a head coach.

Stockstill also has coaching experience at the University of Central Florida (1985-88), where he tutored wide receiver Shawn Jefferson, who went on to a 13-year career in the NFL, and at Bethune-Cookman College (1983-84).

Born Dec. 23, 1957 in Sidney, Ohio, Stockstill grew up in Georgetown, Ky., and then moved to Fernandina Beach, Fla., where he was inducted into the Fernandina Beach Hall of Fame in 2006. He was a three-year letterman at Florida State as a quarterback, where he was team captain and earned Honorable Mention All-America honors in 1981 under Coach Bobby Bowden. During his career at FSU, the Seminoles had two top-10 final Associated Press rankings and had wins over powers Notre Dame, Pittsburgh, Ohio State, and Nebraska. Stockstill, who received his bachelor's degree from FSU in 1982, made three bowl trips with the Seminoles.

Stockstill and his wife, the former Sara Fleischman, have a son, Brent, and a daughter, Emily.

BOWL GAMES AS A COACH (17)

YEAR	SCHOOL	TITLE	RECORD	BOWL
2015	Middle Tennessee	Head Coach	7-5	Bahamas
2013	Middle Tennessee	Head Coach	8-5	Armed Forces
2011	Middle Tennessee	Head Coach	6-7	GoDaddy.com
2009	Middle Tennessee	Head Coach	10-3	New Orleans
2006	Middle Tennessee	Head Coach	7-6	Motor City
2005	South Carolina	Assistant Coach	7-5	Independence
2002	Clemson	Assistant Coach	7-6	Tangerine
2001	Clemson	Assistant Coach	7-5	Humanitarian
2001	Clemson	Assistant Coach	9-3	Gator
1999	Clemson	Assistant Coach	6-6	Peach
1998	Clemson	Assistant Coach	7-5	Peach
1996	Clemson	Assistant Coach	7-5	Peach
1996	Clemson	Assistant Coach	8-4	Gator
1993	Clemson	Assistant Coach	7-5	Peach
1992	Clemson	Assistant Coach	9-2-1	Citrus
1991	Clemson	Assistant Coach	10-2	Hall of Fame
1989	Clemson	Assistant Coach	10-2	Gator

BOWL GAMES AS A PLAYER (3)

1977	Florida State	Tangerine	
1980	Florida State	Orange	
1981	Florida State	Orange	

ACCOMPLISHMENTS UNDER STOCKSTILL

- 2015 Led team to Popeyes Bahamas Bowl
- 2015 Had a Freshman All-American and the C-USA Freshman of the Year
- 2014 Led team to bowl eligbility for 5th time in last 6 years
- 2013 Led team to the Bell Helicopter Armed Forces Bowl
- 2013 First in 21 years to win eight games in back-to-back seasons
- 2012 Engineered the nation's biggest win improvement at +6
- 2012 Led Raiders to 21-point upset win at ACC Coastal Division Champ Georgia Tech
- 2012 Led MT to school FBS record 5 road wins
- 2012 MT received votes in ESPN/USA Today Coaches Poll a record 3 straight weeks
- 2011 New single-game home attendance record set against Georgia Tech
- 2010 Led team to GoDaddy.com Bowl for third bowl in five years
- 2010 Coached school's third Academic All-American (Jeremy Kellem)
- 2010 Coached the SBC Defensive Player of the Year (Jamari Lattimore)
- 2010 Inducted as honorary member of Phi Kappa Phi Honor Society
- 2009 Sun Belt Conference Co-Coach of the Year
- 2009 TSWA Coach of the Year
- 2009 Team became first in Sun Belt history to win 10 games
- 2009 Led team to New Orleans Bowl Championship
- 2009 Team had school-record 7 Sun Belt Conference wins
- 2009 Coached the SBC Defensive Player of the Year (Chris McCoy)
 - 2009 Coached the New Orleans Bowl MVP (Dwight Dasher)
- 2009 New single-game home attendance record set against Memphis
- 2009 Team set new single-season records in QB sacks and tackles for loss
- 2008 Set new single-season Floyd Stadium attendance record
- 2008 Coached a Walter Camp National Offensive Player of the Week winner
- 2008 Quarterback was given the National ESPN Helmet Sticker Award
- 2006 SBC Coach of the Year (first conference COY at MTSU since 1989) ■ 2006 - Sun Belt Conference Coach of the Year by ESPN.com
- 2006 TSWA Coach of the Year
- 2006 Rutherford County Reader Gridiron Glacier Award
- 2007, 2008 and 2010 Intercultural and Diversity Coach of the Year
- 2006 Sun Belt Conference Championship
- 2006 Led school to first-ever bowl game in the I-A era (Motor City)
- 2006 - One of just 10 teams in the country to win four road conference games
- 2006 Coached a Walter Camp and Bronco Nagurski National Player of the Week winner
- 2006 Seven wins were most by a first-year coach at MTSU since 1947
- 2006- Coached the ESPN.com SBC Defensive Player of the Year
- 2006 Set new single-season attendance record
- Improved team's APR dramatically from 892 to 992
- APR of 992 in 2013-14 ranked 7th highest in the nation
- Team won 2006-07 and 2007-08 Sun Belt Conference Academic Award
- 31 First Team All-Conference selections in 10 years
- Had 59 Player of the Week winners during his tenure
- A school-record 92 television games during his tenure
- Four NFL Draft picks as head coach (2008, 2010, 2011, 2014)
- Blue Raiders named National Team of the Week by CollegeSportsReport. com on 10/14/07



BIBEE Safeties **/** 8th Sea

Safeties **/**8th Season **/**8th Bowl Tennessee, 1977

David Bibee is in his second stint at Middle Tennessee, having joined Rick Stockstill's staff in 2008 after two years at Chattanooga. Bibee is in charge of the Blue Raider safeties for the eighth straight season.

Under Bibee's guidance, current safety Kevin Byard has turned into one of the best to don the blue and white. Byard, a first team all-conference pick in 2014 and 2015 and a three-time Jim Thorpe Award candidate, ranks first all-time at MT with 19 interceptions and owns the career mark in return yards with 377. After a career-high 106 tackles and five interceptions in 2013, Byard came back with six picks in 2014. Byard has registered 61 tackles and four interceptions in 2015.

Bibee was faced with breaking in two new starters in 2012 so he turned to Byard and Jajuan Harley. The pair registered 74 tackles each, combined for seven interceptions and forced three fumbles. Byard went on to earn FWAA Freshman All-American honors and Harley was a two-time Defensive Player of the Week winner.

The 2011 campaign saw the Blue Raiders rank 44th nationally in pass defense thanks to a career year by safety Eric Russell. Russell led the team in tackles and interceptions, while ranking second in tackles for loss.

Bibee's 2010 unit was once again very solid behind the play of All-Conference pick Jeremy Kellem, Kevin Brown, and Derrick Crumpton. The threesome combined for 15 pass breakups and helped the Blue Raiders have the nation's 30th ranked pass defense.

In 2009, his safeties had eight interceptions, nine tackles for loss, 12 breakups, three sacks, and three fumble recoveries in helping the Blue Raiders finish second in the Sun Belt in pass defense. Kellem and Brown were 4th and 6th on the team in tackles, and Kellem earned First Team All-Conference honors.

Bibee, who has 34 years of coaching experience including 27 on the collegiate level, has served as an assistant coach at Ole Miss, North Alabama, Middle Tennessee, Austin Peay State, Appalachian State, South Carolina, Tennessee Tech, Clemson, East Tennessee State, and Chattanooga.

He has coached a Super Bowl Most Valuable Player in former Dallas Cowboys cornerback Larry Brown, seven All-Americans including the Blue Raiders' all-time tackles for loss leader Dennis Mix, and nine NFL draft picks. His list of draft picks coached includes former Blue Raider great James Griffin; Clemson safety Antwan Edwards, a first-round selection by the Green Bay Packers; and former Baylor High School and Virginia kicker Kurt Smith of the San Diego Chargers. Bibee has also had five different safeties at MT earn conference player of the week honors.

Prior to his stint at Chattanooga, Bibee worked in the local high school ranks as head football coach at Baylor School in Chattanooga from 2000 to 2005. He guided the Red Raiders to the Division II state semifinals in 2000 and 2005. After the 2005 season, Baylor defensive lineman Jacques Mc-Clendon was elected Division II Class AAA Mr. Football Lineman of the Year and was later drafted by the Indianapolis Colts in the fourth round.

McClendon received a scholarship to play football at the University of Tennessee, and 24 other players went on to sign scholarship agreements.

Bibee's coaching career began at Tennessee, where he served as a student assistant for Coach Bill Battle. He moved on to the staff at Ole Miss in 1978.

He left Ole Miss to coach the defensive secondary and work as recruiting coordinator at North Alabama for one year and held the same positions for one year at Middle Tennessee (1980).

Sparky Woods hired Bibee at Appalachian State in 1984 to be his assistant head coach, recruiting coordinator and secondary coach. Bibee helped the Mountaineers compile a 38-19 overall record during that span, with back-to-back Southern Conference titles in 1986 and 1987.

Bibee joined Woods at South Carolina in 1989 to work as assistant head coach, co-defensive coordinator, and secondary coach.

He was part of Mike Hennigan's first coaching staff at Tennessee Tech in 1996, holding the posts of defensive backs coach and recruiting coordinator for the Golden Eagles for one season. He coached alongside former Atlanta Falcon Head Coach Mike Smith.

Prior to heading to the Baylor School, Bibee coached the secondary and outside linebackers at Clemson from 1997 to 1999, where he was on staff with Stockstill. Working for head coach Tommy West, Bibee helped the Tigers to a Peach Bowl berth in 1997.

Bibee is a 1977 graduate of the University of Tennessee, where he earned a bachelor's degree in health education. He played football for the Volunteers from 1973 to 1976 and was a member of the 1973 Gator Bowl team and the 1974 Liberty Bowl squad.

Bibee is married to the former Lisa Carter of Savannah, Tenn. The couple has three daughters, twins Ashlee and Allison, and Lindsay, and five grandchildren.



Wide Receivers *I* 1st Season *I* 6th Bowl Auburn, 2011

Kodi Burns is in his first season on Rick Stockstill's staff as an assistant coach for the Blue Raiders. Burns currently coaches the Middle Tennessee receivers.

In his first season at Middle Tennessee, Burns led two all-conference receivers to multiple school records. Freshman Richie James collected all-conference first team and freshman team honors with his single season school record 100 receptions and 1,220 receiving yards, both of which led all freshmen nationally.

Senior Ed Batties, an all-conference second team selection, added 77 catches, the second most in MT single season history. He also totaled 960 yards and 13 touchdowns, another new single season school record.

Burns comes to Middle Tennessee after one season as the running backs coach at Samford where the Bulldogs finished 7-4. Burns coached sophomore Denzell Williams to first team all-conference honors after he rushed for 918 yards and 16 touchdowns, and led the SoCon in scoring.

Burns spent the 2013 season as an offensive graduate assistant at Auburn, working under head coach Gus Malzahn and offensive coordinator Rhett Lashlee. Burns was a part of the staff that took Auburn from a 3-9 record in 2012 to a 12-2 mark in 2013. The 2013 Tigers won the Southeastern Conference title, and played in the BCS National Championship game.

In his season on the Auburn staff, Burns helped coach and develop Heisman Trophy finalist Tre Mason, as well as wide receiver Sammie Coates, who ranked third in the nation in yards per catch. He also assisted with the implementation of the offensive system and with game planning while at Auburn.

Prior to coaching at Auburn, Burns spent the 2012 season working as an offensive graduate assistant under Malzahn and Lashlee at Arkansas State. During his only season at ASU, Burns helped lead the program to the Sun Belt Conference championship, posting a record of 10-3 overall and 7-1 in conference play. The team also earned the program's first bowl win, defeating Kent State, 17-13, in the GoDaddy.com Bowl.

While working at Arkansas State, Burns helped coach Sun Belt Conference Offensive Player of the Year and all-time leading passer Ryan Aplin. He also helped coach Freshman All-America wide receiver J.D. McKissic.

Burns played both quarterback and wide receiver at Auburn from 2007 to 2010. During the 2010 season, Burns was a wide receiver on Auburn's BCS National Championship team. He also played in the Outback Bowl in 2009 and was the Most Valuable Player of the Chick-fil-A Bowl in 2007.

Burns earned his Bachelor of Science Degree in exercise science from Auburn in 2011. He is also currently pursuing his Master's Degree from Auburn.



Recruiting Coord./Corners / 7th Season / 4th Bowl Nicholls State, 2003

Steve Ellis is in his seventh season on Rick Stockstill's staff and his first as recruiting coordinator. Ellis is handling the cornerbacks for the seventh straight year.

In 2015, Ellis led a group of cornerbacks that collected six interceptions and 31 pass breakups, led by three interceptions and 13 pass breakups from second team All-C-USA pick Jeremy Cutrer. Sophomore Michael Minter finished fifth on the team in tackles with 50 despite missing the first two games of the season.

Ellis, who spent his first two years as cornerbacks coach and special team's coordinator for the Blue Raiders, took over the role of defensive coordinator in January 2011. Ellis then had the title of co-defensive coordinator/ cornerbacks coach from 2012 to 2014.

Under the direction of Tyrone Nix and Ellis, the 2013 unit improved 29 spots in the national rankings for total defense while ranking fifth overall in turnovers gained and 17th in red zone defense. Ellis' cornerback group saw Kenneth Gilstrap and Jared Singletary produce career years while Sammy Seamster was one of the most improved players on the team. Seamster is currently in the NFL with the Miami Dolphins.

Ellis once again teamed with Nix in 2012 to make vast improvements on the Blue Raider defense. The unit improved 48 spots in the national rankings in scoring defense, 29 in rushing defense, and made a jump of 10 in total defense from 2011

Ellis produced a First Team All-Conference selection in Rod Issac and helped the defense lead the league in pass defense for a second consecutive season in 2010. Starters Issac and Arness Ikner accounted for four interceptions and 10 pass breakups, and Issac scored twice. Issac was also taken in the fifth round of the 2011 NFL Draft by the Jacksonville Jaguars.

Ellis' special teams were solid once again (with six blocked kicks) and produced First Team All-Conference picks in placekicker Alan Gendreau and punter Josh Davis.

In 2009, Ellis' cornerbacks had 152 tackles, nine interceptions, 12 tackles for loss, 2.5 sacks, and 21 pass breakups on their way to leading the Sun Belt Conference in pass defense and interceptions. Seniors Marcus Udell and Alex Suber were tabbed First Team All-Conference as Udell led the league with seven interceptions and Suber had 12 pass breakups while ranking 28th nationally in passes defended.

His special teams blocked eight kicks, hit 18 of 22 field goal attempts, had 1.119 yards in kick returns, downed 22 punts inside the 20-yard line, and had seven punts of 50 yards or more. Sophomore placekicker Alan Gendreau earned First Team All-Conference honors.

Ellis made his way to Murfreesboro after serving the previous six seasons at Nicholls State, where he was the defensive coordinator his final three years. Ellis, who also served as the team's pro liaison and supervised academic progress, was the team's safeties coach in 2003 before taking over the linebackers in 2004 and 2005.

The Stringer, Miss., native became one of the youngest defensive coordinators in the country when he was named to the position prior to spring drills in 2006. He guided the Colonels to conference best marks in scoring defense and pass defense, and Nicholls finished the 2006 season ranked 19th nationally in total defense

In 2007, Ellis's unit led the Southland Conference in total defense, pass defense, and interceptions and was second in scoring defense. Overall,

NSU ranked 33rd nationally in total defense. In six seasons at Nicholls State, Ellis' players won seven First Team All-Conference honors, four National Player of the Week awards, three All-American honors, and two conference Newcomer of the Year awards and garnered a defensive player of the year accolade.

During the summer of 2008, Ellis participated in the NFL Coaches Fellowship Program with the Pittsburgh Steelers under Head Coach Mike Tomlin. Ellis worked with the defensive backs under the guidance of legendary defensive coordinator Dick Lebeau. He participated in the same program with the Buffalo Bills in 2010.

He started for three seasons for the Colonels as a defensive back before sitting out his senior season after suffering a knee injury during the fourth game of the 2002 campaign against Southern University. While with the Colonels. Ellis was named to the All-Southland Conference team all three seasons he played and registered over 200 career tackles and five interceptions for the Colonels. Ellis, the team captain in 2001, was second in the Southland Conference with 104 tackles during the 2000 season.

The 35-year old was a four-year letterman as a quarterback and defensive back at Stringer High School before continuing his playing days at Nicholls State. Ellis earned his bachelor's degree in secondary education from Nicholls State in 2003.

Ellis, and his wife Regina, have a daughter Deja and a son Caleb.



Offensive Coord./QBs / 5th Season / 6th Bowl Valdosta State, 2005

Buster Faulkner is in his fifth season on Rick Stockstill's staff and fourth as the programs offensive coordinator after being elevated to the post in February 2012. Faulkner is also in his fifth year as quarterbacks coach.

Under his tutelage, the Blue Raiders have amassed more than 5,000 yards of total offense in three consecutive seasons for the first time in school history while averaging 31.5 points a game. Through 12 games in 2015 the offense has amassed 5,504 yards, an MT record, while also totaling 411 points, just five shy of the current MT record.

Faulkner also led several record-setting individuals in 2015, as freshman quarterback Brent Stockstill led the way by setting new single season marks for passing yards, passing yards per game, completions, attempts, touch-

downs, 300-yard games and consecutive 300-yard games. Freshman receiver Richie James has caught a school record 100 passes for 1,220 yards, while senior wideout Ed Battles has brought down an MT record 13 receiving touchdowns under Faulkner in 2015. Stockstill and James are the first quarterback and receiver pairing in school history to amass 3,000 yards passing and 1,000 yards receiving in the same season.

The 2013 offense had the second most yards in school history, ranked 31st nationally in rushing, and 25th in third down conversion percentage. The offense also registered seven games of 200 or more yards rushing and had five different players top the 100-yard rushing mark. Quarterback Logan Kilgore became the first signal-caller in school history to have three straight 2,000-yard seasons with all three years coming under Faulkner.

In 2012, the unit keyed the Raiders' 8-4 season by re-establishing the running game and protecting the football. Middle Tennessee ranked 46th nationally in rushing and tied for 28th for fewest turnovers lost. The unit also had four games where they rushed for over 200 yards, produced three different 100-yard rushers, and had a Stockstill era best three scoring drives of 97 or more yards. Wide receiver Anthony Amos and center Micah James both earned first team all-conference honors.

In 2011, Faulkner took over the play-calling duties the final seven games. Faulkner's unit went on to record the fifth most yards of total offense.

Faulkner came to Murfreesboro after serving the 2010 season as offensive coordinator and quarterbacks coach at Murray State

In his lone season at MSU, Faulkner's offense broke 27 school records and finished first in the FCS in total plays, pass completions, and completion percentage. The Racer offense racked up nearly 5,000 yards and produced the first 500-yard passer, 200-yard rusher, and 200-yard receiver in the same game in FCS history. The Racers ranked fifth in total offense nationally in 2010 and the year prior to Faulkner's arrival MSU had a ranking of 115. In 2010, the Racers offense ranked first in the OVC and fifth nationally with

36.09 points per game, while also leading the league in passing offense and ranking fourth nationally with 313.5 yards per contest. The MSU quarter-backs led the country in completions and completion percentage. Under Faulkner's guidance, quarterback Casey Brockman had just six starts in 2010 but earned second team all-conference honors and was twice picked as the National Player of the Week. Brockman also garnered three DVC Player of the Weak wards on routs to finishing first in the league and

OVC Player of the Week awards en route to finishing first in the league and eighth nationally in passing yards per game. Brockman accounted for 313 yards of total offense per game.

Prior to joining the Racers staff, Faulkner spent the 2009 season as the quarterbacks coach at Central Arkansas. UCA's offense averaged 26.2 points a game and 215.8 yards a game through the air and was ranked in the Top 25 nationally in every offensive statistic

Faulkner's coaching career began at Valdosta State, where he served as a student assistant helping with the quarterbacks in 2005.

After one season with the Blazers, he served as an offensive graduate assistant at Georgia, working with the offensive line and quarterbacks Faulkner returned to Valdosta State in 2007 and served as the quarter-

backs coach for two seasons. In his first season, the Blazers went 13-1 and captured the Division II National Championship as quarterback Willie Copeland passed for 2,903 yards and 27 touchdowns.

Faulkner took over as the offensive coordinator for the Blazers in 2008. VSU averaged 380.8 yards a game in advancing to the quarterfinals as guarterback Chris Hart earned Freshman of the Year honors. Hart accounted for over 3,000 yards and 27 touchdowns.

As a player, Faulkner starred as a guarterback for Valdosta State from 2000 to 2003. In three years with the Blazers, he passed for 7,100 yards and 64 touchdowns while registering a 47-6 record. As a sophomore, Faulkner earned first-team all-Gulf South Conference

honors and honorable mention All-American accolades after going 327for-503 for 3,941 yards and 44 touchdowns in leading the Blazers to a 14-1 record and a spot in the National Championship game.

He played his senior season at Texas A&M-Commerce, where he passed for 2,861 and 16 touchdowns, while setting 10 school records. A native of Lilburn, Ga., Faulkner earned his bachelor's degree in history from Valdosta State in 2005.

Faulkner, and his wife, Tia, have one son, Harrison, and two daughters, Hadley and Haisley.



HICK MALLOR

Offensive Tackles/TE / 3rd Season / 17th Bowl Washington, 1983

Rick Mallory, a veteran coach who spent five seasons as a player in the NFL before beginning his coaching career, is in his third year as offensive tackles/tight ends coach at Middle Tennessee as a member of Rick Stock-still's staff.

Tight end Terry Pettis turned in a career year in 2015 with 28 catches for 593 yards and four touchdowns. He ranked seventh nationally in yards per reception (21.18) and hauled in five passes of 40 yards or more, including 76- and 75-yard touchdowns against Charlotte.

Despite having three different players record starts at left tackle in 2015, the group excelled in pass protection, allowing for a 3,678-yard season from signal-caller Brent Stockstill. True freshman Chandler Brewer, who started the first four games at left tackle, earned a spot on the C-USA All-Freshman team.

In 2014 the Blue Raiders ranked 31st nationally in rushing and had seven games of 200 or more yards on the ground, which was keyed by Mallory's tackles. Isaiah Anderson and Darius Johnson both earned second team all-conference honors to lead the offensive line.

The tackles and tight ends played a major role in the Blue Raiders owning the 31st best rushing attack in the country and producing the most rushing yards at MT since 2002. Under Mallory, the group also helped open holes for five different players to record 100-yard rushing games, while tight end Jacob Corbaley turned in a career year.

Mallory, who has 21 years of college coaching experience, joined Stockstill's staff after spending the 2012 season working in the high school ranks and the 2011 campaign as the offensive line coach at UAB.

Prior to his one-year stint at UAB, Mallory was the director of football operations at Wyoming in 2010 before serving 10 years as the offensive line coach at the University of Memphis.

Preceding his time in Memphis, Mallory was the tight ends coach at the University of Washington, his alma mater, from 1993-98.

From 2000-09 when Mallory was on the staff at Memphis, the Tigers earned five bowl berths in those 10 seasons.

In 2009, Mallory's offensive line helped pave the way for senior running back Curtis Steele to earn first-team All-Conference USA honors as Steele finished No. 7 in the NCAA in rushing and scoring. Memphis ranked No. 3 in Conference USA in rushing offense in 2009, gaining an average of 158.8 yards per game on the ground. Mallory's '09 offensive line allowed an average of only 1.42 sacks per game to rank No. 35 in the NCAA.

The 2008 Tiger offense ranked 22nd in the nation in rushing offense and 26th in total offense, while ranking 21st in fewest sacks allowed. The year prior in '07, Memphis ranked No. 13 in the NCAA in passing offense, No. 23 in total offense and No. 10 in fewest sacks given up.

From 2002-05, Mallory's offensive line unit blocked for running back DeAngelo Williams, who earned All-America honors in both 2004 and 2005. The 2005 Tiger offense ranked fifth in the nation in rushing offense, and the 2004 edition ranked ninth in total offense. In four of his last six seasons at Memphis, Mallory's offensive line led Conference USA in fewest sacks allowed.

During his time at Memphis, he coached six first-team All-Conference USA offensive linemen, one second-team selection, four third-team honorees and five Conference USA All-Freshman team choices.

Prior to Memphis, Mallory coached at Washington for seven seasons, beginning as a graduate assistant coach in 1992. He became a full-time assistant in `93, coaching the tight ends and special teams from 1993-98. The Huskies earned five bowl berths over that seven-year period

Mallory was a three-year letterman at Washington from 1981-83. As a freshman and sophomore, Mallory played tight end. His junior year, Mallory was converted to offensive guard, and he went on to earn All-Pacific 10 Conference honors his senior season of 1983.

Following his college playing career, the Tampa Bay Buccaneers selected Mallory in the ninth round of the 1984 NFL Draft. He played for the Buccaneers for five seasons from 1984-88.

He and his wife Shannon have three grown sons: Ryan, Adam and Cameron; and three daughters, Naomi, Fiona, and Layla. Mallory earned a bachelor's degree in political science from Washington in 1983.



Defensive Coord./LB / 4th Season / 14th Bowl Southern Miss, 1995

Tyrone Nix, one of the most respected coaches in the country, is in his fourth season at Middle Tennessee. Nix, who became the team's defensive coordinator in 2015, served as co-defensive coordinator and linebackers coach on Rick Stockstill's staff his first three seasons.

Nix, who coached on the same staff as Stockstill at South Carolina in 2005, made his way to Murfreesboro after four years at Ole Miss.

Under Nix's leadership in 2015, linebacker T.T. Barber and safety Kevin Byard both earned first team all-conference honors while cornerback Jeremy Cutrer earned second team honors and defensive tackle Pat McNeil and linebacker Cavellis Luckett were named honorable mentions. Linebacker Darius Harris also made an appearance on the all-conference freshman team.

The 2015 defense ranked 5th nationally in redzone defense (0.711), 7th in defensive touchdowns (4) and 14th in interceptions (16) while also forcing 24 total turnovers.

In 2014, Nix had five defensive players honored in the post-season by Conference USA. Safety Kevin Byard was a first team pick, linebacker T.T. Barber earned second team honors, while defensive end Shubert Bastien and tackle Pat McNeil were on the honorable mention team. Rookie DJ Sanders had a spot on the All-Freshman team.

The Blue Raider defense once again continued an upward trend under Nix in 2013. The group improved 29 spots in the national rankings from 2012 in total defense, ranked fifth overall in turnovers gained, and were 17th in red zone defense. Linebacker T.T. Barber, a first team all-conference pick, ranked 35th nationally in total tackles and ninth in fumble recoveries while safety Kevin Byard became the NCAA's active leader in interception return yards. DT Jimmy Staten was taken in the 5th round of the NFL Draft by the Seattle Seahawks.

In his first season at Middle Tennessee, Nix's 2012 defense made huge strides in all areas. The unit improved 48 spots in the national rankings in scoring defense, 29 in rushing defense, and made a jump of 10 in total defense from 2011. He also had a FWAA Freshman All-American in safety Kevin Byard, along with all-conference performer Omar McLendon at defensive end.

In four seasons under Nix, the Ole Miss defense was among the nation's best in tackles for loss and sacks. The unit tied for the nation's lead in TFLs in 2008 and topped the Southeastern Conference again in 2009, and in the sacks category, it finished No. 1 in the SEC in 2008 and No. 2 in 2009. In 2010, the Rebels ranked 20th in the NCAA in both areas.

Nix was promoted to Assistant Head Coach in January 2010.

Nix helped the Rebels show marked improvement since the season before his arrival when the team ranked either 11th of 12th in the SEC in total defense, scoring defense, rush defense and pass efficiency defense.

In 2009, Nix's squad rose to No. 3 in the conference and No. 11 in the nation in pass efficiency defense and No. 15 in the nation in both scoring defense and pass defense. The Rebels were fifth in the SEC in total defense in 2008 and 2009.

Nix's first season with the Rebels provided one of the toughest runstopping defenses in school history. Ole Miss allowed just 85.5 ypg on the ground, which ranked second in the SEC and fourth in the nation. That season produced a pair of All-Americans in first team tackle Peria Jerry and third team end Greg Hardy.

In 2009, defensive tackle Jerrell Powe and safety Kendrick Lewis earned second team All-SEC honors, linebacker Patrick Trahan was a fourth team selection and linebacker D.T. Shackelford was named to the SEC All-Freshman team. Powe earned second team All-SEC distinction again in 2010 along with linebacker Jonathan Cornell, while linebacker Serderius Bryant was on the SEC All-Freshman team in 2011.

Nix's Ole Miss defense produced four NFL Draft choices, including firstround pick Jerry of the Atlanta Falcons in 2009. Safety Jamarca Sanford was also chosen in 2009 by the Minnesota Vikings, while both Lewis and Hardy were drafted in 2010 by the Kansas City Chiefs and Carolina Panthers, respectively.

In 2007, he coached inside linebackers in addition to managing a Gamecock unit that topped the SEC and ranked fifth nationally in pass defense, allowing just 168.8 yards through the air.

allowing just 168.8 yards through the air. The USC defense in 2006 was sixth in the SEC and 29th in the country in scoring defense, surrendering 18.7 points per game, 4.5 fewer than in 2005 despite returning just one starter. Junior college transfer Jasper Brinkley led the team in tackles and earned first team All-SEC accolades at middle linebacker.

In his first year in Columbia, Nix served as co-defensive coordinator and tutored the defensive line. Under his watch safety Ko Simpson earned All-America accolades.

In his 10-year period at Southern Miss, he mentored 12 All-Conference USA selections, four C-USA Defensive Players of the Year and six All-America selections. USM also enjoyed team success, winning four C-USA championships and earning seven postseason bowl berths.

championships and earning seven postseason bowl berths. A native of Attalla, Ala., Nix received his bachelor's degree in management from Southern Miss in 1995. He is married to the former Toya Phelps of Vicksburg, Miss., who holds both bachelors and master's degrees from Southern Miss. The couple has one son, Tyvari, and one daughter, Tiah.



Special Teams Coord./RB / 3rd Season / 3rd Bowl Georgetown College, 2006

Mike Polly, a former graduate assistant for the Blue Raiders, is in his third season on Rick Stockstill's staff as running backs coach. Polly made his return to Middle Tennessee after spending three years at Murray State overseeing the offensive tackles and tight ends.

Polly's group battled injuries to each of its three veteran running backs in 2015, but still managed to amass 1,779 rushing yards on the season with at least 200 rushing yards in four games.

Freshman Desmond Anderson shined under Polly in the absence of the injured veterans, totaling 144 yards on the ground against FIU and 101 more against Marshall.

In 2014, Polly added the title of Special Teams Coordinator as announced by Stockstill.

Polly's 2014 unit sparked a rushing attack that ranked 31st nationally and second in C-USA as Reggie Whatley and Shane Tucker both came away with career years to earn honorable mention all-league honors. He also had three different backs top the 100-yard mark, while Tucker had the most receptions by a back at MT since 2005.

On the special team's side, Polly engineered three different groups to rank among the top 35 in the country. The Raiders ranked fifth nationally in blocked kicks, were 11th in punt returns and 33rd in kickoff returns.

The 2013 campaign saw Polly produce four different backs that had 100 or more yards rushing in a game while igniting an offense that accounted for 2,591 rushing yards to rank 31st nationally. The top four rushers were all underclassmen and the main reason the offense amassed seven games of 200 or more yards on the ground.

During Polly's three years at MSU, the Racers ranked in the top five nationally in total offense each season while his offensive line helped pave the way for the program's first 1,000-yard rusher in nearly a decade. Polly has added the responsibilities of special team's coordinator in 2011.

In 2012, the Racer offense ranked fifth nationally in total offense, passing offense, and scoring offense. Polly's group also helped all-american signal-caller Casey Brockman rank second nationally in total offense, while all-american receiver Walter Powell was fourth nationally in receptions per game.

The 2011 season saw consistency at the tackle position as Raymond Hopson and Roderick Tomlin combined to start all 11 games. The duo combined to anchor an offensive line that blocked for one of the top offenses in the FCS. Hopson was honored at the end of the season as a second-team all-OVC selection, the first all-conference offensive lineman since 2004.

The Racer offense averaged 460.9 yards of offense and went over 5,000 yards of total offense for just the fourth time in school history.

The offensive line also paved the way for the first 1,000-yard rusher in nearly a decade, and just the 10th in the history of the program. As a team, the Racers rushed for over 150 yards in five games, and closed out the season by eclipsing the 200-yard mark in each of the last two games.

Consistency was also the case with the tackles in 2010 as Hopson and Tomlin combined to start all but one game. The duo anchored the line that allowed just 16 sacks in 515 pass attempts. The Racers allowed one sack or fewer in eight games.

The Racer offense was one of the best in the country as it ranked fourth in passing offense, fifth in total offense and fifth in scoring offense. The line also paved the way for one of the league's best rushing attacks over the second half of the season.

Prior to joining the Racers staff, Polly spent three seasons as an offensive graduate assistant on Stockstill's staff at Middle Tennessee from 2007 to 2009.

In 2009, Polly helped guide an offensive line that paved the way for an offense that accumulated 421.7 yards a game, and allowed just 19 sacks in 436 pass attempts.

The Blue Raiders capped off their best season in school history by defeating Southern Miss in the New Orleans Bowl to finish with a record of 10-3.

He joined the coaching profession at Georgetown College during the spring of 2007 with film break down, overseeing the weight room, and assisting the offensive line coach during spring drills.

The Erlanger, Ky., native played at Georgetown College, where he helped the Tigers to four-straight Mid-South Conference championships. As a cocaptain, he was selected to the All-MSC team as a senior.

Polly's accolades carried over into the classroom as he was a four-time Academic All-MSC selection, as well as being named a Daktronics NAIA Scholar-Athlete three times.

Polly played his prep ball at Dixie Heights High School, where he was a first-team all-state selection.

Polly, who graduated with a degree in marketing in 2006, was also the recipient of the Georgetown College Scholar Athlete of the Year and the No "I" in Team award, which is selected by faculty, staff and students.

He received his master's in sport management from Middle Tennessee in 2008.



Offensive Line *I* 3rd Season *I* 3rd Bowl Chattanooga, 2001

Geep Wade is in his third year handling the offensive line on Rick Stockstill's staff.

Wade's 2015 group made it possible for the Blue Raiders to put up over 5,000 total yards for the third straight season. The 2015 offensive line paved the way for the 17th ranked passing attack in the nation, while the 2014 unit opened holes for an offense that ranked 30th nationally in rushing.

The 2015 offensive line had three members honored by Conference USA in Jaylen Hunter (first team), Maurquice Shakir (honorable mention) and Chandler Brewer (freshman team) and gave quarterback Brent Stockstill enough time in the pocket to amass a school record 3,678 passing yards.

Led by second team all-conference linemen Isaiah Anderson and Darius Johnson in 2014, the Blue Raiders had four different players rush for more than 100 yards in a game, while quarterback Austin Grammer became the first quarterback in school history to throw for over 200 yards in each of his first seven games.

In 2013, Wade helped develop all-conference performer Josh Walker while engineering a group that helped five different players rush for over 100 yards in a game. The unit also paved the way for an offense that ranked 31st nationally in rushing and led Conference USA in rushing for league games.

Wade made his way to Murfreesboro from Marshall where he coached the offensive line in 2012. His 2012 unit helped Marshall register 365.0 passing yards per game (first in FBS), 534.2 yards of total offense (sixth in FBS) and 40.9 points a game (seventh in FBS), all C-USA highs. His line also withstood the pounding of an FBS-high 90.6 plays per game, and paved the way for 24 rushing touchdowns. The offense also produced just over 20 plays of 10 yards or longer per game to lead the nation.

Wade spent two seasons leading the offensive line at Tennessee-Chattanooga, his alma mater (2002 graduate), while also serving as the recruiting coordinator. He returned to the sidelines for his second stint as an assistant coach at UTC after serving on the Mocs' staff in 2002 following his graduation.

Wade was in charge of the tackles and tight ends during the 2010 campaign, helping Chris Harr (OT) and Garrett Hughes (TE) to first team All-SoCon honors. The play of the offensive line allowed the Mocs to finish 11th nationally in total offense (430 yards per game), while the unit threw for an average of 277 yards, second in the SoCon and eighth nationally.

Wade spent the previous four seasons as an assistant coach at Tennessee-Martin, serving as the offensive coordinator in 2009. In 2008, the Skyhawks posted an 8-4 overall record, ranking fourth in the nation in scoring offense (37.33).

In 2007, Wade and the Skyhawk offense ranked No. 1 in the Ohio Valley Conference in total offense (433 yards per game) and points scored per game (33.36). The team finished first in rushing offense (218.5) in the OVC, 12th in the nation.

Before coming to UT Martin in 2006 with head coach Jason Simpson, Wade was an offensive line coach at Western Carolina and Midwestern State in Texas. He also enjoyed a stint at Tennessee where he was an offensive line grad assistant for the Volunteers in 2004, the same year the team won the Southeastern Conference East Division title and the Cotton Bowl. In 2003, Wade coached the offensive line and served as the recruiting coordinator at Mars Hill College.

Wade was a team captain and an offensive lineman at UTC from 1999 to 2001, earning his degree in Business Management in 2002. He is married to the former Amy Howell of McKenzie, Tenn. They have one daughter, Emma Kate.





Defensive Line *I* 2nd Season *I* 19th Bowl Tennessee, 1976

Tommy West, who has 33 years of collegiate coaching experience, including stints as a head coach at three different schools, is in his second year on Rick Stockstill's staff after spending the 2012 campaign at Southern Miss as the school's defensive coordinator. West was out of coaching in 2013 and was the defensive coordinator and linebackers coach at UAB in 2011.

In 2015, the defensive line collected 26.5 TFLs and 10.5 sacks to go along with 20 QB hurries. The unit was led by all-conference honorable mention tackle Pat McNeil who anchored a defense that ranked fifth nationally in redzone defense.

In his first year guiding the defensive line, West's group combined for 35 TFLs and 20.5 sacks as defensive end Shubert Bastien and defensive tackle Pat McNeil earned honorable mention all-conference honors.

West and Stockstill are no strangers as both were on the same Clemson staff together in 1989 and from 1994 to 1998 the two were together again when West served as the Tigers' head coach.

Prior to joining the staff at UAB, West was the head coach at the University of Memphis (2001-09), where he guided the Tigers to five bowl appearances and a 49-61 record in nine seasons.

While leading the Memphis program, West guided the Tigers to some of their best seasons in program history. He helped snap a 32-year U of M bowl drought in 2003 when he led his squad to a 9-4 record, including a victory over North Texas in the New Orleans Bowl. The last time that the Tigers had been extended a bowl invitation was during the 1971 season when Memphis defeated San Jose State in the Pasadena Bowl.

The bowl victory in 2003 propelled Memphis into the spotlight and was the first year of a three-season stretch when the Tigers registered 24 victories. Also in 2003, West became just the fourth coach in school history to claim nine wins in a single season. He was named the Coach of the Year by the Tennessee Sports Writers Association.

West and his Tigers opened the 2004 campaign with a 5-1 record, marking the best start for a Memphis squad since 1967. During that time, West led the Tigers into the national spotlight as Memphis defeated Ole Miss for the second-straight season and was listed No. 25 in the Associated Press Top 25 poll. It was the first time ever that the Tigers were ranked by the national entity.

Prior to becoming the Tigers' head coach, West spent the 2000 season as Memphis' defensive coordinator. The Tigers finished the season ranked No. 1 in the nation in rushing defense (72.7 yards allowed per game) and were fifth in total defense (275.3 yards yielded per contest).

West also spent five seasons (1993 to 1998) as the head coach at Clemson. He coached the Tigers to a win in the Peach Bowl a month after being hired and was a part of four bowl teams during his time at Clemson.

West's first head coaching job came at UT-Chattanooga. He guided the Mocs' program for one season before accepting the head coaching position at Clemson.

West began his coaching career in 1979 when he served as an assistant on the staff at Ole Miss. He then spent two seasons at Appalachian State, elevated to offensive coordinator in 1981.

From 1982-89, West served as an assistant coach at Clemson and was responsible for the outside linebackers. He was part of a coaching staff that led the Tigers to a 69-20-4 record and six Associated Press Top 20 rankings between 1982 and 1989. During that time, Clemson played in five bowl games, winning four, and claimed four ACC Championships.

West left Clemson for his alma mater Tennessee in 1990 and spent one season as the Volunteers' running backs coach. West then traveled to the University of South Carolina, where he was the defensive coordinator in 1991 and 1992. He left the Gamecocks' staff to become the head coach at UT-Chattanooga.

A former multi-sport standout at Gainesville (Ga.) High School, West earned his bachelor's degree from Tennessee in 1976. He was a three-year letterman on the Volunteer football team and twice lettered on the baseball squad. He was drafted by the Tampa Bay Buccaneers in 1976.

West, 61, has one son, Turner who is currently an assistant coach with the Dallas Cowboys.





Player Development / 10th Year Florida State, 1982




CHRIS MATUSEK

Football Ops / 13th Year Middle Tennessee, 2002



JASON SPRAY





KEITH BUNCH

Head Football Trainer I 2nd Year College of Charleston, 2002



BRANDON LAWSON





KORTNE GOSHA

Assoc. AD / 4th Year Jacksonville State, 2011



ERIK BAR

Video Coordinator / 5th Year Middle Tennessee, 2008



TYLER BOYLES

Graduate Assistant / 1st Year Shawnee State, 2013



CORY CRONIN

Graduate Assistant I 2nd Year Georgetown College, 2013



KENNETH GILSTRAP

Graduate Assistant / 1st Year Middle Tennessee, 2012



M Graduate Assistant / 2nd Year Middle Tennessee, 2013



omar

FRA7 FR

Intern / 1st Year Murray State, 2014



JAN WORLEY

Executive Aide / 26th Year Middle Tennessee, 1980



JOHN **ALBERTSON**

Team Security Middle Tennessee, 2014



Matt PERRY

Team Security Middle Tennessee, 2005



CHRIS JOHNSON

Team Chaplain Middle Tennessee, 2004











Equipment Manager I 1st Year Alabama, 2014



LANCE CAMPBELL

Asst. Strength Coach / 2nd Year Middle Tennessee, 2014

ZACH WILLIS

Asst. Strength Coach / 2nd Year Middle Tennessee, 2012



DAVIS Asst. Strength Coach / 1st Year Lamar, 2012





2015 Statistics

CONFERENCE CHAMPIONS: 1956, 1957, 1958, 1959, 1964, 1965, 1985, 1989, 1990, 1992, 2001, 2006

TEAM SUMMARIES/STARTERS

GAME-BY-GAME SUMMARIES

	FINAL	BY	QUA	RT	ERS	FII	RST	DOW	NS	R	USHIN	IG	PA	SSING	G	тот.	OFF.	PUNTING	FUMBLES	PENALTY	THIRD	AVG.	TOTAL
GAME	SCORE	1	2	3	4	RU	PA	PN	тот	ATT	YDS	TD	C-A-I	YDS	TD	ATT	YDS	NO-AVG	NO-LOST	NO-YDS	DOWNS	F.POS	TOP
MT	70	14	28	14	14	19	15	2	36	62	242	4	26-33-1	363	4	95	605	3-30.0	2-1	1-15	12-16	M35	35:23
JSU	14	0	14	0	0	2	7	0	10	20	5	0	23-40-1	271	2	60	276	11-40.3	0-0	7-58	4-16	J25	24:37
MT	10	0	З	0	7	3	11	1	15	31	86	0	23-43-1	189	1	74	275	8-36.0	3-3	8-67	6-19	M29	27:04
UA	37	7	16	14	0	13	13	2	28	39	220	3	26-43-2	312	2	82	532	5-40.2	0-0	5-40	4-13	A35	32:56
MT	73	42	7	17	7	11	12	1	24	49	280	4	24-29-0	379	5	78	659	4-33.2	3-2	3-36	7-14	M40	33:16
Charlotte	14	7	7	0	0	5	5	1	11	38	117	1	13-33-4	102	0	71	219	8-39.4	4-3	8-75	4-16	C34	26:44
MT	25	3	9	0	13	6	12	1	19	37	38	0	29-43-0	330	3	80	368	8-39.9	1-1	7-59	5-18	M23	30:42
Illinois	27	7	10	7	3	11	11	3	25	39	140	1	29-49-0	238	1	88	378	6-37.8	2-0	6-55	8-19	131	29:18
MT	13	3	3	0	7	4	13	1	18	23	34	0	32-51-0	286	1	74	320	6-32.7	2-2	5-30	8-19	M26	28:45
Vandy	17	3	0	0	14	8	10	0	18	41	237	2	18-31-2	177	0	72	414	5-31.4	1-1	6-40	7-17	V33	31:15
MT	28	7	7	7	7	7	13	2	22	30	123	1	28-43-1	296	3	73	419	5-26.8	1-1	4-41	4-14	M24	24:53
WKU	58	28	24	3	3	8	14	2	24	40	165	1	29-37-1	428	6	77	593	1-53.0	3-1	3-35	11-18	W39	35:07
MT	42	7	21	7	7	12	10	0	22	43	200	6	17-26-1	261	0	69	461	4-42.2	1-1	8-87	7-11	M26	29:39
FIU	34	9	7	3	15	5	16	4	25	30	86	2	29-51-1	260	2	81	346	3-39.3	1-0	3-20	9-18	F46	30:21
MT	16	7	З	0	6	5	15	1	21	24	33	0	36-56-2	381	2	80	414	6-44.7	2-1	7-59	7-18	M23	28:26
LA Tech	45	14	21	0	10	10	10	2	22	34	166	3	21-35-0	308	2	69	474	5-33.6	0-0	5-46	6-14	L35	31:34
MT	27	0	7	10 (0 (10)	10	15	2	27	51	201	0	21-35-1	353	3	86	554	7-37.1	2-2	7-66	2-14	M26	28:22
Marshall	24	7	0	0	10 (7)	9	18	3	30	46	142	0	34-58-1	373	3	104	515	6-40.5	1-0	11-86	9-21	MU27	31:38
MT	24	10	7	7	0	8	12	2	22	45	178	1	18-32-1	301	2	77	479	6-40.0	2-1	5-45	5-15	M26	33:00
FAU	17	7	7	3	0	5	8	1	14	34	75	0	13-27-1	222	2	61	297	7-41.4	2-0	6-63	2-13	F30	27:00
MT	41	14	17	10	0	14	14	2	30	39	165	2	30-41-1	329	3	80	494	1-42.0	1-1	1-5	10-15	M29	31:12
NT	7	0	7	0	0	15	3	0	18	39	191	1	17-28-1	133	0	67	324	3-47.7	3-2	6-52	4-12	N32	28:48
MT	42	7	14	14	7	18	8	2	28	43	199	4	24-30-0	257	1	73	456	2-40.0	2-2	1-5	6-10	M29	32:50
UTSA	7	0	0	0	7	10	8	0	18	43	152	0	14-23-2	140	1	66	292	4-36.2	1-1	5-59	4-12	U28	27:10
MT																							
Bowl																							

GAME-BY-GAME OFFENSIVE STARTERS

OPPONENT	QB	TB	WR	WR	WR	TE	LT	LG	С	RG	RT
Jackson State	Stockstill	Parker	Batties	James	Collis	Pettis	Brewer	Hunter	Chester	Stephens	Shakir
Alabama	Stockstill	Parker	Batties	James	Collis	Pettis	Brewer	Hunter	Chester	Stephens	Shakir
Charlotte	Stockstill	Parker	Batties	James	Ducksworth	Pettis	Brewer	Hunter	Chester	Stephens	Shakir
Illinois	Stockstill	Parker	Batties	James	Ducksworth	Pettis	Brewer	Hunter	Chester	Stephens	Rogers
Vanderbilt	Stockstill	Parker	Batties	James	Ducksworth	Hamilton	Johnson	Hunter	Chester	Stephens	Shakir
WKU	Stockstill	Parker	Batties	Baron (te) Barnes	Hamilton	Johnson	Hunter	Stephens	Brewer	Shakir
FIU	Stockstill	Bryson	Batties	James	Ducksworth	Pennycuff	Johnson	Hunter	Stephens	Brewer	Shakir
LA Tech	Stockstill	Grammer (wr)	Batties	James	Barnes	Pettis	Johnson	Adams	Stephens	Hunter	Shakir
Marshall	Stockstill	Tucker	Batties	James	Collis	Pettis	Johnson	Hunter	Stephens	Brewer	Shakir
FAU	Stockstill	Anderson	Batties	James	S. Smith (te)	Pettis	Johnson	Hunter	Stephens	Brewer	Shakir
North Texas	Stockstill	Tucker	Batties	James	Collis	Pettis	C. Johnson	Adams	Stephens	Brewer	Shakir
UTSA	Stockstill	Tucker	Batties	James	Collis	Pennycuff	C. Johnson	Hunter	Stephens	Brewer	Shakir
Bowl											

GAME-BY-GAME DEFENSIVE STARTERS

OPPONENT	LE	Т	Т	RE	SAM	MIKE	WILL	LC	SS	FS	RC
Jackson State	Rhodes	McNeil	Huff	Hale	Wafford	Luckett	Barber	Cutrer	Byard	Walker	Singletary
Alabama	Rhodes	McNeil	Huff	Hale	Wafford	Luckett	Barber	Singletary	Byard	Walker	Cutrer
Charlotte	Hale	McNeil	Huff	Rhodes	Wafford	Luckett	Barber	Cutrer	Walker	Watt	Minter
Illinois	Hale	McNeil	Huff	Rhodes	Wafford	Luckett	Barber	Minter	Byard	Walker	Minter
Vanderbilt	Hale	McNeil	Huff	Rhodes	Wafford	Luckett	Barber	Cutrer	Byard	Watt	Minter
WKU	Hale	McNeil	Huff	Rhodes	Wafford	Luckett	Barber	Cutrer	Byard	Watt	Minter
FIU	Hale	McNeil	Huff	Rhodes	Wafford	Luckett	Barber	Cutrer	Byard	Watt	Minter
LA Tech	Hale	McNeil	Huff	Rhodes	Wafford	Luckett	Barber	Cutrer	Byard	Watt	Minter
Marshall	Hale	McNeil	Huff	Rhodes	Wafford	Luckett	Barber	Cutrer	Walker	Watt	Minter
FAU	Hale	McNeil	Huff	Rhodes	Wafford	Luckett	Barber	Howard	Walker	Watt	Minter
North Texas	Antoine	McNeil	Huff	Rhodes	Wafford	Luckett	Barber	Howard	Byard	Walker	Minter
UTSA	Hale	McNeil	Huff	Rhodes	Wafford	Luckett	Barber	Howard	Byard	Walker	Minter
Bowl									·		

CONFERENCE CHAMPIONS: 1935, 1936, 1956, 1957, 1958, 1959, 1964, 1965, 1985, 1989, 1990, 1992, 2001, 2006

GAME-BY-GAME STATISTICS

GAME-BY-GAME PASSING

#12 STOCKSTILL, B.	Att	Comp	Int	Pct	Yards	TD	Long	Sack	Yds	Effic
Jackson State	30	24	1	80.0	348	4	49	1	7	214.8
Alabama	42	22	1	52.4	174	0	21	0	0	82.4
Charlotte	27	23	0	85.2	369	5	76	2	22	261.1
Illinois	42	29	0	69.0	330	3	63	3	31	158.6
Vanderbilt	51	32	0	62.7	286	1	24	0	0	116.3
WKU	43	28	1	65.1	296	3	34	1	19	141.3
FIU	26	17	1	65.4	261	0	46	0	0	142.0
Louisiana Tech	56	36	2	64.3	381	2	33	3	33	126.1
Marshall	34	21	0	61.8	353	3	46	2	19	178.1
FAU	32	18	1	56.2	301	2	69	0	0	149.6
North Texas	38	27	1	71.1	322	3	46	2	13	163.0
UTSA	30	24	0	80.0	257	1	40	0	0	163.0
TOTALS	451	301	8	66.7	3678	27	76	14	144	151.5
#2 GRAMMER, Austin	Att	Comp	Int	Pct	Yards	TD	Long	Sack	Yds	Effic
Jackson State	3	2	0	66.7	15	0	9	0	0	108.7
Alabama	1	1	0	100.0	15	1	15	0	0	556.0
Charlotte	2	1	0	50.0	10	0	10	0	0	92.0
Marshall	1	0	1	0.0	0	0	0	0	0	-200.0
North Texas	2	2	0	100.0	5	0	3	0	0	121.0
TOTALS	9	6	1	66.7	45	1	15	0	0	123.1

GAME-BY-GAME RUSHING

PLAYER	No-Yds/TD	JSU	UA	CHAR	ILL	VU	WKU	FIU	LT	ми	FAU	NT	UTSA
PARKER, Jordan	102-467/6	16-68/1	8-25/0	14-142/3	23-70/0	2-2/0	5-26/0	DNP	DNP	2-3/0	11-25/0	11-55/1	10-51/1
TUCKER, Shane	117-383/2	14-61/0	13-18/0	11-36/0	-	10-9/0	DNP	DNP	5-3/0	13-53/0	25-103/0	14-43/0	12-57/2
ANDERSON, D.	83-378/4	DNP	DNP	12-66/1	2-1/0	-	5-22/0	29-144/3	8-30/0	25-101/0	1-9/0	1-5/0	DNP
BRYSON, J.	45-199/3	9-33/2	3-9/0	6-36/0	4-16/0	7-17/0	14-76/1	2-12/0	DNP	DNP	DNP	DNP	DNP
THOMAS, Kamani	23-156/3	DNP	DNP	DNP	DNP	DNP	DNP	5-51/2	4-19/0	-	-	6-30/0	8-56/1
JAMES, Richie	10-85/0	2-12/0	-	-	-	-	1-0/0	-	-	3-43/0	3-20/0	-	1-10/0
GRAMMER, Austir	า 18-70/1	3-14/0	2-5/0	1-4/0	-	DNP	-	1-1/0	-	-	-	4-32/1	7-14/0
GARNETT, Ruben	10-45/1	10-45/1	DNP	DNP	DNP	DNP	DNP	DNP	DNP	DNP	DNP	DNP	DNP
WILLIS, Jordan	5-37/0	3-27/0	DNP	2-10/0	DNP	DNP	DNP	DNP	DNP	DNP	DNP	DNP	DNP
STOCKSTILL, B.	51-15/2	17/0	5-29/0	314/0	630/0	3-11/0	51/0	3-8/1	719/0	7-6/0	5-21/1	3-0/0	3-11/0
FRAZIER, D.	2-12/0	2-12/0	-	-	-	-	-	-	-	-	-	-	-
PENNYCUFF, C.	1-2/0	DNP	DNP	-	-	-	-	-	-	-	-	-	1-2/0
GENOVESE, Nolar	n 122/0	122/0	DNP	DNP	DNP	DNP	DNP	DNP	DNP	DNP	DNP	-	-
TEAM	948/0	11/0	-	DNP	219/0	15/0	DNP	316/0	DNP	15/0	-	DNP	12/0

GAME-BY-GAME RECEIVING

PLAYER	No-Yds/TD	JSU	UA	CHAR	ILL	VU	WKU	FIU	LT	Μυ	FAU	NT	UTSA
JAMES, Richie	100-1220/6	6-78/0	10-95/0	6-38/0	12-141/1	8-95/0	7-141/2	6-104/0	10-73/0	8-74/1	9-198/2	11-98/0	7-85/0
BATTIES, Ed	77-960/13	8-123/2	4-28/0	5-120/3	13-175/2	10-82/1	9-44/1	2-7/0	9-111/2	4-88/1	3-36/0	4-64/1	6-82/0
PETTIS, Terry	28-593/4	2-51/0	2-20/0	4-167/2	-	2-27/0	5-62/0	2-34/0	2-26/0	5-126/1	-	2-53/0	2-27/1
FRAZIER, D.	25-180/1	2-12/0	-	4-27/0	2-9/0	1-8/0	1-3/0	1-9/0	6-51/0	-	3-20/0	3-21/1	2-20/0
COLLIS, C.	14-168/1	3-42/0	3-21/0	DNP	DNP	DNP	DNP	DNP	4-55/0	-	-	2-20/1	2-30/0
DUCKSWORTH, R	. 12-159/1	1-6/0	2-22/1	-	1-5/0	2-19/0	2-24/0	3-76/0	DNP	1-7/0	-	-	-
TUCKER, Shane	13-126/1	2-45/1	-	-	-	4-16/0	DNP	DNP	-	2-16/0	1-20/0	2-24/0	2-5/0
GRAMMER, Austin	8-102/0	-	-	-	-	DNP	2-15/0	1-20/0	4-59/0	-	-	1-8/0	-
BARNES, Derek	8-84/0	-	DNP	-	-	3-37/0	-	1-7/0	1-6/0	-	1-8/0	1-19/0	1-7/0
PARKER, Jordan	12-50/0	1-4/0	1-2/0	3-17/0	1-0/0	1-4/0	1-4/0	DNP	DNP	-	-	2-18/0	2-1/0
ANDERSON, D.	1-42/0	DNP	DNP	-	-	-	-	-	-	1-42/0	-	-	DNP
SMITH, Sean	2-23/0	DNP	DNP	DNP	DNP	DNP	-	1-4/0	-	-	1-19/0	-	-
WALKER, Tristan	2-12/0	DNP	DNP	1-10/0	DNP	DNP	DNP	-	DNP	-	-	1-2/0	-
CLEMONS, Ty	1-2/0	-	DNP	-	-	DNP	DNP	DNP	-	DNP	DNP	1-2/0	-
HAMILTON, Lucas	1-2/1	1-2/1	-	-	-	-	-	-	-	-	-	-	-
BRYSON, J.	3-1/0	-	-	1-0/0	-	12/0	1-3/0	-	DNP	DNP	DNP	DNP	DNP
BARRON, Tyler	1-1/0	-	1-1/0	-	-	-	-	DNP	DNP	DNP	DNP	DNP	DNP

CONFERENCE CHAMPIONS: 1956, 1957, 1958, 1959, 1964, 1965, 1985, 1989, 1990, 1992, 2001, 2006

GAME-BY-GAME STATISTICS

GAME-BY-GAME TACKLES

TOTAL TACKLES			JSU		CHAR	ILL	νυ	wкu	FIU	LT	ми	FAU	NT	UTSA
BARBER, T.T.	UA-A 62-27	89	3-0	UA 6-1	6-0	9-5	3-1	6-0	2-4	6-3	8-5	5-4	5-1	3-3
,	62-27 49-17	89 66		3-3	6-0 4-0			6-0 9-1				5-4 2-1	5-1 1-1	
WATT, Quay	49-17 43-22	65	3-1	3-3 3-4		2-3	8-0	9-1 5-0	6-1	4-1	5-4	∠-1 4-6		2-1
LUCKETT, C.			5-1	3-4 7-1	3-0 2-1	6-3	3-0		4-1	2-3	5-2	4-6 -	2-1	1-1
BYARD, Kevin	41-20	61	2-0			6-5	2-2	5-2	8-2	1-1	DNP		4-2	4-4
MINTER, Michael	40-10	50	DNP	DNP	2-1	1-1	6-2	4-1	3-0	1-1	13-3	1-0	6-1	3-0
WAFFORD, Trey	31-17	48	2-0	2-2	3-0	3-6	3-1	2-0	2-1	1-2	2-1	2-1	7-2	2-1
HARRIS, Darius	23-17	40	2-2	-	2-1	3-2	5-2	4-3	2-0	1-0	2-1	-	1-2	1-4
SANDERS, DJ	25-14	39	0-1	5-0	2-2	2-2	0-1	3-0	3-1	2-2	4-2	-	1-2	3-1
RHODES, Steven	22-10	32	1-0	-	4-0	1-4	-	2-2	3-0	-	5-0	2-3	1-1	3-0
CUTRER, Jeremy	24-5	29	1-0	6-2	-	4-1	5-0	3-0	0-1	3-1	2-0	-	-	DNP
HALE, Chris	18-10	28	2-0	2-4	1-0	0-1	1-0	-	1-1	1-2	7-0	1-0	2-1	0-1
WALKER, Xavier	15-11	26	1-0	2-2	4-1	1-2	DNP	DNP	DNP	DNP	1-4	2-1	3-1	1-0
FELTON, Raynard	13-11	24	1-0	0-1	2-1	-	3-0	2-1	3-0	-	1-0	0-3	1-2	0-3
HOWARD, J.	17-6	23	2-0	1-0	2-0	0-1	-	-	2-1	DNP	-	3-2	2-0	5-2
HUFF, Shaquille	15-6	21	2-0	1-1	1-0	1-1	2-0	1-0	4-0	0-1	1-2	-	-	2-1
DALE, Alex	15-5	20	2-0	-	1-0	1-1	2-0	2-0	1-0	1-1	1-0	3-0	1-1	0-2
HEARD, D.	14-5	19	0-1	4-1	2-0	DNP	DNP	-	2-0	1-1	-	1-1	2-1	2-0
ANTOINE, A.	9-9	18	-	-	-	-	2-1	2-2	1-0	1-2	0-3	1-0	1-0	1-1
ROBERSON, Jame	s 7-11	18	0-2	0-3	1-0	1-3	0-1	1-0	1-0	2-1	-	1-0	-	0-1
SINGLETARY, J.	10-4	14	3-0	4-2	-	0-1	0-1	1-0	DNP	DNP	-	DNP	1-0	1-0
MCNEIL, Pat	7-6	13	-	1-3	-	-	-	2-0	-	1-0	1-0	1-0	-	1-3
BROWN, Chris	9-4	13	1-0	-	1-0	1-3	1-0	1-0	DNP	1-1	DNP	DNP	2-0	1-0
MELTON, Chris	8-3	11	3-0	1-0	2-0	0-1	-	0-1	-	-	1-0	-	-	1-1
MCBRIDE, Jimal	6-5	11	-	0-1	-	-	1-0	0-1	2-1	2-1	-	1-0	-	0-1
AKINS, Justin	6-5	11	1-0	-	-	0-1	1-0	1-0	-	1-1	-	0-1	2-1	0-1
BENNETT, D.	4-6	10	-	1-0	-	2-3	-	DNP	DNP	DNP	1-1	0-2	-	-
BAILEY, Peter	3-4	7	1-1	-	0-1	-	1-0	0-1	-	1-0	-	-	0-1	DNP
RANDOLPH, D.	6-0	6	-	-	1-0	-	-	-	4-0	-	-	-	-	1-0
BISACCIA, R.	4-1	5	1-0	DNP	DNP	DNP	DNP	DNP	-	DNP	DNP	DNP	2-1	1-0
WELLS, Ykeem	3-1	4	-	DNP	-	DNP	1-0	1-0	-	0-1	-	1-0	-	-
FRAZIER, D.	3-1	4	-	0-1	-	-	-	1-0	1-0	-	-	1-0	-	-
EADS, William	2-1	3	-	-	-	-	-	0-1	-	1-0	-	DNP	-	1-0
HARGES, Myles	1-2	3	DNP	-	1-2	DNP	DNP	DNP	DNP	DNP	DNP	DNP	DNP	DNP
ROOKER, Canon	2-0	2	-	1-0	1-0	-	-	-	-	-	-	-	-	-
BROWN, Houston	2-0	2	-	-	1-0	DNP	DNP	-	-	DNP	DNP	DNP	1-0	-
MOFFATT, J.	2-0	2	-	-	1-0	-	-	-	-	-	1-0	-	-	-
STEWART, P.	2-0	2	1-0	DNP	1-0	DNP	-	-	DNP	-	DNP	DNP	DNP	DNP
JAMES, Richie	1-0	1	-	-	-	-	-	-	-	-	-	1-0	-	-
AURISMOND, I.	0-1	1	0-1	DNP	-	DNP	DNP	DNP	DNP	DNP	DNP	DNP	DNP	DNP
STOCKSTILL, B.	1-0	1	-	-	-	-	-	-	1-0	-	-	-	-	-
STEPHENS, D.	1-0	1	-	_	-	-	-	-	-	1-0	-	-	-	-
PARKER, Jordan	1-0	1	-	-	1-0	_	-	-	DNP	DNP	-	-	-	_
TUCKER, Shane	1-0	1	_	_	-	_	_	DNP	DNP	-	1-0	-	_	_
FROST-DIXON, J.	0-1	1	DNP	DNP	_	DNP	DNP	DNP	DNP	_	DNP	0-1	DNP	DNP
LIGGINS, D.	1-0	1	1-0	DNP	- DNP	DNP	DNP	DNP	DNP	- DNP	DNP	DNP	DNP	DNP
PETTIS, Terry	1-0	1	-		DINF	1-0		DINF	DINF					
	1-0	1	-	-	-	1-0	-	-	-	-	-	-	-	-

GAME-BY-GAME SACKS														
PLAYER	TOTAL	JSU	UA	CHAR	ILL	VU	WKU	FIU	LT	MU	FAU	NT	UTSA	
HALE, Chris	4.0	1.0-7	-	1.0-10	-	-	-	1.0-14	-	1.0-7	-	-	-	
BARBER, T.T.	4.0	1.0-5	-	-	1.0-17	1.0-4	-	-	1.0-9	-	-	-	-	
RHODES, Steven	2.5	-	-	-	-	-	-	-	-	-	0.5-4	-	2.0-19	
WAFFORD, Trey	2.0	-	-	1.0-1	1.0-9	-	-	-	-	-	-	-	-	
AKINS, Justin	1.5	1.0-8	-	-	-	-	-	-	-	-	-	-	0.5-3	
HUFF, Shaquille	1.0	-	-	-	-	-	-	1.0-8	-	-	-	-	-	
MCNEIL, Pat	1.0	-	-	-	-	-	1.0-7	-	-	-	-	-	-	
CUTRER, Jeremy	1.0	-	-	-	-	-	-	-	1.0-6	-	-	-	DNP	
DALE, Alex	1.0	-	-	1.0-7	-	-	-	-	-	-	-	-	-	
MINTER, Michael	1.0	DNP	DNP	-	-	1.0-5	-	-	-	-	-	-	-	
ROBERSON, James	0.5	0.5-2	-	-	-	-	-	-	-	-	-	-	-	
HARRIS, Darius	0.5	0.5-3	-	-	-	-	-	-	-	-	-	-	-	
FELTON, Raynard	0.5	-	-	-	-	-	-	-	-	-	-	-	0.5-2	
LUCKETT, C.	0.5	-	-	-	-	-	-	-	-	-	0.5-4	-	-	

CONFERENCE CHAMPIONS: 1935, 1936, 1956, 1957, 1958, 1959, 1964, 1965, 1985, 1989, 1990, 1992, 2001, 2006

SCORING DRIVES

MIDDLE TENNESSEE SCORING DRIVES OPPONENT SCORING DRIVES

MIDDL		NNE	335	:E 50	JURIN	G DRI	VES			50	URII	NG D	RIVES		
	NO OF	TOTAL	DRIVE	SCORE	SCORE	DRIVE	SCORING		NO OF	TOTAL	DRIVE	SCORE	SCORE	DRIVE	SCORING
OPPONENT	PLAYS	YARDS	TIME	TYPE	TIME/QTR	START	PLAY	OPPONENT	PLAYS	YARDS	TIME	TYPE	TIME/QTR	START	PLAY
JSU	9	65	2:19	TD	6:31/1st	M35	Hamilton 2 rec	JSU	7	69	1:50	TD	12:11/2nd	J31	Moll 2 rec
JSU	8	77	3:28	TD	1:25/1st	M23	Batties 4 rec	JSU	4	90	1:15	TD	8:10/2nd	J10	Williams 50 rec
JSU	6	72	2:45	TD	9:26/2nd	M28	Batties 24 rec	UA	4	32	1:44	TD	12:28/1st	M32	Foster 19 rec
JSU	9	60	3:46	TD	4:25/2nd	M40	Bryson 2 run	UA	10	75	3:46	TD	9:14/2nd	A25	Henry 2 run
JSU	9	73	2:25	TD	:43/2nd	M27	Parker 2 run	UA	2	70	:24	TD	5:54/2nd	A30	Henry 1 run
JSU				TD			Howard 63 PR	UA				Safety	2:39/2nd		Team Block Punt
JSU	7	65	2:14	TD	12:46/3rd	M35	Tucker 12 rec	UA	4	55	1:26	TD	10:54/3rd	A45	Drake 14 rec
JSU	10	84	3:30	TD	3:30/3rd	M16	Bryson 1 run	UA	11	97	4:36	TD	1:33/3rd	A3	Henry 28 run
JSU	10	59	3:58	TD	13:24/4th	M41	Garnett 1 run	CHA				TD	3:05/1st		LeMay 48 KOR
JSU				TD	4:34/4th		Sanders 75 Int	CHA	6	63	2:00	TD	6:35/2nd	M37	Phillips 1 run
UA	12	45	3:14	FG	13:00/2nd	A48	Clark 20 FG	ILL	7	75	2:05	TD	12:55/1st	125	Turner 5 rec
UA	3	20	1:15	TD	6:11/4th	A20	Ducksworth 15 rec	ILL				TD	9:07/2nd		Fejedelem PB
CHA	2	79	:30	TD	11:52/1st	M21	Pettis 76 rec	ILL	4	6	1:09	FG	:11/2nd	M11	Zalewski 23 FG
CHA	2	62	:35	TD	10:01/1st	M38	Parker 62 run	ILL	7	49	2:11	TD	2:14/3rd	M49	Vaughn 8 run
CHA	7	80	3:11	TD	3:11/1st	M20	Parker 4 run	ILL	8	41	2:02	FG	2:09/4th	127	Zalewski 51 FG
CHA	1	75	:11	TD	2:54/1st	M25	Pettis 75 rec	VU	4	7	1:28	FG	:45/1st	M29	Openshaw 40 FG
CHA	1	9	:03	TD	2:33/1st	C09	Batties 9 rec	VU	6	51	1:38	TD	6:14/4th	V49	McCrary 29 run
CHA	5	58	1:50	TD	0:00/1st	M42	Batties 35 rec	VU	7	87	2:01	TD	1:12/4th	V13	Webb 39 run
CHA	1	59	:18	TD	10:33/2nd	C41	Batties 59 rec	WKU	4	75	1:25	TD	13:35/1st	W25	Ferby 6 run
CHA	11	69	3:31	TD	9:11/3rd	M31	Parker 2 run	WKU	3	59	:34	TD	11:06/1st	W41	Higbee 43 rec
CHA	5	21	2:05	FG	6:18/3rd	C35	Clark 21 FG	WKU	4	46	1:09	TD	9:01/1st	M46	Norris 10 rec
CHA	_			TD	:25/3rd		Harris 42 INT	WKU	6	75	2:23	TD	2:10/1st	W25	Taylor 28 rec
CHA	7	68	2:57	TD	9:06/4th	M32	Anderson 1 run	WKU	10	62	4:00	TD	11:27/2nd	W38	Taylor 9 rec
ILL	14	55	4:25	FG	1:44/1st	M20	Clark 42 FG	WKU	1	69	:59	TD	3:21/2nd	W31	Taylor 69 rec
ILL	0	00		Safety	4:49/2nd	1407	Barber	WKU	4	49	1:22	TD	1:08/2nd	M49	Dangerfield 5 rec
ILL	2	63	:44	TD	4:05/2nd	M37	James 63 rec	WKU	9	38	1:08	FG	:00/2nd	W44	Schwettman 31 FG
ILL	8	72	3:00	TD	11:44/4th	M28	Batties, 13 rec	WKU	8	24	4:46	FG	3:03/3rd	M41	Schwettman 30 FG
ILL VU	9	81	4:44	TD	4:11/4th	M19	Batties 22 rec	WKU	14 4	58 0	9:04	FG	5:47/4th	W30	Schwettman 29 FG
VU VU	8 11	48 64	2:03 3:03	FG FG	12:57/1st	M25 M25	Clark 44 FG Clark 28 FG	FIU FIU	4	63	1:22 3:05	FG TD	11:30/1st	M1	Taylor 18 FG
VU	12	63	5:13	TD	12:42/2nd 12:26/4th	M37	Batties 18 rec	FIU	o 7	60	3:05	TD	2:04/1st 8:49/2nd	F37 F40	Gardner 2 rec Gardner 2 run
WKU	9	82	2:45	TD	4:33/1st	M18	Bryson 28 run	FIU	13	61	5:15	FG	7:37/3rd	F35	Taylor 22 FG
WKU	10	74	3:42	TD	3:36/2nd	M26	James 30 rec	FIU	8	28	3:40	TD	10:39/4th	M28	McGough 1 run
WKU	10	75	4:00	TD	11:00/3rd	M25	James 34 rec	FIU	9	68	2:01	TD	6:59/4th	F32	Owens 10 rec
WKU	10	76	3:12	TD	14:51/4th	M24	Batties 8 rec	LT	4	50	1:04	TD	9:51/1st	50	Dixon 5 run
FIU	15	80	6:21	TD	5:09/1st	M20	Anderson 1 run	LT	3	75	1:15	TD	3:54/1st	L25	Henderson 55 rec
FIU	12	68	5:10	TD	11:54/2nd	M32	Anderson 1 run	LT	3	65	:57	TD	10:12/2nd	L35	Dixon 15 run
FIU	3	69	1:07	TD	7:42/2nd	M31	Thomas 15 run	LT	-			TD	8:45/2nd		Abraham 34 INT
FIU	4	70	1:22	TD	1:14/2nd	M30	Anderson 10 run	LT	1	35	:07	TD	7:25/2nd	M35	Dixon 35 rec
FIU	9	74	2:50	TD	1:05/3rd	M26	Thomas 26 run	LT	8	56	3:33	TD	10:24/4th	L44	Dixon 1 run
FIU	5	61	1:39	TD	9:00/4th	M39	Stockstill 1 run	LT	14	48	7:24	FG	1:49/4th	L45	Barnes 24 FG
LT	15	65	5:46	TD	5:09/1st	M35	Batties 4 rec	Marshall	11	88	4:18	TD	4:23/1st	MU12	Byrd 1 rec
LT	9	26	3:38	FG	11:12/2nd	L32	Clark 23 FG	Marshall	6	19	2:08	FG	10:11/4th	M39	Smith 37 FG
LT	7	83	1:11	TD	9:13/4th	M17	Batties 27 rec	Marshall	9	62	2:34	TD	1:06/4th	MU38	Yurachek 15 rec
Marshall	6	67	1:59	TD	7:15/2nd	M33	Pettis 13 rec	Marshall	3	25		TD	OT	M25	Allen 19 rec
Marshall	5	64	1:48	TD	4:45/3rd	M36	James 12 rec	FAU	3	36	1:07	TD	9:59/1st	M36	Terry 20 rec
Marshall	6	57	2:11	FG	:55/3rd	M42	Clark 19 FG	FAU	2	40	1:15	TD	10:36/2nd	M40	Clark 46 rec
Marshall	2	25		TD	OT	MU25	Batties 27 rec	FAU	7	20	2:52	FG	8:02/3rd	M48	Joseph 45 FG
Marshall	4	-4		FG	OT	MU25	Clark 46 FG	NT	12	75	6:32	TD	7:27/2nd	N25	Smith 1 run
FAU	7	90	2:16	TD	7:43/1st	M20	James 69 rec	UTSA	6	69	2:15	TD	6:33/4th	U31	Taylor 31 rec
FAU	9	52	3:21	FG	:39/1st	M41	Clark 24 FG								
FAU	8	45	3:48	TD	1:54/2nd	F45	Stockstill 13 run								
FAU	4	75	2:03	TD	5:59/3rd	F25	James 62 rec								
NT	10	75	4:01	TD	10:59/1st	M25	Grammer 19 run								
NT	8	75	3:33	TD	2:57/1st	M25	Collis 11 rec								
NT	7	80	2:13	TD	13:59/2nd	M20	Frazier 12 rec								
NT	9	64	3:55	TD	3:32/2nd	M36	Batties 2 rec								
NT	9	45 50	1:22	FG	0:00/2nd	M37	Clark 35 FG								
NT	13	59	4:02	FG	8:09/3rd	M18	Clark 40 FG								
NT	7	48	2:36	TD	:58/3rd	N48	Parker 3 run								
UTSA UTSA	8	64 75	2:49 5:22	TD TD	4:20/1st	M36 M25	Tucker 14 run Parker 7 run								
UTSA	13 12	75 78	5:22 5:57	TD	9:34/2nd 1:13/2nd	M22	Pettis 7 rec								
UTSA	5	78 41	5:57 1:47	TD	11:53/3rd	U41	Tucker 3 run								
UTSA	5	41	1.47	TD	:09/3rd	041	Dale 34 INT								
UTSA	10	79	4:30	TD	8:48/4th	M21	Thomas 5 run								
5.6.	.0	. 0		.0	0.10/101										

CONFERENCE CHAMPIONS: 1956, 1957, 1958, 1959, 1964, 1965, 1985, 1989, 1990, 1992, 2001, 2006

MISCELLANEOUS STATISTICS

MIDDLE TENNESSEE LONG PLAYS (30 or more yds)

Varida		
Yards	Туре	Player(s)
77	INT	CUTRER, Jeremy
*76	Pass	PETTIS, Terry from STOCKSTILL, B.
*75	INT	SANDERS, DJ
*75	Pass	PETTIS, Terry from STOCKSTILL, B.
*69	Pass	JAMES, Richie from STOCKSTILL, B.
*63	FGR	HOWARD, J.
*63	Pass	JAMES, Richie from STOCKSTILL, B.
*62	Rush	PARKER, Jordan
*62	Pass	JAMES, Richie from STOCKSTILL, B.
*59	Pass	BATTIES, Ed from STOCKSTILL, B.
58	Rush	PARKER, Jordan
49	Pass	PETTIS, Terry from STOCKSTILL, B.
46	Pass	DUCKSWORTH, R. from STOCKSTILL, B.
46	Pass	PETTIS, Terry from STOCKSTILL, B.
46	Pass	BATTIES, Ed from STOCKSTILL, B.
45	KR	BATTIES, Ed
42	Pass	ANDERSON, D. from STOCKSTILL, B.
42	Pass	JAMES, Richie from STOCKSTILL, B.
42	Pass	BATTIES, Ed from STOCKSTILL, B.
*42	INT	HARRIS, Darius
41	Pass	BATTIES, Ed from STOCKSTILL, B.
40	Pass	PETTIS, Terry from STOCKSTILL, B.
40	Pass	BATTIES, Ed from STOCKSTILL, B.
37	Pass	JAMES, Richie from STOCKSTILL, B.
*35	Pass	BATTIES, Ed from STOCKSTILL, B.
*34	INT	DALE, Alex
*34	Pass	JAMES, Richie from STOCKSTILL, B.
34	KR	BRYSON, J.
33	Pass	BATTIES, Ed from STOCKSTILL, B.
33	Pass	TUCKER, Shane from STOCKSTILL, B.
32	Pass	COLLIS, C. from STOCKSTILL, B.
32	KR	BRYSON, J.
31	KR	ANDERSON, D.
31	INT	CUTRER, Jeremy
31	KR	ANDERSON, D.
30	KR	BRYSON, J.
30	KR	BRYSON, J.
*30	Pass	JAMES, Richie from STOCKSTILL, B.
30	Pass	FRAZIER, D. from STOCKSTILL, B.
* touchdov	wn scorec	l on play

Opponent Alabama Charlotte Jackson State Charlotte FAU Jackson State Illinois Charlotte FAU Charlotte Charlotte Jackson State FIU Marshall North Texas UTSA Marshall FIU Illinois Charlotte Illinois North Texas UTSA UTSA Charlotte UTSA WKU Charlotte Louisiana Tech Jackson State Jackson State Jackson State FIU Charlotte FIU WKU Alabama WKU Louisiana Tech

GAME-OPENING DRIVES

	MI	DDLE TEN	INES	OPPONENTS				
OPPONENT	PTS	1ST DNS	YDS	RES	PTS	1ST DNS	YDS	RES
JSU	0	1	18	Punt	0	0	1	Punt
Alabama	0	0	9	Fumble	0	0	4	Punt
Charlotte	0	0	5	Punt	0	0	3	Punt
Illinois	0	0	7	Punt	7	4	75	TD
Vanderbilt	3	2	48	FG	0	3	59	Punt
WKU	0	1	14	Punt	7	3	75	TD
FIU	0	0	0	INT	0	1	18	Downs
LA Tech	0	0	0	Punt	0	2	44	Punt
Marshall	0	2	31	Punt	0	0	3	Punt
FAU	0	1	27	Fumble	0	1	22	Punt
North Texas	7	5	75	TD	0	4	51	MFG
UTSA	0	0	2	Punt	0	3	33	Punt

SECOND HALF-OPENING DRIVES

	MIDDLE TENNESSEE						OPPONENTS				
OPPONENT	PTS	1ST DNS	YDS	RES	PTS	1ST DNS	YDS	RES			
JSU	7	3	65	TD	0	0	-5	Punt			
Alabama	0	0	4	Fumble	0	0	-3	MFG			
Charlotte	7	4	69	TD	0	1	3	Punt			
Illinois	0	0	7	Punt	0	3	29	Punt			
Vanderbilt	0	0	6	Punt	0	1	29	INT			
WKU	7	4	75	TD	0	0	7	Punt			
FIU	0	0	2	Punt	3	4	61	FG			
LA Tech	0	3	49	INT	0	0	13	Punt			
Marshall	0	2	38	Downs	0	1	46	MFG			
FAU	0	3	50	INT	3	1	20	FG			
North Texas	3	4	59	FG	0	1	22	Punt			
UTSA	7	5	79	TD	0	2	28	INT			

* touchdown scored on play

RED ZONE

		Times	Times	Total		Rush	Pass	FGs		Faile	d to Sco	ore Inside F	2Z	
Opponent	Score	In RZ	Scored	Pts	TDs	TDs	TDs	Made	FGA	Downs	Int	Fumb	Half	Game
JSU	70-14	9	8	56	8	4	4	0	0	0	1	0	0	0
UA	10-37	3	2	10	1	0	1	1	0	0	0	1	0	0
Charlotte	73-14	5	5	31	4	3	1	1	0	0	0	0	0	0
ILL	25-27	3	3	16	2	0	2	1	0	0	0	0	0	0
Vandy	13-17	3	2	10	1	0	1	1	0	0	0	1	0	0
WKU	28-58	1	1	7	1	0	1	0	0	0	0	0	0	0
FIU	42-34	5	5	35	5	5	0	0	0	0	0	0	0	0
LA Tech	16-45	2	2	10	1	0	1	1	0	0	0	0	0	0
MU	27-24	6	3	17	2	0	2	1	1	0	0	2	0	0
FAU	24-17	2	2	10	1	1	0	1	0	0	0	0	0	0
NT	41-7	7	6	38	5	2	3	1	1	0	0	0	0	0
UTSA	42-7	6	5	35	5	4	1	0	0	0	0	0	1	0
Totals		52	44	275	36	19	17	8	2	0	1	4	1	0
44 of 52 (84.6%)														

CONFERENCE CHAMPIONS: 1935, 1936, 1956, 1957, 1958, 1959, 1964, 1965, 1985, 1989, 1990, 1992, 2001, 2006

2015 SUPERLATIVES

INDIVIDUAL GAME HIGHS Rushes

Punts

Sacks

Points

Punts

29 ANDERSON, D. vs FIU (Oct 17, 2015) Yards Rushing 144 ANDERSON, D. vs FIU (Oct 17, 2015) **TD** Rushes PARKER, Jordan vs Charlotte (Sep 19, 2015) 3 ANDERSON, D. vs FIU (Oct 17, 2015) PARKER, Jordan vs Charlotte (Sep 19, 2015) Long Rush 62 Pass attempts 56 STOCKSTILL, B. at Louisiana Tech (Oct 24, 2015) Pass completions 36 STOCKSTILL, B. at Louisiana Tech (Oct 24, 2015) Yards Passing 381 STOCKSTILL, B. at Louisiana Tech (Oct 24, 2015) **TD** Passes 5 STOCKSTILL, B. vs Charlotte (Sep 19, 2015) Long Pass 76 STOCKSTILL, B. vs Charlotte (Sep 19, 2015) 13 BATTIES, Ed at Illinois (Sep 26, 2015) Receptions Yards Receiving 198 JAMES, Richie at FAU (Nov 14, 2015) TD Receptions 3 BATTIES, Ed vs Charlotte (Sep 19, 2015) Long Reception 76 PETTIS, Terry vs Charlotte (Sep 19, 2015) Field Goals CLARK, Cody vs Vanderbilt (Oct 3, 2015) 2 CLARK, Cody vs Marshall (Nov 7, 2015) CLARK, Cody vs North Texas (Nov 21, 2015) Long Field Goal 46 CLARK, Cody vs Marshall (Nov 7, 2015) OWENS, Trevor at Alabama (Sep 12, 2015) OWENS, Trevor at Illinois (Sep 26, 2015) 45.6 OWENS, Trevor at Illinois (Sep 26, 2015) Punting Avg Long Punt 68 OWENS, Trevor at Illinois (Sep 26, 2015) Punts inside 20 3 BONADIES, Matt at FAU (Nov 14, 2015) Long Punt Return 23 BRYSON, J. vs Jackson State (Sep 5, 2015) Long Kickoff Return 45 BATTIES, Ed at UTSA (Nov 28, 2015) MINTER, Michael vs Marshall (Nov 7, 2015) Tackles 16 2.0 RHODES, Steven at UTSA (Nov 28, 2015) 3.0 BARBER, T.T. vs Marshall (Nov 7, 2015) Tackles For Loss Interceptions 2 CUTRER, Jeremy vs Charlotte (Sep 19, 2015) TEAM GAME HIGHS 62 vs Jackson State (Sep 5, 2015) Rushes 280 vs Charlotte (Sep 19, 2015) Yards Rushing Yards Per Rush 5.7 vs Charlotte (Sep 19, 2015) TD Rushes 6 vs FIU (Oct 17, 2015) 56 at Louisiana Tech (Oct 24, 2015) Pass attempts Pass completions 36 at Louisiana Tech (Oct 24, 2015) Yards Passing 381 at Louisiana Tech (Oct 24, 2015) Yards Per Pass 13.1 vs Charlotte (Sep 19, 2015) TD Passes 5 vs Charlotte (Sep 19, 2015) Total Plays 95 vs Jackson State (Sep 5, 2015) Total Offense 659 vs Charlotte (Sep 19, 2015) Yards Per Play 8.4 vs Charlotte (Sep 19, 2015) 73 vs Charlotte (Sep 19, 2015) Sacks By 4 vs Jackson State (Sep 5, 2015) 36 vs Jackson State (Sep 5, 2015) First Downs at Alabama (Sep 12, 2015) vs FIU (Oct 17, 2015) Penalties 8 87 vs FIU (Oct 17, 2015) Penalty Yards Turnovers 4 at Alabama (Sep 12, 2015) Interceptions By 4 vs Charlotte (Sep 19, 2015) 8 at Alabama (Sep 12, 2015) at Illinois (Sep 26, 2015) 44.7 at Louisiana Tech (Oct 24, 2015) Punting Avg Long Punt 68 at Illinois (Sep 26, 2015) Punts inside 20 3 at FAU (Nov 14, 2015) 23 vs Jackson State (Sep 5, 2015) Long Punt Return **OPPONENT INDIVIDUAL GAME HIGHS**

Rushes	25	Ralph Webb, vs Vanderbilt (Oct 3, 2015)
Yards Rushing	155	Ralph Webb, vs Vanderbilt (Oct 3, 2015)
TD Rushes	3	Derrick Henry, at Alabama (Sep 12, 2015)
		DIXON, Kenneth, at Louisiana Tech (Oct 24, 2015)
Long Rush	52	IVERY, Willy, vs North Texas (Nov 21, 2015)
Pass attempts	55	
Pass completions	33	
Yards Passing	359	, , , , , ,
TD Passes	5	DOUGHTY, B., at WKU (Oct 10, 2015)
Long Pass	69	
		FANT, Nacarius, at WKU (Oct 10, 2015)
Receptions	10	
		OWENS, Thomas, vs FIU (Oct 17, 2015)
Yards Receiving	148	
TD Receptions		TAYLOR, Taywan, at WKU (Oct 10, 2015)
Long Reception	69	
		TAYLOR, Taywan, at WKU (Oct 10, 2015)
Field Goals	3	
Long Field Goal	51	
Punts	11	
Punting Avg	53.0	
Long Punt	59	
Punts inside 20	3	SHOUSE,Gerald, at Louisiana Tech (Oct 24, 2015)

Long Punt Return Long Kickoff Return Tackles Sacks Tackles For Loss Interceptions	38 15 2.0 3.0 1	SCHOMP, Dalton, at FAU (Nov 14, 2015) STOSHAK, Jenson, at FAU (Nov 14, 2015) LEONARD, R., vs FIU (Oct 17, 2015) Zach Cunningham, vs Vanderbilt (Oct 3, 2015) Smoot,Dawuane, at Illinois (Sep 26, 2015) FERGUSON, J., at Louisiana Tech (Oct 24, 2015) THOMPSON, Gary, vs Marshall (Nov 7, 2015) Smoot,Dawuane, at Illinois (Sep 26, 2015) Jemison, Justin, vs Jackson State (Sep 5, 2015) Cyrus Jones, at Alabama (Sep 12, 2015) IWORAH, Prince, at WKU (Oct 10, 2015) LEONARD, R., vs FIU (Oct 17, 2015) FITTE, Beau, at Louisiana Tech (Oct 24, 2015) ABRAHAM, Bryson, at Louisiana Tech (Oct 24, 2015) NOWE, Antavis, vs Marshall (Nov 7, 2015) NEASMAN, Sharro, at FAU (Nov 14, 2015) MCCLAIN, K., vs North Texas (Nov 21, 2015)
OPPONENT TEAL Rushes Yards Rushing Yards Per Rush TD Rushes Pass attempts Pass completions Yards Passing Yards Per Pass TD Passes Total Plays Total Offense Yards Per Play Points Sacks By		VE HIGHS vs Marshall (Nov 7, 2015) vs Vanderbilt (Oct 3, 2015) vs Vanderbilt (Oct 3, 2015) at Alabama (Sep 12, 2015) at Louisiana Tech (Oct 24, 2015) vs Marshall (Nov 7, 2015) vs Marshall (Nov 7, 2015) at WKU (Oct 10, 2015) at Ukusiana Tech (Oct 24, 2015)
First Downs Penalties Penalty Yards Turnovers Interceptions By Punts Punting Avg Long Punt Punts inside 20 Long Punt Return	30 11 86 7 2 11 53.0 59 3 38	at Louisiana Tech (Oct 24, 2015) vs Marshall (Nov 7, 2015) vs Marshall (Nov 7, 2015) vs Charlotte (Sep 19, 2015) at Louisiana Tech (Oct 24, 2015) vs Jackson State (Sep 5, 2015) at WKU (Oct 10, 2015) at FAU (Nov 14, 2015) at Louisiana Tech (Oct 24, 2015) at FAU (Nov 14, 2015) at FAU (Nov 14, 2015)

CONFERENCE CHAMPIONS: 1956, 1957, 1958, 1959, 1964, 1965, 1985, 1989, 1990, 1992, 2001, 2006

THE LAST TIME ...

MIDDLE TENNESSEE SHUT OUT AN OPPONENT: November 9, 2013, vs FIU. Score: 48-0 HAD AN OFFENSIVE DRIVE OF 90 OR MORE YARDS: November 14, 2015 vs FAU (90 yards, TD) RUSHED FOR MORE THAN 300 YARDS: September 19, 2015, vs Charlotte (316 yards) RUSHED FOR MORE THAN 400 YARDS: November 7, 1998, vs Tennessee-Martin (469 yards) PASSED FOR MORE THAN 300 YARDS: November 21, 2015, vs UNT (329 yards) HAD MORE THAN 500 YARDS TOTAL OFFENSE: November 7, 2015, vs Marshall (554 yards) HAD MORE THAN 600 YARDS TOTAL OFFENSE: September 19, 2015, vs Charlotte (695 yards) SCORED MORE THAN 50 POINTS: September 19, 2015, vs Charlotte (73 points) SCORED ON ITS FIRST PLAY FROM SCRIMMAGE: August 29, 2013 vs Western Carolina (Jordan Parker 65-yard run) FAILED TO HAVE AT LEAST 150 YARDS OF TOTAL OFFENSE: September 15, 2007 vs LSU (90 yards) FAILED TO RUSH FOR MORE THAN 100 YARDS: October 24, 2015 vs LA Tech (24 carries, 33 yards) FAILED TO PASS FOR MORE THAN 100 YARDS: November 29, 2014 vs UTEP (99 yards) HELD AN OPPONENT TO LESS THAN 100 YARDS RUSHING: November 14, 2015, vs FAU (75 yards) HELD AN OPPONENT TO LESS THAN 100 YARDS PASSING: September 6, 2014, vs Minnesota (67 yards) HELD AN OPPONENT TO LESS THAN 200 YARDS TOTAL OFFENSE: October 20, 2007, vs Arkansas State (138 yards) HELD AN OPPONENT TO LESS THAN 300 YARDS TOTAL OFFENSE: November 28, 2015 vs UTSA (292 yards) RETURNED A KICKOFF FOR A TOUCHDOWN: November 1, 2012 vs WKU (Reggie Whatley - 96 yards) RETURNED OPENING KICKOFF FOR A TOUCHDOWN: October 6, 2006 vs Louisville (Damon Nickson - 88 yards) RETURNED A PUNT FOR A TOUCHDOWN: September 26, 2014 vs ODU (Kevin Byard - 76 yards) RETURNED A BLOCKED PUNT FOR A TOUCHDOWN: October 24, 2013 vs Marshall (Chris Brown - 3 yards) BLOCKED AN OPPONENT PUNT: November 29, 2014 vs UTEP (Chris Perkins) BLOCKED A FIELD GOAL: November 7, 2015 vs Marshall (Jeremy Cutrer) RETURNED BLOCKED FIELD GOAL FOR A TOUCHDOWN: September 5, 2015 vs Jackson State (Jamarcus Howard - 63 yards) RETURNED A PASS INTERCEPTION FOR A TOUCHDOWN: November 28, 2015, vs UTSA (Alex Dale - 34 yards) RETURNED A FUMBLE FOR A TOUCHDOWN: August 30, 2014 vs Savannah State (Trey Wafford - 20 yards) SCORED A SAFETY: September 26, 2015, vs Illinois SCORED A 2-POINT CONVERSION: November 24, 2012 vs Troy (Jacob Corbaley pass from Logan Kilgore) SCORED ON OFFENSE, DEFENSE AND SPECIAL TEAMS: August 30, 2014 vs Savannah State SCORED ON GAMES FINAL PLAY FOR WIN: October 24, 2013 vs Marshall (9-yard TD reception by Tavarres Jefferson 0:00 on clock) Final Score: MT 51, Marshall 49 PLAYER RUSHED FOR MORE THAN 100 YARDS: November 14, 2015, FAU (Shane Tucker - 103) TWO PLAYERS RUSHED FOR MORE THAN 100 YARDS: November 29, 2014, UTEP (Austin Grammer - 106; Shane Tucker - 101) PLAYER RUSHED FOR MORE THAN 200 YARDS: October 13, 2012, vs FIU (Benny Cunningham - 230 yards) PLAYER HAD 100 OR MORE YARDS RECEIVING: November 14, 2015, vs FAU (Richie James - 198 yards) TWO PLAYERS HAD 100 OR MORE RECEIVING YARDS: September 26, 2015, vs Illinois (Ed Batties - 175, Richie James - 141 yards) HAD 300-YD PASSER, 100-YD RECEIVER, 100-YD RUSHER: November 14,2015 (Brent Stockstill 301 passing, Richie James 198 receiving, Shane Tucker 103 rushing) PLAYED AN OVERTIME GAME: November 7, 2015 vs Marshall (MT 27, Marshall 24; 3 OT) **OPPONENT** MIDDLE TENNESSEE WAS SHUT OUT: December 1, 2012 vs Arkansas State. Score: 45-0 RUSHED FOR MORE THAN 250 YARDS: October 11, 2014 by Marshall (252 yards) RUSHED FOR MORE THAN 400 YARDS: December 3, 2011, by North Texas (464 yards) PASSED FOR MORE THAN 300 YARDS: November 7, 2015, by Marshall (376 yards) PASSED FOR MORE THAN 400 YARDS: October 10, 2015, by WKU (428 yards)

HAD MORE THAN 500 YARDS TOTAL OFFENSE: November 7, 2015, by Marshall (515 yards)

HAD MORE THAN 600 YARDS TOTAL OFFENSE: September 13, 2014, by WKU (718 yards)

HELD MT TO LESS THAN 100 YARDS OF TOTAL OFFENSE: September 15, 2007 vs LSU (90 yards)

HELD MT TO LESS THAN 50 TOTAL RUSHING YARDS: October 24, 2015, LA Tech (33 yards)

HELD MT TO LESS THAN 100 TOTAL PASSING YARDS: November 29, 2014 vs UTEP (99 yards)

SCORED 50 POINTS: October 10, 2015 by WKU: Score: 58-28

RETURNED A KICKOFF FOR A TOUCHDOWN: September 19, 2015, by Charlotte (Uriah LeMay - 48 yards)

RETURNED A PUNT FOR A TOUCHDOWN: September 27, 2013, by BYU (JD Falslev - 71 yards)

SCORED ON A KICKOFF AND PUNT RETURN IN SAME GAME: September 5, 2009, by Clemson

RETURNED A BLOCKED PUNT FOR A TOUCHDOWN: Sept. 26, 2015, Illinois (C. Fejedelem)

BLOCKED A PUNT: September 26, 2015, Illinois (Caleb Day)

BLOCKED A FIELD GOAL: October 12, 2013, by North Texas (Zach Orr)

BLOCKED A PAT: October 6, 2011 by WKU

RETURNED A PASS INTERCEPTION FOR A TOUCHDOWN: November 15, 2014, by FIU (Davison Colimon - 79 yards)

RETURNED A FUMBLE FOR A TOUCHDOWN: September 20, 2014, vs Memphis (Bobby McCain - 59 yards)

SCORED A SAFETY: September 12, 2015 by Alabama

SCORED A TWO-POINT CONVERSON: October 17, 2015 (FIU)

PLAYER RUSHED FOR 100 YARDS: October 10, 2015, WKU (Anthony Wales - 111 yards)

HAD OVER 130 YARDS IN PUNT RETURNS: September 5, 2009, by Clemson (5-135 yards)

2015 PARTICIPATION

2015 PARTICIPATION CHART

2010														
No.	Name	GP/GS	JSU	UA	CHAR	ILL	VU	WKU	FIU	LT	ΜŬ	FAU	NT	UTSA
64 91	ADAMS, David AKINS, Justin	10/2 12/-	XXX XXX	START XXX	XXX	XXX XXX	START XXX	XXX						
25	ANDERSON, D.	9/1			XXX	XXX	XXX	XXX	XXX	XXX	XXX	START	XXX	
17	ANTOINE, A.	12/1	XXX	XXX	XXX	START	XXX							
96 11	AURISMOND, I. BAILEY, Peter	2/- 11/-	XXX XXX	XXX	XXX XXX	XXX	XXX	XXX	XXX	XXX	XXX	XXX	XXX	
38	BARBER, T.T.	12/12	START	START	START	START	START							
19	BARNES, Derek	11/2	XXX		XXX	XXX	XXX	START	XXX	START	XXX	XXX	XXX	XXX
89	BARRON, Tyler	6/1	XXX	XXX	XXX	XXX	XXX	START	 0TA DT	 0TA DT	 0TA DT	 OTA DT	 OTA DT	 OTA DT
80 32	BATTIES, Ed BEAIRD, William	12/12 3/-	START XXX	START XXX	START XXX	START	START	START	START	START	START	START	START	START
74	BEHANAN, Robert	6/-	XXX		XXX	XXX	XXX	XXX						XXX
98	BENNETT, D.	9/-	XXX	XXX	XXX	XXX	XXX				XXX	XXX	XXX	XXX
36 9A	BISACCIA, R. BONADIES, Matt	4/- 7/-	XXX XXX						XXX XXX	XXX	XXX	XXX	XXX XXX	XXX XXX
73	BREWER, C.	12/10	START	START	START	START	XXX	START	START	XXX	START	START	START	START
23	BROWN, Chris	9/-	XXX	XXX	XXX	XXX	XXX	XXX		XXX			XXX	XXX
6A	BROWN, Houston	7/-	XXX	XXX	XXX			XXX	XXX				XXX	XXX
7 5	BRUCE, Jocquez BRYSON, J.	1/- 7/1	XXX	XXX	XXX	XXX	XXX	XXX	START		XXX			
20	BYARD, Kevin	11/9	START	START	XXX	START	START	START	START	START		XXX	START	START
ЗA	CARDWELL, Jim	12/-	XXX	XXX	XXX	XXX	XXX							
63 8A	CHESTER, Josh CLARK, Cody	10/5 12/-	START XXX	START XXX	START XXX	START XXX	START XXX	XXX XXX	XXX	XXX XXX	XXX	XXX XXX	XXX XXX	XXX XXX
10	CLEMONS, Ty	6/-	XXX		XXX	XXX				XXX			XXX	XXX
81	COLLIS, C.	7/5	START	START						XXX	START	XXX	START	START
9	CUTRER, Jeremy	9/9	START	START										
2A 86	DALE, Alex DUCKSWORTH, R.	12/- 11/4	XXX XXX	XXX XXX	XXX START	XXX START	XXX START	XXX XXX	XXX START	XXX	XXX XXX	XXX XXX	XXX XXX	XXX XXX
53	EADS, William	12/-	XXX	XXX	XXX	XXX	XXX							
97	FELTON, Raynard	12/-	XXX	XXX	XXX	XXX	XXX							
13 3	FRAZIER, D. FROST-DIXON, J.	12/- 4/-	XXX	XXX	XXX XXX	XXX	XXX	XXX	XXX	XXX XXX	XXX	XXX XXX	XXX XXX	XXX
27	GARNETT, Ruben	1/-	XXX											
6B	GENOVESE, Nolan	3/-	XXX										XXX	XXX
2 59	GRAMMER, Austin	12/1	XXX START	START START	XXX START	XXX START	XXX XXX	XXX START						
88	HALE, Chris HAMILTON, Lucas	12/11 12/2	XXX	XXX	XXX	XXX	START	START	XXX	XXX	XXX	XXX	XXX	XXX
33	HARGES, Myles	2/-		XXX	XXX									
30	HARRIS, Darius	12/-	XXX	XXX	XXX	XXX	XXX							
28 21	HEARD, D. HOWARD, J.	10/- 11/3	XXX XXX	XXX XXX	XXX XXX	XXX	XXX	XXX XXX	XXX XXX	XXX	XXX XXX	XXX START	XXX START	XXX START
51	HUFF, Shaquille	12/12	START	START	START	START	START							
54	HUNTER, Jaylen	11/11	START	START	START		START							
87 55	JAMES, Richie	12/11	START	START	START XXX	START	START	XXX XXX	START XXX	START XXX	START XXX	START XXX	START START	START START
75	JOHNSON, Carlos JOHNSON, Darius	8/2 6/6			~~~		START	START	START	START	START	START	SIANI	31AN1
2B	KEE, Michael	2/-			XXX								XXX	
85	LIGGINS, D.	1/-	XXX											
48 1A	LINDER, Max LLOYD, Justin	8/- 2/-	XXX XXX	XXX XXX	XXX		XXX	XXX			XXX		XXX	XXX
24	LUCKETT, C.	12/12	START	START	START	START	START							
99	MCBRIDE, Jimal	12/-	XXX	XXX	XXX	XXX	XXX							
45 92	MCCARRON, C. MCNEIL, Pat	12/- 12/12	XXX START	XXX START	XXX START	XXX START	XXX START							
40	MELTON, Chris	12/-	XXX	XXX	XXX	XXX	XXX							
47	MINTER, Michael	10/10			START	START	START	START	START	START	START	START	START	START
5B 50	MOFFATT, J. MOFFITT, Jesse	12/- 1/-	XXX XXX	XXX	XXX	XXX	XXX	XXX						
43	OWENS, Trevor	6/-	XXX	XXX	XXX	XXX	XXX	XXX						
6	PARKER, Jordan	10/6	START	START	START	START	START	START			XXX	XXX	XXX	XXX
41	PENNYCUFF, C. PETTIS, Terry	10/2	OTADT	OTADT	XXX	XXX	XXX	XXX	START	XXX	XXX	XXX	XXX	START
84 29	RANDOLPH, D.	12/8 12/-	START XXX	START XXX	START XXX	START XXX	XXX XXX	XXX XXX	XXX XXX	START XXX	START XXX	START XXX	START XXX	XXX XXX
49	RHODES, Steven	12/12	START	START	START	START	START							
39	ROBERSON, James		XXX	XXX	XXX	XXX	XXX							
65 15	ROGERS, Hunter ROOKER, Canon	12/1 12/-	XXX XXX	XXX XXX	XXX XXX	START XXX	XXX XXX	XXX XXX	XXX XXX	XXX XXX	XXX XXX	XXX XXX	XXX XXX	XXX XXX
31	SANDERS, DJ	12/-	XXX	XXX	XXX	XXX	XXX							
56	SHAKIR, M.	12/11	START	START	START	XXX	START	START	START	START	START	START	START	START
4	SINGLETARY, J. SMITH, Jevontey	8/2 4/-	START XXX	START	XXX XXX	XXX	XXX	XXX			XXX		XXX XXX	XXX
18 83	SMITH, Sean	7/1	~~~		~~~			XXX	XXX	XXX	XXX	START	XXX	XXX
66	STEPHENS, D.	12/12	START	START	START	START	START							
90	STEWART, P.	6/-	XXX	 0TA DT	XXX	 0TA DT	XXX	XXX	 0TA DT	XXX	 0TA DT	 OTA DT	 OTA DT	XXX
12 26	STOCKSTILL, B. THOMAS, Kamani	12/12 6/-	START	START	START	START	START	START	START XXX	START XXX	START XXX	START XXX	START XXX	START XXX
70	TRENT, Conner	11/-	XXX		XXX	XXX	XXX	XXX	XXX	XXX	XXX	XXX	XXX	XXX
1	TUCKER, Shane	10/3	XXX	XXX	XXX	XXX	XXX			XXX	START	XXX	START	START
8 4A	WAFFORD, Trey WALKER, Tristan	12/12 7/-	START XXX	START	START XXX	START	START	START	START XXX	START	START XXX	START XXX	START XXX	START XXX
42	WALKER, Xavier	8/8	START	START	START	START					START	START	START	START
22 52	WATT, Quay	12/7	XXX	XXX	START	XXX	START	START	START	START	START	START	XXX	XXX
52 1B	WELLS, Ykeem WILLIS, Jordan	10/- 3/-	XXX XXX		XXX XXX		XXX	XXX	XXX	XXX	XXX	XXX	XXX	XXX XXX
60	WILLIS, JOIDAN WILSON, Azar	3/- 1/-											XXX	
82	WILSON, William	2/-	XXX		XXX									

CONFERENCE CHAMPIONS: 1956, 1957, 1958, 1959, 1964, 1965, 1985, 1989, 1990, 1992, 2001, 2006									
	GAME HIGHS IN FBS ERA								
Category SCORING	MT In	ndividual Single-Game Highs	OPP	ONENT Individual Single-Game Highs					
Points Touchdowns Field Goals Extra Points	36 6 3 10	Hicks vs La. Tech, 10/7/00; P. Tanner vs UNT, 11/22/08 Hicks vs La. Tech, 10/7/00; P. Tanner vs UNT, 11/22/08 by four players (last Cody Clark vs WKU, 2014) Brian Kelly vs Idaho, 10/6/01; Cody Clark (twice)	24 4 17	by L. Dunbar, NT, 12/3/11; T. Wash., GT, 2012; K. Dixon, LT, 2015 by L. Dunbar, NT, 12/3/11; T. Wash., GT, 2012; K. Dixon, LT, 2015 by G. Schwettman, WKU, 9/13/14 by G. Schwettman, WKU, 9/13/14					
RUSHING Attempts Net Yards Touchdowns	37 311 6	Dwone Hicks vs Vanderbilt, 8/30/01 Dwone Hicks vs La. Tech, 10/7/00 Dwone Hicks vs La. Tech, 10/7/00	40 313 4	Lance Dunbar, North Texas, 12/3/11 Lance Dunbar, North Texas, 12/3/11 Lance Dunbar, North Texas, 12/3/11					
PASSING Completions Attempts Yards Touchdowns Interceptions	36 56 459 6 4	Brent Stockstill vs LA Tech, 10/24/15 Brent Stockstill vs LA Tech, 10/24/2015 Wes Counts vs Idaho, 10/6/01 Wes Counts vs Idaho, 10/6/01 Dwight Dasher, three times	49 71 637 5 4	Brian Lindgren, Idaho, 10/6/01 Brian Lindgren, Idaho, 10/6/01 Brian Lindgren, Idaho, 10/6/01 Brian Lindgren, Idaho, 10/6/01 E. Jacobs, ASU, 11/20/03; J. Babb, ULL, 10/28/06					
TOTAL OFFENSE Yards	471	Joe Craddock vs ULM, 11/3/07	657	Brian Lindgren, Idaho, 10/6/01					
RECEIVING Receptions Yards Touchdowns	13 198 3	Ed Batties vs Illnois, 9/26/15 Richie James vs FAU, 11/14/2015 K. Wright (twice), T. Calico (twice); E. Batties vs Charlotte, 2015	15 221 3	Chris Lacy, Idaho, 10/6/01 Chris Lacy, Idaho, 10/6/01 by four players					
DEFENSE Tackles Sacks Interceptions	18 4 4	Mario Kelso vs Arizona, 9/11/99 Jamari Lattimore vs Louisiana, 9/25/10 Damon Nickson vs ULL, 10/28/06	16 3 2	Jesse Busta, USU, 11/30/02 A. Dorisme, NMSU, 10/11/03; T. Kautai, BYU, 2014 by three players					

LONG PLAYS IN THE FBS (I-A) ERA

Category
RUSH
PASS
RECEPTION
KICKOFF RETURN
PUNT RETURN
INTERCEPTION RETURN
PUNT
FIELD GOAL
*Touchdown Plays

MIDDLE TENNESSEE Long Plays

- *98
 Jordan Parker vs Troy, 11/24/12

 *94
 Joe Craddock vs ULM, 11/3/07
- *94 Jonathan Grigsby vs ULM, 11/3/07
- *97 Eric Russell vs WKU, 11/20/10
- *76 Kevin Byard vs ODU, 9/26/14
- *89 Michael Woods vs NMSU, 10/11/03
 - Colby Smith vs FIU, 8/31/06

79

55

A. Gendreau vs Louisiana 9/25/10

OPPONENT Long Plays

- *88 B. Wallace, USC, 11/18/06; V. Anderson, UL 10/18/08
- *81 Brian Brohm, UL, 9/6/07
- *81 Gary Barnidge, UL, 9/6/07
- *96 C.J. Spiller, Clemson, 9/5/2009
- *80 Dennis Northcutt, Arizona, 11/11/99
- *99 Maurice Holman, UNT, 9/10/05
- 81 Scott Arellano, BYU, 11/1/2014
- 53 Zach Olen, North Texas, 11/13/10

CONFERENCE CHAMPIONS: 1935, 1936, 1956, 1957, 1958, 1959, 1964, 1965, 1985, 1989, 1990, 1992, 2001, 2006

INDIVIDUAL CAREER-HIGHS

1 Shane Tucker

Most Rushing Attempts	25 vs FAU, 2015
Most Rushing Yds 103 vs	USM, 2013; FAU, 2015
Most Rushing TDs2 vs FIL	USM, 2013; UTEP, 2014
Longest Run	
Most Receptions	6 vs USM, 2014
Most Receiving Yards	78 vs USM, 2014
Longest Reception	

2 Austin Grammer

Most Pass Attempts	38 vs Minnesota, 2014
Most Pass Completions .	25 vs ODU, MU, 2014
Most Passing Yards	332 vs USM, 2014
Most TD Passes	3 vs FIU, 2014
Longest Completion	65 vs UAB, 2014
Most Rushing Attempts	19 vs WKU, 2014
Most Rushing Yards	125 vs WKU, 2014
Most Rushing TDs	
Longest Run	59 vs WKU, 2014
Most Receptions	4 vs LA Tech, 2015
Most Receiving Yards	59 vs LA Tech, 2015

4 Jared Singletary

Most Tackles	10 vs Memphis, 2014
Most Solo Tackles 7	vs Memphis, USM, 2014
Most Tackles for Loss	2.0 vs Memphis, 2013
Most QB Sacks	2.0 vs Memphis, 2013
Most Pass Breakups	
Most Interceptions	1, three times
Forced Fumble	1 vs Memphis, 2014
Fumble Recoveries	1, three times
Punt Returns	2, three times
Long Punt Return	

5 Jeremiah Bryson

Most Pass Receptions	
Most Yards Receiving	
Longest Reception	
Most TD Receptions	1 vs USA, 2012
Most Rushing Attempts	20 vs Marshall, 2013
Most Rushing Yards	120 vs UTEP, 2013
Most Rushing TDs	2 four times
Longest Run	

6 Jordan Parker

Most Rushing Attempts
Most Rushing Yards 158 vs ODU, 2014
Most Rushing TDs
_ongest Run
Most Receptions 3 vs ECU, 2013; vs UM, 2014
Most Receiving Yards 50 vs SSU, 2014
Most Receiving TDs1 vs MU, 2014
ongest Reception 50 vs SSU, 2014
Fouchdown Receptions1 vs Marshall, 2014

8 Trey Wafford

Most Tackles9, three times	
Most Solo Tackles	
Most Tackles for Loss2 vs Charlotte, UNT, 2015	
Most Pass Breakups1, four times	
Most Sacks1.0 vs Charlotte, Illinois, 2015	
Forced Fumbles0	
Fumble Recovery 1 vs SSU, UAB, FIU, 2014	

9 Jeremy Cutrer

8 vs Alabama, 2015
6 vs Alabama, 2015
1.0, three times, 2015
1.0 vs LA Tech, 2015
3 vs Marshall, 2015
2 vs Charlotte, 2015
0
1 vs Charlotte, 2015
(punt), vs Marshall (FG)

In Peter Bailey Most Tackles 1.5 vs JSU, 2015 Most Solo Tackles 1, three times, 2015 Most Tackles for Loss 0

10051 3010 Tackles	
Most Tackles for Loss0	
Most Pass Breakups0	
Most Interceptions0	
Forced Fumbles0	
Fumble Recovery0	

12 Brent Stockstill

Most Pass Attempts	56 vs LA Tech, 2015
Most Pass Completions	36 vs LA Tech, 2015
Most Passing Yards	381 vs LA Tech, 2015
Most TD Passes	5 vs Charlotte, 2015
Longest Completion	76 vs Charlotte, 2015
Most Rushing Attempts	6 vs Illinois, 2015
Most Rushing Yards	29 vs Alabama, 2015
Most Rushing TDs	1 vs FIU, 2015
Longest Run	13 vs FAU 2015

13 Demetrius Frazier

Most Pass Receptions	7 vs Memphis, 2014
Most Yards Receiving	. 96 vs Memphis, 2014
Longest Reception	
Most TD Receptions	1 vs UNT, 2015

17 Alexandro Antoine

Most Tackles	9 vs Navy, 2013
Most Solo Tackles3 vs UN	IC, 2013; vs WKU, 2014
Most Tackles for Loss	1.0, three times
Most QB Sacks1.0	vs Memphis, FIU, 2013
Most Interceptions	0
Forced Fumbles	
Fumble Recovery	0

20 Kevin Byard

Most Tackles	
Most Solo Tackles	10 vs ULM, 2012
Most Tackles for Loss	2.0 vs UNT, 2013
Most Pass Breakups	2 vs LA Tech, 2015
Most Interceptions	
Forced Fumbles	1, five times
Fumble Recovery	1 vs ECU, 2013
Punt Return TD1 vs	ODU, 2014 (76 yards)
Blocked Kick	1 vs USM, 2014 (PAT)

22 Quay Watt

10 vs WKU, 2015
9 vs WKU, 2015
1, twice
2 vs Marshall, 2015
0
0
.1 vs Charlotte, 2015

23 Chris Brown

7 vs ODU, 2014
4 vs WKU, 2014
.2 vs Marshall, 2013
1 vs FAU, 2013

24 Cavellis Luckett

10 vs FAU, 2015
8 vs BYU, 2014
2.0 vs FAU, 2015
vs ODU, BYU, 2014
2 vs BYU, 2014
0
2014; vs WKU, 2015
1, three times

25 Desmond Anderson

Most Rushing Attempts	
Most Rushing Yards	144 vs FIU, 2015

Most Rushing TDs	
Longest Run	20 vs Marshall, 2015
Longest Reception	42 vs Marshall, 2015

28 Dontavious Heard

Most Tackles5 vs Alabama, 2015
Most Solo Tackles 2 vs FIU, UNT, UTSA, 2015
Most Tackles for Loss1.0 vs Alabama, 2015
Most Pass Breakups 1, three times, 2015
Most Interceptions0
Forced Fumbles0
Fumble Recovery0

31 DJ Sanders

Most Tackles	6 vs Marshall, 2015
Most Solo Tackles	5 vs Alabama, 2015
Most Tackles for Loss	0
Most Pass Breakups	1, twice
Most Interceptions	1, twice
Forced Fumbles	0
Fumble Recovery	1 vs UNT, 2015

38 T.T. Barber

Most Tackles	15 vs BYU, 2013
Most Solo Tackles10 vs GT,	2012; Marshall, 2013
Most Tackles for Loss	3.0 vs Marshall, 2015
Most QB Sacks	1.0, eight times
Most Pass Breakups	1, seven times
Most Interceptions	1, seven times
Forced Fumbles	1, six times
Fumble Recovery	2 vs Navy, 2013

39 James Roberson

Most Tackles 8 vs Memphis, 2014
Most Solo Tackles 5 vs USM, Navy, 2013
Most Tackles for Loss1.0, four times
Most QB Sacks 1.0 vs BYU, 2014
Fumble Recovery 1 vs FIU, 2012; vs FAU, 2013
Forced Fumble1 three times
Pass Breakups1 vs USM, 2013

42 Xavier Walker

Most Tackles	11 vs UTEP, 2014
Most Solo Tackles	9 vs USM, 2014
Most Tackles for Loss	0
Most Pass Breakups	.2 vs Marshall, 2015
Fumble Recovery	1 vs BYU, 2013
Forced Fumble	1 three times
Most INT 1 vs UNT, 2013	3; vs Memphis, 2014

43 Trevor Owens

Most Punts7	vs Alabama, ILL, 2015
Most Punting Yards	319 vs Illinois, 2015
Best Punting Average	45.6 vs Illinois, 2015
Long Punt	68 vs Illinois, 2015
Inside 20	

47 Mike Minter

Most Tackles	16 vs Marshall, 2015
Most Solo Tackles	13.0 vs Marshall, 2015
Most Tackles for Loss	2.0 vs UTSA, 2015
Most Pass Breakups	3 vs Marshall, 2015
Quarterback Sacks	1 vs Vandy, 2015
Most Interceptions	1 vs FIU, 2015
Forced Fumble	1 vs Vandy, 2015

49 Steven Rhodes

Most Tackles	7 vs FAU, 2014
Most Solo Tackles 5 vs FAU,	2014; vs MU, 2015
Most Tackles for Loss	. 2.0 vs UTSA, 2015
Quarterback Sacks	. 2.0 vs UTSA, 2015
Fumble Recovery	1 vs Charlotte, 2015
Forced Fumble 1 vs MU, 20)14; Charlotte, 2015

CONFERENCE CHAMPIONS: 1956, 1957, 1958, 1959, 1964, 1965, 1985, 1989, 1990, 1992, 2001, 2006

51 Shaquille Huff	
Most Tackles	6 vs Navy, 2013
Most Solo Tackles	4.0 vs FIU, 2015
Most Tackles for Loss	3 vs USM, 2013
Most Sacks	2 vs USM, 2013
Forced Fumbles	1, twice
Fumble Recovery	1 vs UTSA, 2015

80 Ed Batties

Most Pass Receptions	13 vs Illinois, 2015
Most Yards Receiving	175 vs Illinois, 2015
Longest Reception	59 vs Charlotte, 2015
Most TD Receptions	3 vs Charlotte, 2015
Longest Punt Return	61 vs Savannah, 2014
Punt Return TD	1 vs Savannah, 2014

81 Christian Collis

Most Pass Receptions	4, twice
Most Yards Receiving	71 vs FIU, 2013
Longest Reception	
Most TD Receptions	2 vs Memphis, 2012

83 Sean Smith

Most Pass Receptions	1 vs FIU, FAU, 2015
Most Yards Receiving	
Longest Reception	
Most TD Receptions	0

84 Terry Pettis

Most Pass Receptions	5 vs WKU, MU, 2015
Most Yards Receiving	167 vs Charlotte, 2015
Longest Reception	76 vs Charlotte, 2015
Most TD Receptions	2 vs Charlotte, 2015

86 Rod Ducksworth

Most Pass Receptions	
Most Yards Receiving	
Longest Reception	
Most TD Receptions	1 vs Alabama, 2015

87 Richie James

Most Pass Receptions	12 vs Illinois, 2015
Most Yards Receiving	
Longest Reception	
Most TD Receptions	2 vs WKU, FAU, 2015

87 Cody Clark

Most FGs	
Long FG	46 vs Marshall, 2015
Consecutive FGs	
Consecutive PATs	
Points	14 vs WKU, 2014

88 Lucas Hamilton

Most Pass Receptions	1 vs JSU, 2015
Most Yards Receiving	2 vs JSU, 2015
Longest Reception	2 vs JSU, 2015
Most TD Receptions	1 vs JSU, 2015

91 Ju<u>stin Akins</u>

Most Tackles	3 vs UNT, 2015
Most Solo Tackles	2 vs UNT, 2015
Most Tackles for Loss	1.0 vs JSU, 2015
Most QB Sacks	1.0 vs JSU, 2015
Fumble Recovery	0
Forced Fumble	

92 Pat McNeil

Most Tackles	7 vs ULM, 2012
Most Solo Tackles	5 vs ULM, 2012
Most Tackles for Loss	1.0, six times
Most QB Sacks	1 four times
Fumble Recovery	0
Forced Fumble	

97 Raynard Felton Most Tackles......3, eight times

98 Derious Bennett

Most Tackles	5 vs Illinois, 2015
Most Solo Tackles	2, four times
Most Tackles for Loss	0.5 vs UAB, 2014
Most QB Sacks	0
Fumble Recovery	0
Forced Fumble	0

99 Jimal McBride

Most Tackles	5 vs Marshall, 2013
Most Solo Tackles	4, three times
Most Tackles for Loss	2.0, three times
Most QB Sacks	1.0, three times
Fumble Recovery	0
Forced Fumble	

CONFERENCE CHAMPIONS: 1935, 1936, 1956, 1957, 1958, 1959, 1964, 1965, 1985, 1989, 1990, 1992, 2001, 2006

GAME #1 Jackson State 14 Middle Tennessee 70 September 5, 2015 Murfreesboro, TN Floyd Stadium 15,908 3:07 88 degrees Score by Quarters 1 2 3 4 Score Jackson State 0 14 0 0 1 Jackson State 0 14 0 0 1 Middle Tennessee 14 2 3 4 Score Jackson State 0 14 0 0 1 Middle Tennessee 14 28 14 14 7 1st 6:31 MT Hamilton 2 pass from Stockstill (Clark PAT), 9-65, 2:1 1:50 2 1:50 2 1:50 2 1:50 2 1:50 2 1:50 1:50 2 1:50 1:50 2 1:50 1:50 1:50 1:50 2 2 1:61 1:50 1:50 1:50 1:50 2 2 1:61 1:50 1:50 1:50 1:50
Middle Tennessee 70 September 5, 2015 Murfreesboro, TN Floyd Stadium 15,908 3:07 88 degrees Score by Quarters 1 2 3 4 Score Jackson State 0 14 0 0 1 Middle Tennessee 14 28 14 14 7 Ist 6:31 MT Hamilton 2 pass from Stockstill (Clark PAT), 8-76, 3:2 2 7 2 3 4 Score 1st 1:25 MT Batties 4 pass from Stockstill (Clark PAT), 8-77, 3:2 2 2 14 14 7 2nd 12:11JSU Moll 2 pass from Ivy (Deisling PAT), 7-69, 1:50 2nd 9:26 MT Batties 24 pass from Stockstill (Clark PAT), 6-72, 2:45 2nd 9:26 MT Batties 24 pass from Stockstill (Clark PAT), 6-79, 2:45 2nd 0:00 MT Howard 63 blocked field Qsal (Clark PAT) 6-72, 2:45 2nd 4:25 MT Birgson 2 run (Clark PAT), 9-73, 2:25 2nd 0:00 MT Howard 63 blocked field Qsal (Clark PAT) 3:0 4th 13:24 MT Garnet 1 run (Clark PAT), 10-84, 3:30 4th 13:34 MT Garnet 1 run (Clark PAT), 10-84, 3:30 4th 13:34 MT Sanders 75 Interception (Clark PAT) 4:34 MT Sanders 75 Interception (Clark PAT) 4:34 MT Sanders 75 Interception (Clark PAT)
September 5, 2015 Murfreesboro, TN Floyd Stadium 15,908 3:07 88 degrees Score by Quarters 1 2 3 4 Score Jackson State 0 14 0 0 1. Middle Tennessee 14 28 14 14 7. 1st 6:31 MT Hamilton 2 pass from Stockstill (Clark PAT), 8-65, 2:1 1st 1:25 MT Batties 4 pass from Stockstill (Clark PAT), 8-77, 3:2 2nd 12:11.3US Moll 2 pass from Wy Deisling PAT), 7-69, 1:50 2nd 9:26 MT Batties 24 pass from Wy Deisling PAT), 7-69, 1:50 2nd 9:26 MT Batties 24 pass from Wy Deisling PAT), 4-90, 1:13 2nd 4:25 MT Bryson 2 run (Clark PAT), 9-60, 3:46 2nd :43 MT Parker 2 run (Clark PAT), 9-73, 2:25 2nd 0:00 MT Howard 63 blocked field goal (Clark PAT) 3rd 12:46 MT Tucker 12 pass from Stockstill (Clark PAT), 7-69, 2:1 3rd 3:30 MT Bryson 3 run (Clark PAT), 10-59, 3:58 4th 4:34 MT Sanders 75 Interception (Clark PAT) FIRST DOWNS. JSU MIT 9 FIRST DOWNS 9 36 Aushing 36 Aushing 9 36 Aushing Passing 7 15 Netwing 0 2 19 Average Per Rush 0.2 39 Rushing Touchdowns 0 4 Aushing Attempts 0 4 Aushing Attempts 0 4 Aushing 4 Aushing 37 4
September 5, 2015 Murfreesboro, TN Floyd Stadium 15,908 3:07 88 degrees Score by Quarters 1 2 3 4 Score Jackson State 0 14 0 0 1. Middle Tennessee 14 28 14 14 7. 1st 6:31 MT Hamilton 2 pass from Stockstill (Clark PAT), 8-65, 2:1 1st 1:25 MT Batties 4 pass from Stockstill (Clark PAT), 8-77, 3:2 2nd 12:11.3US Moll 2 pass from Wy Deisling PAT), 7-69, 1:50 2nd 9:26 MT Batties 24 pass from Wy Deisling PAT), 7-69, 1:50 2nd 9:26 MT Batties 24 pass from Wy Deisling PAT), 4-90, 1:13 2nd 4:25 MT Bryson 2 run (Clark PAT), 9-60, 3:46 2nd :43 MT Parker 2 run (Clark PAT), 9-73, 2:25 2nd 0:00 MT Howard 63 blocked field goal (Clark PAT) 3rd 12:46 MT Tucker 12 pass from Stockstill (Clark PAT), 7-69, 2:1 3rd 3:30 MT Bryson 3 run (Clark PAT), 10-59, 3:58 4th 4:34 MT Sanders 75 Interception (Clark PAT) FIRST DOWNS. JSU MIT 9 FIRST DOWNS 9 36 Aushing 36 Aushing 9 36 Aushing Passing 7 15 Netwing 0 2 19 Average Per Rush 0.2 39 Rushing Touchdowns 0 4 Aushing Attempts 0 4 Aushing Attempts 0 4 Aushing 4 Aushing 37 4
Floyd Stadium 15,908 3:07 88 degrees Score by Quarters 1 2 3 4 Score Jackson State 0 14 0 0 1 Middle Tennessee 14 28 14 14 7 Ist 6:31 MT Hamilton 2 pass from Stockstill (Clark PAT), 9-65, 2:1 1 1 1 5 1st 1:25 MT Batties 4 pass from Stockstill (Clark PAT), 8-77, 3:2 2 1 2:1 1.5 1 2:26 MT Batties 24 pass from Stockstill (Clark PAT), 6-72, 2:46 2:08 UNIII amis 50 pass from lvy (Deisling PAT), 7-69, 1:50 2:10 2:11 2:10 Moli 2 pass from Stockstill (Clark PAT), 6-72, 2:46 2:11 2:10 Moli 2 pass from Stockstill (Clark PAT), 7-69, 1:50 2:11 2:12 Moli 2 Pass from Stockstill (Clark PAT), 7-69, 2:13 2:11 2:12 Moli 2 Pass from Stockstill (Clark PAT), 7-69, 2:13 2:11 2:12 Moli 2 Pass from Stockstill (Clark PAT), 7-69, 2:13 2:11 2:12 Moli 2 Pass from Stockstill (Clark PAT), 7-69, 2:13 2:11 2:12 Moli 2 Pass from Stockstill (Clark PAT), 7-69, 2:13 2:11 2:12 Moli 2 Pass from Stockstill (Clark PAT), 7-69, 2:13 2:11 2:12 Moli 2 Pass from Stockstill (Clark PAT), 7-69, 2:13 2:11 2:12 Moli 2 Pass fro
Jackson State 0 14 0 0 1. Middle Tennessee 14 28 14 14 74 Ist 6:31 MT Hamilton 2 pass from Stockstill (Clark PAT), 9-65, 2:1 1st 1:52 MT Batties 4 pass from Stockstill (Clark PAT), 8-77, 3:2 2nd 12:11JSU Moll 2 pass from Stockstill (Clark PAT), 8-77, 3:2 2nd 2:211JSU Moll 2 pass from Stockstill (Clark PAT), 6-72, 2:45 2nd 4:25 MT Byston 2 run (Clark PAT), 9-73, 2:25 2nd 0:00 MT Howard 63 blocked field goal (Clark PAT) 3rd 12:46 MT Tucker 12 pass from Stockstill (Clark PAT), 7-69, 1:50 3rd 12:46 MT Tucker 12 pass from Stockstill (Clark PAT), 7-69, 2:13 3rd 3:30 MT Bryson 3 run (Clark PAT), 9-73, 2:25 2nd 0:00 MT Howard 63 blocked field goal (Clark PAT) 3rd 12:46 MT Tucker 12 pass from Stockstill (Clark PAT), 7-69, 2:13 3rd 3:30 MT Bryson 3 run (Clark PAT), 10-84, 3:30 4th 13:24 MT Sanders 75 Interception (Clark PAT) FIRST DOWNS 9 Bushing 2 Passing 7 Passing 7 Passing 7 Passing 20 Average Per Rush 0.2 Average Per Rush 0.2 Rushing Touchdowns 0 <
Jackson State 0 14 0 0 1. Middle Tennessee 14 28 14 14 74 Ist 6:31 MT Hamilton 2 pass from Stockstill (Clark PAT), 9-65, 2:1 1st 1:52 MT Batties 4 pass from Stockstill (Clark PAT), 8-77, 3:2 2nd 12:11JSU Moll 2 pass from Stockstill (Clark PAT), 8-77, 3:2 2nd 2:211JSU Moll 2 pass from Stockstill (Clark PAT), 6-72, 2:45 2nd 4:25 MT Byston 2 run (Clark PAT), 9-73, 2:25 2nd 0:00 MT Howard 63 blocked field goal (Clark PAT) 3rd 12:46 MT Tucker 12 pass from Stockstill (Clark PAT), 7-69, 1:50 3rd 12:46 MT Tucker 12 pass from Stockstill (Clark PAT), 7-69, 2:13 3rd 3:30 MT Bryson 3 run (Clark PAT), 9-73, 2:25 2nd 0:00 MT Howard 63 blocked field goal (Clark PAT) 3rd 12:46 MT Tucker 12 pass from Stockstill (Clark PAT), 7-69, 2:13 3rd 3:30 MT Bryson 3 run (Clark PAT), 10-84, 3:30 4th 13:24 MT Sanders 75 Interception (Clark PAT) FIRST DOWNS 9 Bushing 2 Passing 7 Passing 7 Passing 7 Passing 20 Average Per Rush 0.2 Average Per Rush 0.2 Rushing Touchdowns 0 <
1st 6:31 MT Hamilton 2 pass from Stockstill (Clark PAT), 9-65, 2:1 1st 1:25 MT Batties 4 pass from Stockstill (Clark PAT), 8-77, 3:2 2nd 12:11 JSU Moll 2 pass from lvy (Deisling PAT), 7-69, 1:50 2nd 9:26 MT Batties 24 pass from Stockstill (Clark PAT), 6-72, 2:4 2nd 8:09.30 Williams 50 pass from lvy (Deisling PAT), 4-90, 1:1 2nd 4:25 MT Bryson 2 run (Clark PAT), 9-60, 3:46 2nd :4:26 MT Bryson 2 run (Clark PAT), 9-60, 3:46 2nd :4:30 MT Parker 2 run (Clark PAT), 9-73, 2:25 2nd 0:00 MT Howard 63 blocked field goal (Clark PAT) 3rd 12:46 MT Tucker 12 pass from Stockstill (Clark PAT), 7-69, 2:1 3rd 3:30 MT Bryson 3 run (Clark PAT), 10-59, 3:58 4th 13:24 MT Garnett 1 run (Clark PAT), 10-59, 3:58 4th 4:34 MT Sanders 75 Interception (Clark PAT) FIRST DOWNS 9 R ushing 2 P enalty 0 VET YARDS RUSHING 5 Average Per Rush 0.2 Net Yards Gained Rushing 42 Nating Touchdowns 0 Average Per Rush 37
JSU MT FIRST DOWNS 9 36 Rushing 2 19 Passing 7 15 Penalty 0 22 VET YARDS RUSHING 5 242 Rushing Attempts 20 62 Average Per Rush 0.2 39 Rushing Touchdowns 0 4 Yards Gained Rushing 37 41
JSU MT FIRST DOWNS 9 36 Rushing 2 19 Passing 7 15 Penalty 0 22 NET YARDS RUSHING 5 242 Rushing Attempts 20 62 Average Per Rush 0.2 39 Rushing Touchdowns 0 4 Yards Gained Rushing 37 41
JSU MT FIRST DOWNS 9 36 Rushing 2 19 Passing 7 15 Penalty 0 22 NET YARDS RUSHING 5 242 Rushing Attempts 20 62 Average Per Rush 0.2 39 Rushing Touchdowns 0 4 Yards Gained Rushing 37 41
JSU MT FIRST DOWNS 9 36 Rushing 2 19 Passing 7 15 Penalty 0 22 VET YARDS RUSHING 5 242 Rushing Attempts 20 62 Average Per Rush 0.2 39 Rushing Touchdowns 0 4 Yards Gained Rushing 37 41
JSU MT FIRST DOWNS 9 36 Rushing 2 19 Passing 7 15 Penalty 0 22 VET YARDS RUSHING 5 242 Rushing Attempts 20 62 Average Per Rush 0.2 39 Rushing Touchdowns 0 4 Yards Gained Rushing 37 41
JSU MT FIRST DOWNS 9 36 Rushing 2 19 Passing 7 15 Penalty 0 22 VET YARDS RUSHING 5 242 Rushing Attempts 20 62 Average Per Rush 0.2 39 Rushing Touchdowns 0 4 Yards Gained Rushing 37 41
JSU MT FIRST DOWNS 9 36 Rushing 2 19 Passing 7 15 Penalty 0 22 VET YARDS RUSHING 5 242 Rushing Attempts 20 62 Average Per Rush 0.2 39 Rushing Touchdowns 0 4 Yards Gained Rushing 37 41
Rushing 2 19 Passing 7 15 Penalty 0 2 NET YARDS RUSHING 5 242 Rushing Attempts 20 62 Average Per Rush 0.2 39 Rushing Touchdowns 0 4 Yards Gained Rushing 37 41
Passing 7 15 Penalty 0 2 MET YARDS RUSHING 5 242 Rushing Attempts 20 62 Average Per Rush 0.2 39 Rushing Touchdowns 0 4 Yards Gained Rushing 42 667
NET YÁRDS RUSHING 5 242 Rushing Attempts .20 .62 Average Per Rush .0.2 .39 Rushing Touchdowns .0 .4 Yards Gained Rushing .42 .267 Yards Gatt Rushing .37 .41
Average Per Rush 0.2 3.9 Rushing Touchdowns 0 4 Yards Gained Rushing 42 267 Yards Lost Rushing 37 41
Rushing Touchdowns
Yards Lost Rushing
Tarda Edor Hooming.
NET YARDS PASSING
Completions-Attempts-Int
Average Per Completion
Passing Touchdowns
Total offense plays95
Average Gain Per Play
Penalties: Number-Yards
PUNTS-YARDS
Net Yards Per Punt
Inside 20
Touchbacks0
Fair catch
Average Yards Per Kickoff
Net Yards Per Kickoff
Punt returns: Number-Yards-TD
Average Per Return
Average Per Return
Interceptions: Number-Yds-TD 1-0-0 1-75-1 Fumble Returns: Number-Yds-TD
Miscellaneous Yards
Possession Time
1st Quarter
3rd Quarter
4th Quarter
Fourth-Down Conversions0 of 00 of 0
Red-Zone Scores-Chances
Field goals0-9
Field goals0-9 Sacks By: Number-Yards
Field goals0-9

RUSHING: Jackson State-Johnson, Robert 4-17; Bates, Joshua 2-2; Moore, Jarius 5-minus 9, Ivy, La Montiez 9--5. Middle Tennessee-PARKER, Jordan 16-68; TUCKER, Shane 14-61; GARNETT, Ruben 10-45; BRYSON, J. 9-33; WILLIS, Jordan 3-27; JAMES, Richie 2-12; GRAMMER, Austin 3-14; FRAZIER, D. 2-12; GENO-VESE, Nolan 1-6; TEAM 1-minus 1; STOCKSTILL, B. 1-minus 7.

PASSING: Jackson State-Ivy, La Montiez 22-39-1-264; Morikawa, Jarin 1-1-0-7. Middle Tennessee-STOCKSTILL, B. 24-30-1-348; GRAMMER, Austin 2-3-0-15.

RECEIVING: Jackson State-Williams, Dan 7-130; Moll, Jairus 5-46; Fosselman, Devi 4-64; Johnson, Robert 3-9; Thomas, Ben 1-9;Parish, Benjy 1-7; Garrett, Tevin 1-4; Capler, Stedmon 1-2. Middle Tennessee-BATTIES, Ed 8-123; JAMES, Richie 7-94; COLLIS, C. 3-42; PETTIS, Terry 2-51; TUCKER, Shane 2-45; FRAZIER, D. 2-12; DUCKSWORTH, R. 1-6; PARKER, Jordan 1-4; HAMILTON, Lucas 1-2.

INTERCEPTIONS: Jackson State-Jemison, Justin 1-0. Middle Tennessee-SANDERS, DJ 1-75.

FUMBLES: Jackson State-None. Middle Tennessee-GENO-VESE, Nolan 1-1; TUCKER, Shane 1-0.

	GAME	#2		
(A) #2 A	labama			37
Midd	lle Tenn	essee		10
September			osa. A	L
Denny Stadiu	m 98,568	8 3:07 8	l degi	rees
Score by Quarters	1 2		4	Score
Viddle Tennessee Alabama	0 3 7 16	0 14	7 0	10 37
Alabama	/ 10	14	0	37
Ist 12:38 UA Foster 19 Pod 13:00 MT Clark 20	9 pass from (Coker (Griffith	PAT), 4	-32, 1:44
2nd 9:14 UA Henry 2	run (Griffith P	AT), 10-75, 3	:46	
2nd 5:54 UA Henry I 2nd 2:39 UA Team Sa	fety from blo	AT), 2-70, :24 cked punt	ł	
Brd 10:54 UA Drake 14	4 pass from E	Bateman (Grif	fith PAT), 4-55, 1:26
and 13:00 MT Clark 20 And 9:14 UA Henry 2 And 5:54 UA Henry 1 And 2:39 UA Team Sa And 10:54 UA Drake 14 And 1:33 UA Henry 28 And 1:33 UA Henry 28 And 1:31 MT Duckswoot	th 16 pass fror	n Grammer (Cl	ark PAT),	3:20, 1:15
		мт		UA
FIRST DOWNS				
Rushing Passing				
Penalty		1		2
VET YARDS RUSHING Rushing Attempts	ì			220 .39
Average Per Rush				
Rushing Touchdowns. Yards Gained Rushing		0 91		
Yards Lost Rushing		5		
Yards Lost Rushing VET YARDS PASSING Completions-Attempts Average Per Attempt	-Int	189 	•••••	
Average Per Attempt				7.3
Average Per Completion	on	8.2		
Passing Touchdowns . TOTAL OFFENSE YAR	DS			532
Total offense plays Average Gain Per Play		37		65
-umbles: Number-Lost.	-	3-3		0-0
Fumbles: Number-Lost. Penalties: Number-Yard PUNTS-YARDS Average Yards Per Pur	s			5-40
Average Yards Per Pur Net Yards Per Punt	nt			40.2
Inside 20		1		1
50+ Yards Touchbacks		0		0
Fair catch				2
Fair catch KICKOFFS-YARDS Average Yards Per Kic	koff			6-381
Net Yards Per Kickoff				41.5
Touchbacks Punt returns: Number-Ya	ards-TD	0 2-6-0		2
Average Per Return Kickoff returns: Number				11.7
Average Per Beturn	-Yds-TD	4-82-0 20 5		4-87-0
Average Per Return nterceptions: Number-Y Fumble Returns: Numbe	/ds-TD			1-0-0
-umble Returns: Numbe discellaneous Yards	er-Yds-TD	0-0-0		0-0-0
Possession Time		27:04		32:56
1st Quarter 2nd Quarter		8.02		6:58
3rd Quarter		6:23		8:37
4th Quarter Third-Down Conversion	s			i 1:16 4 of 13
Fird-Down Conversion	ns	1 of 1		2 of 3
Ted-Zone Scores-Unan Touchdowns	ces	2-3		4-6
Field goals Sacks By: Number-Yard		1-3		0-6
AT Kicks	5	0-0 1_1		0-0 5-5
Field Goals Points off turnovers				

RUSHING: Middle Tennessee-STOCKSTILL, B. 5-29; PARKER, Jordan 8-25; TUCKER, Shane 13-18; BRYSON, J. 3-9; GRAM-MER, Austin 2-5. Alabama-Derrick Henry 18-96; Damien Harris 8-55; Kenyan Drake 6-40; Derrick Gore 2-9; Ronnie Clark 2-9; Cooper Bateman 2-6; Jake Coker 1-5.

PASSING: Middle Tennessee-STOCKSTILL, B. 22-42-1-174; GRAMMER, Austin 1-1-0-15. Alabama-Jake Coker 15-26-1-214; Cooper Bateman 11-17-1-98.

RECEIVING: Middle Tennessee-JAMES, Richie 10-95; BATTIES, Ed 4-28; COLLIS, C. 3-21; DUCKSWORTH, R. 2-22; PETTIS, Terry 2-20; PARKER, Jordan 1-2; BARRON, Tyler 1-1. Alabama-A. Stewart 6-21; Kenyan Drake 5-91; O.J. Howard 4-68; Robert Foster 4-49; Calvin Ridley 4-37; Flournoy-Smith 1-31; Damien Harris 1-8; R. Mullaney 1-7.

INTERCEPTIONS: Middle Tennessee-CUTRER, Jeremy 1-77; BYARD, Kevin 1-0. Alabama-Cyrus Jones 1-0.

FUMBLES: Middle Tennessee-BATTIES, Ed 1-1; COLLIS, C. 1-1; TUCKER, Shane 1-1. Alabama-None.

		GA	ME #	# 3		
	49ERS Cha	rlotte	;			14
	Life Mide	dle T	enne	ssee		73
	September Floyd Stadiu					
	<i>Score by Quarters</i> Charlotte Middle Tennessee	1 7 42	2 7 7	3 0 17	4 0 7	Score 14 73
ĵ	1st 11:51 MT Pettis 7 1st 10:01 MT Parker 4 1st 3:11 MT Parker 4 1st 1:11 MT Parker 4 1st :11 MT Pattis 7 1st :03 MT Batties 1st :03 MT Batties 1st :03 MT Batties 2nd :52 CH Phillips 3rd 9:11 MT Parker / 3rd 9:11 MT Parker / 3rd :25 MT Parker / 3rd :26 MT Charker / 3rd :25 MT Harris 4 9:06 MT Anders	62 run (C 4 run (C 5 pass f 9 pass f 35 pass 59 pass 1 run (B 2 run (C 1 FG, 5-: 2 INT (C	Clark PAT lark PAT) freturn rom Stoc from Stoc from Stoc from Stoc rewer PA lark PAT) 21, 2:05 Clark PAT	⁻), 2-62, 2-7 , 7-80, 3:1 ⁻¹ (Brewer PA kstill (Clark kstill (Clark ockstill (Cla bockstill (Cla kT), 6-63, 2 , 11-69, 3:2	79, :35 I (T) (PAT), (PAT), rk PAT) rk PAT) :00 31	1-75, :11 1-9. :03
	FIRST DOWNS			CHA		MT
	Rushing			5		11
	Passing Penalty			1		1
	NET YÁRDS RUSHING Rushing Attempts	G				
	Average Per Rush			3.1		5.7
	Rushing Touchdowns Yards Gained Rushing	 י		1		
	Yards Lost Rushing					
	NET YARDS PASSING Completions-Attempt	3 s-Int	•••••	102		379
	Average Per Attempt.			3.1		
	Average Per Complet Passing Touchdowns	ion				
	TOTAL OFFENSE YA	RDS				659
	Total offense plays Average Gain Per Pla Fumbles: Number-Lost	y				
	Fumbles: Number-Lost					3-2
	Penalties: Number-Yard PUNTS-YARDS			8-315		4-133
	Average Yards Per Pu	int				33.2
	Net Yards Per Punt Inside 20					
	50+ Yards			1		0
	Touchbacks Fair catch					
	KICKOFFS-YARDS			3-186		11-683
	Average Yards Per Ki Net Yards Per Kickoff	CKOTT		62.0		62.1
	Net Yards Per Kickoff. Touchbacks	/ I TE		1		4
	Punt returns: Number-	rards-1L)	1-24-0		23-0
	Average Per Return Kickoff returns: Number	r-Yds-Tl	D	8-208-1		2-60-0
	Average Per Return	Yds-TD				30.0
	Interceptions: Number- Fumble Returns: Numb	per-Yds-	TD	0-0-0		1-3-0
	Miscellaneous Yards Possession Time					
	1st Quarter			7:07		7:53
	2nd Quarter 3rd Quarter					
	4th Quarter			4:17		10:43
	Third-Down Conversion	าร		4 of 16		6 of 14
	Fourth-Down Conversion Red-Zone Scores-Char					
	Touchdowns					
	Field goals Sacks By: Number-Yan	ds				1-5 3-18
	PAT Kicks			2-2		10-10
	Field Goals Points off turnovers					

RUSHING: Charlotte-PHILLIPS, Kalif 15-72; JOHNSON, Matt 7-28; BUIE, Andrew 8-28; SMITH, Bradan 2-20; DUNCAN, G. 2-3; BARDEN, Brooks 3-minus 17; TEAM 1-minus 17. Middle Tennessee-PARKER, Jordan 14-142; ANDERSON, D. 12-66; TUCKER, Shane 11-36; BRYSON, J. 6-36; WILLIS, Jordan 2-10; GRAMMER, Austin 1-4; STOCKSTILL, B. 3-minus 14.

PASSING: Charlotte-BARDEN, Brooks 5-15-1-27; JOHNSON, Matt 5-13-2-60; MCNEILL, Lee 3-5-1-15. Middle Tennessee-STOCK-STILL, B. 23-27-0-369; GRAMMER, Austin 1-2-0-10.

RECEIVING: Charlotte-BOSTICK, Trent 2-39; NESMITH JR, C. 2-17; MURPHY, Richard 2-14; LEMAY, Uriah 2-14; DUKE, Austin 2-3; KOFA, Workpeh 1-8; HOFFMAN, Kyle 1-5; SMITH, Bradan 1-2. Middle Tennessee-JAMES, Richie 6-38; BATTIES, Ed 5-120; PETTIS, Terry 4-167; FRAZIER, D. 4-27; PARKER, Jordan 3-17; WALKER, Tristan 1-10; BRYSON, J. 1-0.

INTERCEPTIONS: Charlotte-None. Middle Tennessee-CUTRER, Jeremy 2-36; HARRIS, Darius 1-42; HARGES, Myles 1-11.

FUMBLES: Charlotte-TEAM 1-0; JOHNSON, Matt 1-1; BARDEN, Brooks 1-1; PHILLIPS, Kalif 1-1. Middle Tennessee-FRAZIER, D. 1-1; STOCKSTILL, B. 1-1; CUTRER, Jeremy 1-0.

CONFERENCE CHAMPIONS: 1956, 1957, 1958, 1959, 1964, 1965, 1985, 1989, 1990, 1992, 2001, 2006

Illinois 27 Middle Tennessee 25 September 26, 2015 Champaign, IL Memorial Stadium 44,366 3:26 77 degrees Score by Quarters 1 2 3 4 Score Middle Tennessee 3 9 0 13 25 Illinois 7 10 7 3 27 Ist 12:55 IL Turne 5 pass from Lunt (Zalewski PAT), 7-75, 2:05 134 MIT 263 263 :44 Clark 42 FG, 14-55, 4:25 2nd 9:07 ILL Zalewski 23 FG, 4-6, 1:09 37 :44 MT Calewski PAT), 7-79, 2:13 Mit 111 MT Batties 13 pass from Stockstill (Clark PAT), 8-72, 3:00 4th 4:11 MT Batties 13 pass from Stockstill (Clark PAT), 8-72, 3:00 Mit 4th 209 ILL Zalewski 27 G, 8-61, 09 37 :44 Uh 1144 MT Batties 13 pass from Stockstill (Clark PAT), 8-72, 3:00 44 4th :09 :1.1 Zelsing Met 411 MT Batties 22 pass from Stockstill (Clark PAT), 8-72, 3:00 Met 41 MT Ill Passing :0 :1 Met 31		GA	ME #	4			
September 26, 2015 Champaign, IL Memorial Stadium 44,366 3:26 77 degrees Score by Quarters 1 2 3 4 Score Middle Tennessee 3 9 0 13 25 Ist 12:55 IL Turner 5 pass from Lunt (Zalewski PAT), 7-75, 2:05 15 1:44 MT Clark 42 FG, 14:55, 4:25 2nd 9:07 1LL Fejedelem blocked punt return (Zalewski PAT), 2-63, :44 7nd 4:49 MT Team Safety 2nd 4:05 MT James 63 pass from Stockstill (Clark PAT), 2-63, :44 2nd :11 LL Zalewski 23 FG, 4-6, 1:09 3rd 2:14 ILL Zalewski 23 FG, 4-6, 1:09 3rd 2:14 ILL Zalewski 51 FG, 8-41, 2:02 IFIRST DOWNS 19 2 Rushing		is				27	
Memorial Stadium 44,366 3:26 77 degrees Score by Quarters 1 2 3 4 Score Middle Tennessee 3 9 0 13 25 Illinois 7 10 7 3 27 1st 12:55 IL Turner 5 pass from Lunt (Zalewski PAT), 7-75, 2:05 1st 1:44 MT Team Safety 2nd 4:05 MT Team Safety 21 11L Zalewski 23 FG, 4-6, 1:09 3rd 2:14 11LL Zalewski 23 FG, 4-6, 1:09 3rd 3rd 1:44 111 TB Tattices 22 pass from Stockstill (Lark PAT), 2-63, :44 4rd 111 TB Tattices 22 pass from Stockstill (Lark PAT), 2-63, :44 4th 1:11 Tattices 22 pass from Stockstill (Lark PAT), 9-2, 3:00 Hth 11:44 TB Tattices 22 pass from Stockstill (Lark PAT), 9-2, 3:00 11 1:44 1:10 38 1:40 Pushing Attempts 16 37 39 39 3:3 1 1 1:3 Pushing Attempts 37 39 36 1:0	Midd	le Te	ennes	ssee		25	
Score by Quarters 1 2 3 4 Score Middle Tennessee 3 9 0 13 25 Illinois 7 10 7 3 27 1st 12:55 IL Turner 5 pass from Lunt (Zalewski PAT), 7-75, 2:05 1:1:44 MT Clark 42 FG, 14-55, 4:25 2nd 9:07 ILL Fejedelem blocked punt return (Zalewski PAT), 2-63, :44 2nd :11 Ll Zalewski 23 FG, 4-6, 1:09 3rd 2:14 LL Vaugin 8 run (Zalewski PAT), 7-49, 2:11 4th 11:44 MT Batties 22 pass from Stockstill (Clark PAT), 8-72, 3:00 4th 4:10 MT Batties 22 pass from Stockstill (Dass failed), 9:81, 4:44 4th 2:09 ILL Zalewski 51 FG, 8-41, 2:02 FIRST DOWNS MT ILL Zalewski 51 FG, 8-41, 2:02 MT ILL VET YARDS RUSHING 38 140 NET YARDS RUSHING 38 140 NET YARDS RUSHING 37 39 Average Per Rush 1.0 3.6 Rushing 106 1.74 Yards Gained Rushing 1.6 3.4 1.4 8.2	September	26, 2	2015 C	Champ			
Middle Tennessee 3 9 0 13 25 Illinois 7 10 7 3 27 1st 12:55 IL Turner 5 pass from Lunt (Zalewski PAT), 7-75, 2:05 1st 1:44 MT Clark 42 FG, 14-55, 4:25 2nd 9:07 ILL Fejedelem blocked punt return (Zalewski PAT), 2-63, :44 2nd 4:05 MT James 63 pass from Stockstill (Clark PAT), 8-72, 3:00 4th 11:14 MT Batties 13 pass from Stockstill (Dark PAT), 8-72, 3:00 4th 4:11 MT Batties 13 pass from Stockstill (Dark PAT), 8-72, 3:00 4th 4:11 MT Batties 13 pass from Stockstill (Dark PAT), 8-72, 3:00 4th 4:11 MT Batties 13 pass from Stockstill (Dark PAT), 8-72, 3:00 4th 4:11 MT Batties 13 pass from Stockstill (Dark PAT), 8-72, 3:00 4th 1:12 2 Rushing Attempts 9	Memorial Stadi	um 4	44,366	3:26	77 de	grees	
Illinois 7 10 7 3 27 1st 12:55 IL Tumer 5 pass from Lunt (Zalewski PAT), 7-75, 2:05 1st 1:44 MT Clark 42 FG, 14-55, 4:25 2nd 9:07 ILL Fejedelem blocked punt return (Zalewski PAT), 7-49, 2:13 44:49 MT Team Safety 2nd 4:05 MT James 63 pass from Stockstill (Clark PAT), 8-72, 3:00 3rd 2:14 ILL Vaugin 8 run (Zalewski PAT), 7-49, 2:11 4th 11:14 MT Batties 22 pass from Stockstill (Dass failed), 9:81, 4:44 4th 2:09 ILL Zalewski 51 FG, 8-41, 2:02 MT ILL PRIST DOWNS 19 22 MET YARDS RUSHING 38 140 Passing 12 11 Passing 10 36 Average Per Rush 1.0 36 Rushing Touchdowns 0 1 1 Yards Cale Rushing 106 174 Yards Gained Rushing 106 174 Yards Cale Rushing 106 174 Yards Cale Rushing 106 174					-		
210 Stor LL Team Safety 2nd 4:49 MT Team Safety 2nd 4:05 MT James 63 pass from Stockstill (Clark PAT), 2-63, :44 2nd 111 LL Zalewski 23 FG, 4-6, 1:09 3rd 2:14 LL Vaughn 8 run (Zalewski PAT), 7-49, 2:11 4th 111 LL Zalewski 23 pg, 4-6, 1:09 3rd 2:14 LL Vaughn 8 run (Zalewski PAT), 7-49, 2:11 4th 1:11 MT Batties 22 pass from Stockstill (Clark PAT), 8-72, 3:00 4th 4:11 MT Batties 22 pass from Stockstill (Clark PAT), 8-72, 3:00 MT ILL Rushing networks to the store st							
210 Stor LL Team Safety 2nd 4:49 MT Team Safety 2nd 4:05 MT James 63 pass from Stockstill (Clark PAT), 2-63, :44 2nd 111 LL Zalewski 23 FG, 4-6, 1:09 3rd 2:14 LL Vaughn 8 run (Zalewski PAT), 7-49, 2:11 4th 111 LL Zalewski 23 pg, 4-6, 1:09 3rd 2:14 LL Vaughn 8 run (Zalewski PAT), 7-49, 2:11 4th 1:11 MT Batties 22 pass from Stockstill (Clark PAT), 8-72, 3:00 4th 4:11 MT Batties 22 pass from Stockstill (Clark PAT), 8-72, 3:00 MT ILL Rushing networks to the store st	1st 12:55 IL Turner 5	pass fr	om Lunt	(Zalewsł	ki PAT), 7	-75, 2:05	
3rd 2:14 ILL Vaugnn 8 run (2alewski PAI), 7-49, 2:11 4th 11:44 MT Batties 13 pass from Stockstill (pass failed), 9-81, 4:44 4th 2:09 ILL Zalewski 51 FG, 8-41, 2:02 MT ILL ILE Valuessi 19 G. 8:41, 2:02 MT ILL Particle Colspan="2"> MT ILL Particle Colspan="2">Particle Colspan="2">Particle Colspan="2">Particle Colspan="2">Particle Colspan="2">Particle Colspan="2">ILL Zalewski 51 FG, 8-41, 2:02 MT ILL Particle Colspan="2">Particle Colspan="2" Particle Colspan="2" <td co<="" td=""><td>2nd 9:07 ILL Fejedele</td><td>FG, 14 m blocl</td><td>-55, 4:25 ked punt</td><td>return (Z</td><td>Zalewski</td><td>PAT)</td></td>	<td>2nd 9:07 ILL Fejedele</td> <td>FG, 14 m blocl</td> <td>-55, 4:25 ked punt</td> <td>return (Z</td> <td>Zalewski</td> <td>PAT)</td>	2nd 9:07 ILL Fejedele	FG, 14 m blocl	-55, 4:25 ked punt	return (Z	Zalewski	PAT)
3rd 2:14 ILL Vaugnn 8 run (2alewski PAI), 7-49, 2:11 4th 11:44 MT Batties 13 pass from Stockstill (pass failed), 9-81, 4:44 4th 2:09 ILL Zalewski 51 FG, 8-41, 2:02 MT ILL ILE Valuessi 19 G. 8:41, 2:02 MT ILL Particle Colspan="2"> MT ILL Particle Colspan="2">Particle Colspan="2">Particle Colspan="2">Particle Colspan="2">Particle Colspan="2">Particle Colspan="2">ILL Zalewski 51 FG, 8-41, 2:02 MT ILL Particle Colspan="2">Particle Colspan="2" Particle Colspan="2" <td co<="" td=""><td>2nd 4:45 MT James 6 2nd 4:05 MT James 6 2nd 11 II J Zalewski</td><td>3 pass 23 FG</td><td>from Sto</td><td>ckstill (C</td><td>lark PAT)</td><td>, 2-63, :44</td></td>	<td>2nd 4:45 MT James 6 2nd 4:05 MT James 6 2nd 11 II J Zalewski</td> <td>3 pass 23 FG</td> <td>from Sto</td> <td>ckstill (C</td> <td>lark PAT)</td> <td>, 2-63, :44</td>	2nd 4:45 MT James 6 2nd 4:05 MT James 6 2nd 11 II J Zalewski	3 pass 23 FG	from Sto	ckstill (C	lark PAT)	, 2-63, :44
MT ILL FIRST DOWNS 19 2 Rushing 6 11 Paasing 12 11 Penalty 1 3 NET YARDS RUSHING 38 140 Rushing Attemptis 37 39 Average Per Rush 10. 36 Rushing Touchdowns 0 11 Yards Gained Rushing 68 34 MET YARDS PASSINC 330 238 Completions-Attempts-Int 29-43-0 29-49-0 Average Per Completion 11.4 8.2 Passing Touchdowns 3 1 TOTAL OFFENSE YARDS 368 378 Total offense plays 80 88 Average Gain Per Play 4.6 4.3 Fumbles: Number-Vasts 1-1 2-0 Penatities: Number-Yards 7-59 6-55 PUNTS-YARDS 8-319 6-227 Average Yards Per Punt 32.2 30.7 Inside 20 1 2	3rd 2:14 ILL Vaughn 8 4th 11:44 MT Batties 1	3 run (Z 3 pass	alewski I from Sto	PAT), 7-4 ckstill (C	9, 2:11 lark PAT)	. 8-72. 3:00	
FIRST DOWNS 19 2 Rushing 6 11 Paasing 12 11 Penalty 1 38 140 Rushing Attempts 37 39 Average Per Rush 10 36 Rushing Touchdowns 0 11 Yards Gained Rushing 106 174 Yards Lost Rushing 68 34 Yards Lost Rushing 68 34 NET YARDS PASSINC 300 238 Completions-Attempts-Int 29-43-0 29-49-0 Average Per Completion 11.4 8.2 Passing Touchdowns 3 1 TOTAL OFENSE YARDS 366 378 Total offense plays 80 88 Average Cain Per Play 4.6 4.3 Fumbles: Number-Vacts 1-1 2-0 Penalties: Number-Yards 7-59 6-65 PUNTS-YARDS 8-319 6-227 Average Yards Per Punt 32.2 30.7 Net Yards Per Punt 32.2 0 1 22 0 Touchbacks	4th 4:11 MT Batties 2 4th 2:09 ILL Zalewski	2 pass 51 FG	from Sto , 8-41, 2:	ckstill (p 02	ass failed	d), 9-81, 4:44	
Rushing 6 11 Passing 12 11 Penality 1 33 NET YARDS RUSHING 38 140 Rushing Attempts 37 39 Average Per Rush 1.0 3.6 Rushing Touchdowns 0 1 Yards Gained Rushing 106 174 Yards Lost Rushing 68 34 NET YARDS PASSING 330 238 Completions-Attempts-Int 29-43-0 29-49-0 Average Per Completion 11.4 8.2 Passing Touchdowns 3 1 TOTAL OFFENSE YARDS 368 378 Met mober-Lost 1-1 2-0 Penalties: Number-Yards 7-59 6-55 PUNTS-YARDS 8-319 6-227 Average Yards Per Punt 39.9 37.8 Net Yards Per Punt 32.2 30.7 Inside 20 1 2 0 Touchbacks 1 1 Para catch	FIRST DOWNS						
Penalty 1 .3 NET YARDS RUSHING. 38 .140 Rushing Attemptis .37 .39 Average Per Rush .10 .36 Rushing Touchdowns .0 .11 Yards Gained Rushing .106 .174 Yards Gained Rushing .106 .174 Yards Gained Rushing .068 .34 MET YARDS PASSINC. .30 .238 Completions-Attempts-Int .29-43-0 .29-49-0 Average Per Completion .11.4 .8.2 Passing Touchdowns .3 .1 TOTAL OFFENSE YARDS .668 .378 Total offense plays .80 .88 Average Gain Per Play .4.6 .4.3 Fumbles: Number-Vacts .1-1 .2-0 Penalties: Number-Yards .7-59 .6-55 PUNTS-YARDS .8-319 .6-227 Average Yards Per Punt .32.2 .30.7 Inside 20 .1 .2 .20 Touchbacks .1 .2 .20+ Yards Per Kickoff .410 <td>Rushing</td> <td></td> <td></td> <td></td> <td>6</td> <td>11</td>	Rushing				6	11	
Rushing Attempts 37 39 Average Per Rush 1.0 3.6 Rushing Touchdowns 0 1 Yards Gained Rushing 106 174 Yards Lost Rushing 68 34 NET YARDS PASSING 330 238 Completions-Attempts-Int 29-43-0 29-49-0 Average Per Attempt 7.7 4.9 Average Per Completion 11.4 8.2 Passing Touchdowns 3 1 TOTAL OFFENSE YARDS 368 378 Total offense plays 80 88 Average Gain Per Play 4.6 4.3 Fumbles: Number-Lost 1-1 2-0 Penalties: Number-Yards 7-59 6-527 Average Yards Per Punt 32.2 30.7 Net Yards Per Punt 32.2 30.7 Net Yards Per Punt 32.2 30.7 Net Yards Per Kickoff 61.0 63.1 Net Yards Per Kickoff 61.0 63.1 Net Yards Per Kickoff 61.0 </td <td>Penalty</td> <td></td> <td></td> <td></td> <td>1</td> <td>3</td>	Penalty				1	3	
Average Per Rush 1.0 3.6 Rushing Touchdowns 0 11 Yards Gained Rushing 106 174 Yards Lost Rushing 68 34 MET YARDS PASSINC 330 238 Completions-Attempts-Int 29-43-0 29-49-0 Average Per Attempt 7.7 4.9 Average Per Completion 11.4 8.2 Passing Touchdowns 3 1 TOTAL OFFENSE YARDS 368 378 Total offense plays 80 88 Average Gain Per Play 4.6 4.3 Fumbles: Number-Lost 1-1 2-0 Penalties: Number-Yards 7.59 6.55 PUNTS-YARDS 8-319 6-227 Average Yards Per Punt 32.2 30.7 Inside 20 1 1 2 S0+ Yards 7.59 6.55 7.442 Average Yards Per Punt 32.2 30.7 1 Net Yards 7.45 6.41.1 2 <							
Yards Gained Rushing. 106 174 Yards Lost Rushing. .68 .34 NET YARDS PASSING. 330 .238 Completions-Attempts-Int .2943-0 .2949-0 Average Per Attempt .7.7 .49 Average Per Completion .11.4 .82 Passing Touchdowns .3 .1 TOTAL OFFENSE YARDS .866 .378 Total offense plays. .80 .88 Average Gain Per Play .4.6 .4.3 Fumbles: Number-Lost .1-1 .2-0 Penalties: Number-Lost .1-1 .2-0 Penalties: Number-Vards .7.59 .6-55 PUNTS-YARDS .8319 .6-227 Average Yards Per Punt .32.2 .30.7 Inside 20 .1 .2 20- Yards. .2 .0 Tuschacks .1 .1 Pair catch .0 .1 Average Yards Per Kickoff .61.0 .63.1 Net Yards Per Kickoff .61.0 .63.1 Net Yards Per Kickoff .61.0 .63.1	Average Per Rush			1.	0	3.6	
Yards Lost Rushing. 68 34 NET YARDS PASSING. 330 238 Completions-Attempts-Int 29-49-0 Average Per Attempt 7.7 4.9 Average Per Completion 11.4 8.2 Passing Touchdowns 3 1 TOTAL OFFENSE YARDS 368 378 Total offense plays 80 88 Average Gain Per Play 4.6 4.3 Fumbles: Number-Lost 1-1 2-0 Penalties: Number-Yards 7-59 6-55 PUNTS-YARDS 8-319 6-227 Average Vards Per Punt 39.9 9.78 Net Yards Per Punt 32.2 30.7 Inside 20 1 2 50+ Yards 2 0 Touchbacks 1 1 Fair catch 0 1 Verage Yards Per Kickoff 61.0 63.1 Net Yards Per Kickoff 41.0 39.3 Touchbacks 1 4 4 Punt returns: Number-Yads-TD 2-23.0 6-41-1 Average Per Return </td <td></td> <td></td> <td></td> <td></td> <td></td> <td></td>							
Completions-Attempts-Int 29-43-0 29-49-0 Average Per Attempt 7.7 .4.9 Average Per Completion 11.4 .8.2 Passing Touchdowns 3 1 TOTAL OFENSE YARDS 368 .378 Total offense plays .80 .88 Average Gain Per Play .4.6 .4.3 Fumbles: Number-Lost .1-1 .2-0 Penalties: Number-Yards .7.59 .6-55 PUNTS-YARDS .8-319 .6-227 Average Yards Per Punt .39.9 .37.8 Net Yards Per Punt .32.2 .00 Touchbacks .1 .2 50+ Yards. .2 .0 Touchbacks .1 .2 Average Yards Per Kickoff .61.0 .63.1 Net Yards Per Kickoff .41.0 .39.3 Touchbacks .1 .4 Average Pards Per Kickoff .41.0 .39.3 Touchbacks .1 .4 Average Per Return .2.3 <td< td=""><td>Yards Lost Rushing</td><td></td><td></td><td>6</td><td>8</td><td></td></td<>	Yards Lost Rushing			6	8		
Average Per Attempt. 7.7 4.9 Average Per Completion 11.4 8.2 Passing Touchdowns 3 1 TOTAL OFFENSE YARDS 368 378 Total offense plays 80 88 Average Gain Per Play 4.6 4.3 Fumbles: Number-Lost 1-1 2-0 Penalties: Number-Yards 7-59 6-55 PUNTS-YARDS 8-319 6-227 Average Yards Per Punt 32.2 30.7 Inside 20 1 2 50+ Yards 2 0.7 Inside 20 1 1 Fair catch 0 1 1 Fair catch 0 1 1 Varage Yards Per Klickoff 61.0 63.1 4 Punt returns: Number-Yds-TD 2-23.0 6-41.1 4 Average Per Return 11.5 6.8 1 4 Punt returns: Number-Yds-TD 0-0.0 0-0 1 23 188 Interceptions	Completions-Attempts-	Int		29-43-	0	. 29-49-0	
Passing Touchdowns 3 1 TOTAL OFENSE YARDS 368 378 Total offense plays 80 88 Average Gain Per Play 4.6 4.3 Fumbles: Number-Lost 1-1 2-0 Penalties: Number-Yards 7-59 6-55 PUNTS-YARDS 8-319 6-227 Average Yards Per Punt 39.9 37.8 Net Yards Per Punt 32.2 30.7 Inside 20 1 .22 50+ Yards. 2 .0 Touchbacks 1 .1 Fair catch 0 .1 Average Yards Per Kickoff .41.0 .39.3 Touchbacks 1 .1 Punt returns: Number-Yards-TD .23.0 .64.11 Average Per Return .23.0 .64.11 Average Per Returns: Number-Yds-TD .0-0 .00 Punt returns: Number-Yds-TD .0-0 .00 Fueld per Return .23.3 .68.8 Interceptions: Number-Yds-TD .0-0 .00 Possession Time .30.42 .29.13	Average Per Attempt			7.	7	4.9	
TOTAL OFFENSE YARDS 368 378 Total offense plays 80 88 Average Gain Per Play 4.6 4.3 Fumbles: Number-Lost 1-1 2-0 Penalties: Number-Yards 7-59 6-655 PUNTS-YARDS 8-319 6-227 Average Yards Per Punt 32.2 30.7 Inside 20 1 2 50+ Yards 2 0.07 Inside 20 1 1 Fair catch 0 1 1 Fair catch 0 1 1 1 KICKOFFS-YARDS 5-305 7-442 Average Yards Per Klickoff 61.0 63.1 Net Yards Per Klickoff 61.0 63.1 4 Punt returns: Number-Yds-TD 2-23-0 6-41-1 Average Pare Beturn 11.5 6.8 1 4 Put returns: Number-Yds-TD 2-23-0 6-41-1 Average Pare Beturn 15.0 6.7 Average Per Returns: Number-Yds-TD 0-0-0 1-23-0 16.2 <	Passing Touchdowns	on		11.	4 3		
Average Gain Per Play. 4.6 4.3 Fumbles: Number-Lost. 1-1 2-0 Penalties: Number-Yards. .7-59 .6-55 PUNTS-YARDS. 8-319 .6-227 Average Yards Per Punt .39.9 .97.8 Net Yards Per Punt .32.2 .30.7 Inside 20 .1 .2 50+ Yards. .2 .0 Touchbacks .1 .1 Fair catch .0 .11 Net Yards Per Kickoff .61.0 .63.1 Net Yards Per Kickoff .61.0 .63.1 Net Yards Per Kickoff .10.0 .39.3 Touchbacks .1 .4 Punt returns: Number-Yads-TD .2-23.0 .6-41-1 Average Per Return .1.5 .6.8 Kickoff returns: Number-Yds-TD .0-0.0 .0-0 Punt returns: Number-Yds-TD .0-0.0 .0-0 Werage Per Return .2.3 .18.8 Interceptions: Number-Yds-TD .0-0.0 .0 Possession Time	TOTAL OFFENSE YAR	DS		36	8		
Fumbles: Number-Lost 1-1 2-0 Penalties: Number-Yards 7-59 6-55 PUNTS-YARDS 8-319 6-227 Average Yards Per Punt 39.9 37.8 Net Yards Per Punt 32.2 30.7 Inside 20 1 2 50+ Yards 2 0 Touchbacks 1 1 Fair catch 0 1 1 Average Yards Per Kickoff 61.0 63.1 Net Yards Per Kickoff 61.0 63.1 Average Yards Per Kickoff 61.0 63.1 Nuchbacks 1 4 Punt returns: Number-Yds-TD 2-23-0 6-41-1 Average Per Return 11.5 6.8 Kickoff returns: Number-Yds-TD 0-0-0 1-20-0 Average Per Return 2.3 1.8 Interceptions: Number-Yds-TD 0-0-0 1-23-0 Miscellaneous Yards 0 0 0 Possession Time 30.42 29:18 1st Quarter	Average Gain Per Play			4.	6		
PUNTS-YARDS 8-319 6-227 Average Yards Per Punt 39.9 37.8 Net Yards Per Punt 32.2 30.7 Inside 20 1 2 50+ Yards 2 0 Touchbacks 1 1 Fair catch 0 1 1 KICKOFFS-YARDS 5305 7442 Average Yards Per Kickoff 61.0 63.1 Net Yards Per Kickoff 41.0 39.3 Touchbacks 1 4 Punt returns: Number-Yards-TD 2-23-0 6-41-1 Average Per Return 13-6 6.8 Kickoff returns: Number-Yds-TD 3-67-0 4-75-0 Average Per Returns: Number-Yds-TD 0-0-0 1-23-0 Miscellaneous Yards 0 0 0 Possession Time 30:42 29:18 1st Quarter 6:47 8:13 1st Quarter 9:49 5:11 Third-Down Conversions 5 of 18 8 of 19 Fourth-Down Conversions 3 of 3 1 of 2	Fumbles: Number-Lost			1-	1	2-0	
Average Yards Per Punt 39.9 37.8 Net Yards Per Punt 32.2 30.7 Inside 20 1 2 50+ Yards 2 0 Touchbacks 1 1 Fair catch 0 1 Average Yards Per Kickoff 61.0 63.1 Net Yards Per Kickoff 61.0 63.1 Punt returns: Number-Yds-TD 2.23.0 6-41.1 Average Per Return 22.3 68.8 Kickoff returns: Number-Yds-TD 0-0.0 0-0.0 Fumble Returns: Number-Yds-TD 0-0.0 0.0 Fumble Returns: Number-Yds-TD 0-0.0 0.0 Possession Time 30.42 29:18 Ist Quarter 64.47 8:13 2nd Quarter 9:49 5:11 Third-Down Conversions 5 of 18 8 of 19 Fourth-Down Conversions							
Inside 20. 1	Average Yards Per Pur	nt			9	37.8	
50- Yards. 2 .0 Touchbacks 1 .1 Fair catch 0 .1 NetYards Per Kickoff .61.0 .63.1 Net Yards Per Kickoff .61.0 .63.1 Net Yards Per Kickoff .61.0 .63.1 Punt returns: Number-Yards-TD .23.20 .64.1-1 Average Per Return .22.3 .66.8 Kickoff returns: Number-Yds-TD .0-0.0 .475-0 Hum telturns: Number-Yds-TD .0-0.0 .0-0.0 Hum bel Returns: Number-Yds-TD .0-0.0 .0-0.0 Miscellaneous Yards .0 .0 .0 Possession Time .30.42 .29:18 .13 1st Quarter .647 .81.3 .27 3rd Quarter .63.3 .527 .34 .10.27 3rd Quarter .643 .10.27 .33 .527 3rd Quarter .3.3 .3.6 .11 .11 Fourth-Down Conversions .5 of 18 .6 of 19 .11 Pou							
Fair catch. 0	50+ Yards				2	0	
KICKOFFS-YARDS 5-305 7-442 Average Yards Per Kickoff 61.0 63.1 Net Yards Per Kickoff 41.0 39.3 Touchbacks 1 4 Punt returns: Number-Yards-TD 2-23-0 6-41-1 Average Per Return 21.5 6.6 Kickoff returns: Number-Yds-TD 3-67-0 4-75-0 Average Per Return 22.3 18.8 Interceptions: Number-Yds-TD 0-0-0 0-0-0 Fumble Returns: Number-Yds-TD 0-0-0 1-23-0 Miscellaneous Yards 0 0 0 Possession Time 30:42 29:18 1st Quarter 647 8:13 2nd Quarter 643 10:27 3rd Quarter 9:33 5:27 3rd Quarter 9:49 5:11 Third-Down Conversions 5 of 18 8 of 19 5:11 11 1:42 244 3:3 1:42 Fourth-Down Conversions 2 of 18 1.13 1:16 2:3 3:6 1:11 Third-Down Conversions	Touchbacks Fair catch				1 0	1	
Net Yards Per Kickoff. 41.0 39.3 Touchbacks 1 4 Punt returns: Number-Yards-TD 2-23.0 6-41-1 Average Per Return 11.5 6.8 Kickoff returns: Number-Yds-TD 367-0 4-75-0 Average Per Return 22.3 18.8 Interceptions: Number-Yds-TD 0-0.0 0-0-0 Fumble Returns: Number-Yds-TD 0-0.0 1-23.0 Miscellaneous Yards 0 0 0 Possession Time 30:42 29:18 1st Quarter 6:47 8:13 2nd Quarter 6:47 8:13 2nd Quarter 4:33 10:27 4th Quarter 9:49 5:11 Thrid-Down Conversions 5 of 18 8 of 19 Fourth-Down Conversions 3 of 3 1 of 2 24.3 3.6 Touchdowns 2-3 2-6 3-31 1-6 Sacks By: Number-Yards 2-26 3-31 1-6 Sacks By: Number-Yards 2-26 3-31 1-6	KICKOFFS-YARDS			5-30	5	7-442	
Touchbacks 1							
Average Per Return 11.5 6.8 Kickoff returns: Number-Yds-TD 3-67-0 4-75-0 Average Per Return 22.3 18.8 Interceptions: Number-Yds-TD 0-0-0 0-0-0 Fumble Returns: Number-Yds-TD 0-0-0 1-23-0 Miscellaneous Yards 0 0 0 Possession Time 30:42 29:18 13 1st Quarter 6:47 8:13 2nd Quarter 6:33 5:27 3rd Quarter 9:33 5:27 3rd Quarter 9:49 5:11 Thrid-Down Conversions 5 of 18 8 of 19 5:11 10:27 Pourth-Down Conversions 3 of 3 1 of 2 Red-Zone Scores-Chances 3:3 3:6 Touchdowns 2-3 2-6 3:31 1-6 Sacks By: Number-Yards 2:26 3:31 PAT Kicks 2-2 3:3 1 of 2 2:3 3:4 1:4	Touchbacks				1	4	
Kickoff returns: Number-Yds-TD. 3-67-0 4-75-0 Average Per Return .22.3 18.8 Interceptions: Number-Yds-TD 0-0.0 0-0-0 Fumble Returns: Number-Yds-TD 0-0.0 0.0 Miscellaneous Yards 0.0 0.0 Possession Time 30:42 29:18 1st Quarter 6:47 8:13 2nd Quarter 9:33 5:27 3rd Quarter 9:33 10:27 4th Quarter 9:49 5:11 Third-Down Conversions 5 of 18 8 of 19 Fourth-Down Conversions 2 of 3 1 of 2 Red-Zone Scores-Chances 3-3 3-6 Touchdowns 2-3 2-6 Field goals 1-3 1-6 Sacks By: Number-Yards 2-26 3-31 PAT Kicks 2-2 3-31							
Interceptions: Number-Yds-TD 0-0-0 0-0-0 Fumble Returns: Number-Yds-TD 0-0-0 1-23-0 Miscellaneous Yards 0 0 0 Possession Time 30:42 29:18 31 1st Quarter 6:47 8:13 2nd Quarter 6:33 5:27 3rd Quarter 9:33 5:27 3rd Quarter 9:49 5:11 Third-Down Conversions 5 of 18 8 of 19 5:11 Third-Down Conversions 3 of 3 1 of 2 Red-Zone Scores-Chances 3:3 3:6 Touchdowns 2:3 2:6 Field goals 1:3 1:6 Sacks By: Number-Yards 2:26 3:31 PAT Kicks 2:2 3:3 16 3:3 3:3	Kickoff returns: Number-	Yds-TE	D	3-67-	0	4-75-0	
Fumble Returns: Number-Yds-TD 0-0-0 1-23-0 Miscellaneous Yards 0 0.0 Possession Time 30:42 29:18 1st Quarter 6:47 8:13 2nd Quarter 9:33 5:27 3rd Quarter 9:33 10:27 4th Quarter 9:49 5:11 Third-Down Conversions 5 of 18 8 of 19 Fourth-Down Conversions 3 of 3 1 of 2 Red-Zone Scores-Chances 3-3 3-6 Tield goals 1-3 1-6 Sacks By: Number-Yards 2-26 3-31 PAT Kicks 2-2 3-3	Average Per Return				3		
Possession Time 30:42 29:18 1st Quarter 6:47 8:13 2nd Quarter 9:33 5:27 3rd Quarter 9:33 5:27 3rd Quarter 4:33 10:27 4th Quarter 9:49 5:11 Third-Down Conversions .5 of 18 .8 of 19 Fourth-Down Conversions .3 of 3 1 of 2 Red-Zone Scores-Chances .3-3 .3-6 Touchdowns .2-3 .2-6 Sacks By: Number-Yards .2-26 .3-31 Pail Kicks .2-2 .3-3 Pail Kicks .2-2 .3-31	Fumble Returns: Number	er-Yds-	TD	0-0-	0 0	1-23-0	
1st Quarter 6:47 8:13 2nd Quarter 9:33 5:27 3rd Quarter 9:33 10:27 4th Quarter 9:43 10:27 4th Quarter 9:49 5:11 Third-Down Conversions 5 of 18 8 of 19 Fourth-Down Conversions 3 of 3 1 of 2 Red-Zone Scores-Chances 3-3 3-6 Touchdowns 2-3 2-6 Field goals 1-3 1-6 Sacks By: Number-Yards 2-26 3-31 PAT Kicks 2-2 3-3 Field Goals 1-2 2-3	Miscellaneous Yards			20.4	0	0	
3rd Quarter 4:33 10:27 4th Quarter 9:49 5:11 Third-Down Conversions 5 of 18 8 of 19 Fourth-Down Conversions 3 of 3 1 of 2 Red-Zone Scores-Chances 3-3 3-6 Touchdowns 2-3 2-6 Field goals 1-3 1-6 Sacks By: Number-Yards 2-26 3-31 PAT Kicks 2-2 3-3 Field Goals 1-2 2-3							
4th Quarter 9:49 5:11 Third-Down Conversions 5 of 18 8 of 19 Fourth-Down Conversions 3 of 3 1 of 2 Red-Zone Scores-Chances 3-3 3-6 Touchdowns 2-3 2-6 Field goals 1-3 1-6 Sacks By: Number-Yards 2-26 3-31 PAT Kicks 2-2 3-3 Field Goals 1-2 2-3							
Fourth-Down Conversions 3 of 3 1 of 2 Red-Zone Scores-Chances 3-3 3-6 Touchdowns 2-3 2-6 Field goals 1-3 1-6 Sacks By: Number-Yards 2-26 3-31 PAT Kicks 2-2 3-3 Field Goals 1-2 2-3	4th Quarter			9:4	9	5:11	
Red-Zone Scores-Chances 3-3 3-6 Touchdowns 2-3 2-6 Field goals 1-3 1-6 Sacks By: Number-Yards 2-26 3-31 PAT Kicks 2-2 3-3 Field Goals 1-2 2-3							
Touchdowns	Red-Zone Scores-Chan	IS Ces		3 Of 3-	з З	1 of 2 3-6	
Sacks By: Number-Yards	Touchdowns			2-	3	2-6	
PAT Kicks	Field goals Sacks By: Number-Yard	s		1- 2-2	3 6		
Heid Goals 1-2 2-3 Points off turnovers 0 3	PAT Kicks			2-	2	3-3	
	Points off turnovers			1-	2 0	2-3	

RUSHING: Middle Tennessee-PARKER, Jordan 23-70; BRYSON, J. 4-16; ANDERSON, D. 2-1; TEAM 2-minus 19; STOCKSTILL, B. 6-minus 30. Illinois-Ferguson, Josh 20-83; Vaughn, Ke'Shawn 13-80; Crouch, Chayce 1-4; Enyenihi, Henry 1-2; Team 1-minus 2; Lunt, Wes 3-minus 27.

PASSING: Middle Tennessee-STOCKSTILL, B. 29-42-0-330; TEAM 0-1-0-0. Illinois-Lunt, Wes 29-49-0-238.

RECEIVING: Middle Tennessee-BATTIES, Ed 13-175; JAMES, Richie 12-141; FRAZIER, D. 2-9; DUCKSWORTH, R. 1-5; PARKER, Jordan 1-0. Illinois-Allison, G. 10-128; Cain,Desmond 7-48; Turner,Malik 4-17; Murdock, M. 3-24; Taylor,Dionte 2-17; Ferguson,Josh 2-1; Vaughn,Ke'Shawn 1-3.

INTERCEPTIONS: Middle Tennessee-None. Illinois-None.

FUMBLES: Middle Tennessee-STOCKSTILL, B. 1-1. Illinois-Ward, Jihad 1-0; Lunt, Wes 1-0.

GAME #	5	
Vanderbilt		17
Middle Tennes	see	13
October 3, 2015 Murfi		
Floyd Stadium 25,411 3		
Score by Quarters12Vanderbilt30	3 4 0 14	Score 17
Middle Tennessee 3 3	0 7	13
1st 12:57 MT Clark 44 FG, 8-48, 2:03 1st :45 VU Openshaw 40 FG, 4-7, 1: 2nd 12:42 MT Clark 28 FG, 11-64, 3:03	28	
4th 12:26 MT Batties 18 pass from Stor 4th 6:14 VU McCrary 29 run (Opensh 4th 1:12 VU Webb 39 run (Openshaw	ckstill (Clark PA aw PAT), 6-51, PAT), 7-87, 2:	AT), 12-63, 5:13 1:38 01
FIRST DOWNS	VU	МТ
Rushing		4
Passing Penalty	0	1
NET YARDS RUSHING Rushing Attempts	237 41	34 23
Average Per Rush	5.8	
Rushing Touchdowns Yards Gained Rushing	2 254	0
Yards Lost Rushing	17	14
NET YARDS PASSING Completions-Attempts-Int Average Per Attempt		
Average Per Attempt	18-31-2 5.7	32-51-0
Average Per Completion	9.8	8.9
Passing Touchdowns	0	1
Total offense plays		
Average Gain Per Play		4.3
Fumbles: Number-Lost Penalties: Number-Yards		
PUNTS-YARDS	5-157	6-196
Average Yards Per Punt		
Net Yards Per Punt Inside 20		
50+ Yards		
Touchbacks		
Fair catch		2 1-261
Average Yards Per Kickoff		
Net Yards Per Kickoff		
Touchbacks Punt returns: Number-Yards-TD		I 2-5-0
Average Per Return		2.5
Kickoff returns: Number-Yds-TD	3-50-0	1-25-0
Average Per Return		
Interceptions: Number-Yds-TD Fumble Returns: Number-Yds-TD	0-0-0	
Miscellaneous Yards Possession Time	0	0
1st Quarter	31:15 9:11	28:45 5:49
2nd Quarter	7:09	7:51
3rd Quarter	7:58	7.02
411 Quarter Third-Down Conversions	6:57 7 of 17	8 of 19
4th Quarter	1 of 1	0 of 2
Red-Zone Scores-Chances	0-0	2-3
Touchdowns Field goals		
Sacks By: Number-Yards	0-0	2-9
PAT Kicks		1-1
Field Goals Points off turnovers		
		U

RUSHING: Vanderbilt-Ralph Webb 25-155; Trent Sherfield 1-34; Johnny McCrary 6-33; Dallas Rivers 8-18; TEAM 1-minus 3. Middle Tennessee-BRYSON, J. 7-17; STOCKSTILL, B. 3-11; TUCKER, Shane 10-9; PARKER, Jordan 2-2; TEAM 1-minus 5.

PASSING: Vanderbilt-Johnny McCrary 18-31-2-177. Middle Tennessee-STOCKSTILL, B. 2-51-0-286.

RECEIVING: Vanderbilt-Trent Sherfield 6-63; Caleb Scott 3-43; Kris Kentera 3-32; Ralph Webb 2-21; C. Dorrell 1-10; Ronald Monroe 1-4; Steven Scheu 1-3; L. Rayford 1-1. Middle Tennessee-BATTIES, Ed 10-82; JAMES, Richie 8-95; TUCKER, Shane 4-16; BARNES, Derek 3-37; PETTIS, Terry 2-27; DUCKSWORTH, R. 2-19; FRA-ZIER, D. 1-8; PARKER, Jordan 1-4; BRYSON, J. 1-minus 2.

INTERCEPTIONS: Vanderbilt-None. Middle Tennessee-BYARD, Kevin 1-25; DALE, Alex 1-0.

FUMBLES: Vanderbilt-Caleb Scott 1-1. Middle Tennessee-STOCK-STILL, B. 1-1; TUCKER, Shane 1-1.

	(GAME	#6				
WKU	WKU			£	58		
لي بي بي لم لم	Middle	e Tenn	essee	2	28		
October 10, 2015 Bowling Green, KY Houchens Stadium 16,933 3:28 61 degrees							
Score by Qu		1 2	3	4 Sa	cor		
Middle Tenne		7 7	7	7	2		
WKU	2	28 24	3	3	5		
1st 11:06 W 1st 9:01 W 1st 4:33 M 1st 2:10 W 2nd 11:27 W 2nd 3:36 M 2nd 3:21 W 2nd 1:08 W 2nd 1:08 W 2nd 1:00 W 3rd 11:00 W 3rd 3:03 W 4th 14:51 M	Higbée 43 p Norris 10 pa Bryson 28 pa Taylor 28 pa James 30 p Taylor 69 pa Dangerfield 5 Schwettma James 34 p Schwettma Batties 8 pa	ass from Dou ss from Dou ss from Doug ss from Doug ass from Si ass from Si ass from Si ass from D ass from D ass from Si n 30 FG, 8 ass from St	ockstill (Clark	75, 1:25 tman PAT), 3-5; nan PAT), 4-46, '45 nan PAT), 10-62, (PAT), 10-62, (PAT), 10-75, tman PAT), 1-65 tman PAT), 1-75, (PAT), 10-76,	9, :3 , 1:0 , 2:2 4:0 3:4), :1 , 1:2 4:0 3:1		
	Schwettma		МТ		κL		
FIRST DOWNS Rushing							
Passing			13		. 14		
Penalty NET YARDS R							
Rushing Atten							
Average Per F	Rush		4.1		4.1		
Rushing Touc	hdowns		1		1		
Yards Gained Yards Lost Ru	Rushing		146		173 פ		
NET YARDS P	ASSING				428		
Completions-	Attempts-In	t	28-43-1		37-1		
Average Per A	Attempt		6.9	1	1.6		
Average Per (Passing Touch	Completion			1	4.8		
TOTAL OFFEN	VSE YARDS	S			593		
Total offense p	olays		73		77		
Average Gain	n Per Play		5.7		.7.7		
Fumbles: Numl	ber-Lost				3-1		
Dopoltioo: Num	iber-raius				20		
Penalties: Num PUNTS-YARD	S		5-134		-35 - 5 3		
Penalties: Num PUNTS-YARD Average Yard	s Per Punt.			Ę	53.C		
Average Yards Net Yards Per	s Per Punt . Punt		26.8 24.0		53.0 53.0		
Average Yards Net Yards Per Inside 20	s Per Punt . Punt		26.8 24.0 0		53.0 53.0 1		
Average Yards Net Yards Per Inside 20 50+ Yards	s Per Punt . Punt		26.8 24.0 0		53.0 53.0 1 1		
Average Yards Net Yards Per Inside 20 50+ Yards Touchbacks Fair catch	s Per Punt . Punt				53.0 53.0 1 0		
Average Yard: Net Yards Per Inside 20 50+ Yards Touchbacks Fair catch <i>KICKOFFS-YA</i>	s Per Punt . Punt				53.0 53.0 1 1 0 536		
Average Yard: Net Yards Per Inside 20 50+ Yards Touchbacks Fair catch <i>KICKOFFS-YA</i> Average Yard:	s Per Punt . Punt ARDS s Per Kicko			·	53.0 53.0 1 0 0 536 53.6		
Average Yard Net Yards Per Inside 20 50+ Yards Touchbacks Fair catch KICKOFFS-YA Average Yard Net Yards Per	s Per Punt . Punt ARDS s Per Kicko Kickoff				53.0 53.0 1 0 536 53.6 53.6		
Average Yard Net Yards Per Inside 20 50+ Yards Touchbacks Fair catch <i>KICKOFFS-YA</i> Average Yard Net Yards Per Touchbacks Punt returns: N	s Per Punt . Punt ARDS s Per Kicko Kickoff lumber-Yarc	ff			53.0 53.0 1 0 536 53.6 53.6 53.6 53.6 53.6 53.6 53.6		
Average Yard Net Yards Per Inside 20 50+ Yards Touchbacks Fair catch <i>KICKOFFS-YA</i> Average Yard Net Yards Per Touchbacks Punt returns: N	s Per Punt . Punt ARDS s Per Kicko Kickoff lumber-Yarc	ff			53.0 53.0 1 0 536 53.6 53.6 53.6 53.6 53.6 53.6 53.6		
Average Yardd Net Yards Per Inside 20 50+ Yards Touchbacks Fair catch KICKOFFS-YA Average Yard Net Yards Per Touchbacks Punt returns: N Average Per F Kickoff returns:	s Per Punt . Punt S Per Kicko Kickoff lumber-Yarc Return Number-Yarc	ff ls-TD	26.8 24.0 0 20 5-307 61.4 35.8 2 0-0-0 0.0 0.0 0.0		53.0 53.0 53.0 1 1 536 53.6 53.6 53.6 53.6 53.6 53.6 53.6		
Average Yard Net Yards Per Inside 20 50+ Yards Fair catch KICKOFFS-YA Average Yard Net Yards Per Touchbacks Punt returns: N Average Per F Kickoff returns:	s Per Punt. Punt ARDS S Per Kicko Kickoff lumber-Yarc Return Number-Yarc Return	ff is-TD ds-TD	26.8 24.0 0 0 0 0 0 0 0 0 0 0 0 0 0 0 0 0 0 0		53.0 53.0 53.0 1 1 53.6 53.6 53.6 53.6 53.6 53.6 53.6 53.6		
Average Yardd Net Yards Per Inside 20 50+ Yards Touchbacks Fair catch KICKOFFS-YA Average Yard Net Yards Per Touchbacks Punt returns: N Average Per F Kickoff returns:	s Per Punt . Punt s Per Kicko Kickoff lumber-Yarc Return Number-Yarc	ff is-TD ds-TD	268 24.0 0 2 2 5-307 61.4 358 307 61.4 358 2 0-0-0 0.0 0.0 9-146-0 16.2 1-0-0	2	53.0 53.0 1 1 0 536 53.6 53.6 53.6 53.6 53.6 53.6 53.6		
Average Yard Net Yards. 50+ Yards. Touchbacks Fair catch <i>KICKOFFS-V</i> Average Yard Net Yards Per Touchbacks Punt returns: N Average Per F Kickoff returns: Average Per F Interceptions: N Fumble Return Miscellaneous	s Per Punt . Punt s Per Kickoff umber-Yarc Return Number-Yd s: Number-Yd s: Number-Yd yards	ff ds-TD ds-TD s-TD Yds-TD	268 24.0 0 0 2 2 		53.0 53.0 53.0 53.0 53.6 53.6 53.6 53.6 53.6 53.6 53.6 53.6		
Average Yard Net Yards Per Inside 20 Jouchbacks Fair catch KICKOFFS-YA Average Yard Net Yards Per Touchbacks Punt returns: N Average Per F Kickoff returns: Average Per F Interceptions: 1 Furmble Return Miscellaneous Possession Tin	s Per Punt . Punt Punt S Per Kicko Kickoff lumber-Yarc Return Number-Yarc Return Number-Yards s: Number-Yards ne.	ff ds-TD s-TD Yds-TD	268 24.0 0 0 2 5-307 61.4 35.8 2 0-0-0 0.0 9-146-0 16.2 1-0-0 0-0-0 0 0.24:53	10- 10- 10- 10- 1-1 1- 1- 1- 1- 1- 1- 1- 1-	53.0 53.0 53.0 53.0 53.0 53.0 53.0 53.0		
Average Yard Net Yards Per Inside 20 50+ Yards Fair catch KICKOFFS-VA Average Yard Net Yards Per Touchbacks Punt returns: N Average Per F Interceptions: N Kickoff returns: Average Per F Interceptions: N Emble Return Miscellaneous Possession Tim 1st Quarter	s Per Punt. Punt S Per Kicko Kickoff. Jumber-Yarc Return Number-Yd Return S: Number-Yd Yards ne.	ff is-TD ds-TD s-TD Yds-TD	268 24.0 0 0 0 2 5-307 61.4 358 2 2 0-0 0 0.0 0 0 0 0 0 0 0 0 0 0 0 0 0 0 0		53.0 53.0 53.0 53.0 53.0 53.0 53.0 53.0		
Average Yard Net Yards. 50+ Yards. Touchbacks Fair catch KICKOFFS-V& Average Yard Net Yards Per Touchbacks Punt returns: N Average Per F Kickoff returns: Average Per F Interceptions: N Fumble Return Miscellaneous Possession Tim 1st Quarter 2nd Quarter	s Per Punt. Punt S Per Kicko Kickoff. lumber-Yarc Return Number-Y Return. Number-Yd s: Number-Y Yards ne	iff is-TD ds-TD s-TD Yds-TD	268 240 00 00 2 2 330 614 4 358 2 000 00 00 00 9-1460 1622 1000 00 00 00 00 00 9-1460 535	2	53.0 53.0 53.0 53.0 53.0 53.0 53.0 53.0		
Average Yard Net Yards. 50+ Yards. Touchbacks Fair catch KICKOFFS-VA Average Yard Net Yards Per Jouchbacks Punt returns: N Average Per F Interceptions: I: Average Per F Interceptions: I: Subscellaneous Possession Tim Sta Quarter 2nd Quarter 3rd Quarter 3rd Quarter 3rd Quarter 3rd Quarter	s Per Punt. Punt S Per Kicko Kickoff. Iumber-Yarc Return Number-Yard Return S . Number-Yd Yards ne	ff is-TD ds-TD s-TD Yds-TD 	268 240 00 00 22 5307 614 358 358 358 358 358 00 00 00 00 00 00 00 00 00 00 00 00 00	2	53.0 53.0 53.0 1 1 1 53.6 53.7 53.		
Average Yard Net Yards. 50+ Yards. Touchbacks Fair catch KICKOFFS-V& Average Yard Net Yards Per Touchbacks Punt returns: N Average Per F Interceptions: N Average Per F Interceptions: N Humble Return Sta Quarter 3rd Quarter 4th Quarter Third-Down Co	s Per Punt. Punt S Per Kicko Kickoff. lumber-Yarc Return. Number-Yd s: Number-Yd s: Number-Yd s: Number-Yd yards ne.	ff is-TD ds-TD s-TD Yds-TD	268 240 00 00 2 2 330 614 4 358 2 0 000 00 00 0 0 0 0 00 0 0 0 0 0 0 0	2	53.0 53.0 53.0 1 1 1 5 5 5 5 5 5 5 5 5 5 5 6 5 7 6 7 6 7 6 7 6 7 6 7 6 7 6 7 6 7 6 7 6 7 6 7 7 7 6 7 6 7 6 7 6 7 7 7 7 7 7 7 7 7 7 7 7 7		
Average Yard Net Yards Per Inside 20 50+ Yards Fair catch KICKOFFS-YA Average Yard Net Yards Per Touchbacks Punt returns: N Average Per Kickoff returns: Average Per Interceptions: I Euroble Return Miscellaneous Possession Tim 1st Quarter 2nd Quarter 4th Quarter Third-Down Co	s Per Punt. Punt	ff is-TD ds-TD s-TD yds-TD	268 240 240 0 0 2 307 614 358 2 2 307 614 358 2 2 307 0 0 0 0 0 0 0 0 0 0 0 0 0 0 0 0 0 0	10	53.0 53.0 53.0 1 1 1 5 5 5 5 5 5 5 5 5 5 5 5 5		
Average Yard Net Yards. 50+ Yards. Touchbacks Fair catch KICKOFFS-VA Average Yard Net Yards Per Touchbacks Punt returns: N Average Per F Interceptions: I: Average Per F Interceptions: I: Subscellaneous Possession Tin Sta Quarter 2nd Quarter 2nd Quarter 2nd Quarter 2nd Quarter Third-Down Co Fourth-Down Co Fourth-Down Co	s Per Punt. Punt	ff is-TD ds-TD s-TD Yds-TD Yds-TD	268 240 00 00 22 5307 614 358 358 358 358 358 00 00 00 00 00 00 00 00 00 00 00 00 00	2	53.0 53.0		
Average Yard Net Yards Per Inside 20 50+ Yards Fair catch KICKOFFS-YA Average Yard Net Yards Per Touchbacks Punt returns: N Average Perf Kickoff returns: Average Perf Nitoceptions: N Fumble Return Miscellaneous Possession Tin 1st Quarter 2nd Quarter 4th Quarter 1ndr Quarter 1ndr Quarter 4th Quarter 1ndr Down Co Fourth-Down Co Fourth-Down Co Fourth-Down Co	s Per Punt. Punt s Per Kicko Kickoff. Jumber-Yarc Return Number-Ya Yards ne. Diversions Conversions res-Chance	ff is-TD is-TD s-TD Yds-TD Yds-TD	268 240 240 0 0 2 3 3 3 3 5 3 0 0 0 0 0 0 0 0 0 0 0 0 0 0	10 10 10 1 1 1 1 1 1 1 1	53.0 53.0		
Average Yard Net Yards. 50+ Yards. Touchbacks Fair catch KICKOFFS-VA Average Yard Net Yards Per Touchbacks Punt returns: N Average Per F Kickoff returns: Punt returns: N Average Per F Interceptions: 1 Home Return Miscellaneous Possession Tim 1st Quarter 2nd Quarter 2nd Quarter Third-Down Co Fourth-Down Co Sacks By: Nurr	s Per Punt. Punt	ff is-TD s-TD Yds-TD Yds-TD	268 240 00 00 22 5307 614 358 20 000 00 00 00 00 00 00 00 00 00 00 00	2	53.0 53.0 53.0 53.0 53.6 53.7 53.6 53.6 53.6 53.6 53.6 53.6 53.6 53.6 53.6 53.6 53.7 53.7 53.6 53.6 53.7		
Average Yard Net Yards Per Inside 20 50+ Yards Fair catch KICKOFFS-YA Average Yard Net Yards Per Touchbacks Punt returns: N Average Perf Kickoff returns: Average Perf Nitoceptions: N Fumble Return Miscellaneous Possession Tin 1st Quarter 2nd Quarter 4th Quarter 1ndr Quarter 1ndr Quarter 4th Quarter 1ndr Down Co Fourth-Down Co Fourth-Down Co Fourth-Down Co	s Per Punt. Punt	ff fs-TD ds-TD s-TD Yds-TD Yds-TD	268 240 240 0 0 0 2 3 3 0 0 0 0 0 0 0 0 0 0 0 0 0	10 10 1 1 1 1 1 1 1 1	53.0 53.0		

RUSHING: Middle Tennessee-BRYSON, J. 14-76; PARKER, Jordan 5-26; ANDERSON, D. 5-22; JAMES, Richie 1-0; STOCKSTILL, B. 5-minus 1. WKU-WALES, Anthony 19-111; FERBY, D'Andre 8-33; DAVIS, Anthony 7-18; WARR, Darmontre 4-10; GRANT, Antwane 1-0; DOUGHTY, B. 1-minus 7.

PASSING: Middle Tennessee-STOCKSTILL, B. 28-43-1-296. WKU-DOUGHTY, B. 28-36-1-359; FANT, Nacarius 1-1-0-69.

RECEIVING: Middle Tennessee-BATTIES, Ed 9-44; JAMES, Richie 7-141; PETTIS, Terry 5-62; DUCKSWORTH, R. 2-24; GRAMMER, Austin 2-15; PARKER, Jordan 1-4; FRAZIER, D. 1-3; BRYSON, J. 1-3; WKU-DANGERFIELD, J. 7-41; NORRIS, N. 6-148; TAYLOR, Taywan 6-120; GRANT, Antwane 5-49; HIGBEE, Tyler 2-51; SCOTT, Devin 1-11; WALES, Anthony 1-6; GORSKI, Tim 1-2.

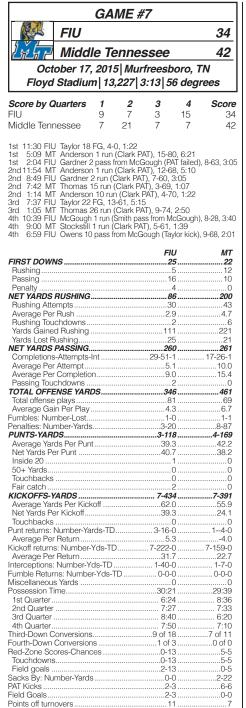
INTERCEPTIONS: Middle Tennessee-HOWARD, J. 1-0. WKU-IWORAH, Prince 1-0.

FUMBLES: Middle Tennessee-BARNES, Derek 1-1. WKU-GRANT, Antwane 1-1; DAVIS, Anthony 1-0; DANGERFIELD, J. 1-0.

CONFERENCE CHAMPIONS: 1935, 1936, 1956, 1957, 1958, 1959, 1964, 1965, 1985, 1989, 1990, 1992, 2001, 2006

I

ŀ



RUSHING: FIU-GARDNER, Alex 16-93; JONES, Anthony 3-7; SAMUEL, Anthon 4-2; McGOUGH, Alex 7-minus 16. Middle Tennessee-ANDERSON, D. 29-144; THOMAS, Kamani 5-51; BRYSON, J. 2-12; STOCKSTILL, B. 3-8; GRAMMER, Austin 1-1; TEAM 3-minus 16.

PASSING: FIU-McGOUGH, Alex 29-51-1-260. Middle Tennessee-STOCKSTILL, B. 17-26-1-261.

RECEIVING: FIU-OWENS, Thomas 10-118; DAN-FODIO, Akil 6-48; GARDNER, Alex 6-20; SMITH, Jonnu 5-62; TAYLOR, Clinton 1-8; GRINER, Ya'Keem 1-4. Middle Tennessee-JAMES, Richie 6-104; DUCKSWORTH, R. 3-76; PETTIS, Terry 2-34; BATTIES, Ed 2-7; GRAMMER, Austin 1-20; FRAZIER, D. 1-9; BARNES, Derek 1-7; SMITH, Sean 1-4.

INTERCEPTIONS: FIU-LEONARD, R. 1-40. Middle Tennessee-MINTER, Michael 1-7.

FUMBLES: FIU-LEONARD, R. 1-0. Middle Tennessee-THOMAS, Kamani 1-1.

				GA	ME #	'8		
LA	∏ ₽	н	LA T	ech				45
۶ ۲		لم	Midd	lle To	enne	ssee		16
		0	Octobe	r 24, 2	2015	Rusto	n, LA	
Jo	e A		tt Stad					egrees
			uarters		2	3	4	Score
		enne	essee	7	3	0	6	16
_A Te	ecn			14	21	0	10	45
2nd 1 2nd	1:12 0:12 8:45	LT LT	Clark 23 Dixon 15 Abraham	FG, 9-3 5 run (B n 34 IN	26, 3:38 arnes PA T (Barne	.T), 3-65, s PAT)	:57	1-35. :07
2nd 1 2nd 2nd 4th 1 4th	1:12 0:12 8:45 7:25 0:24 9:13	MT LT LT LT MT	Clark 23 Dixon 15 Abraham Dixon 35 Dixon 1	FG, 9-3 5 run (B 1 34 IN 5 pass f run (Ba 7 pass f	26, 3:38 arnes PA T (Barne rom Dris rnes PAT from Stoc	(T), 3-65, s PAT) kel (Barr), 8-56, 3 kstill (Pa	:57 nes PAT), 3:33	1-35, :07 ,8-83, 1:11
2nd 1 2nd 2nd 4th 1 4th 4th	1:12 0:12 8:45 7:25 0:24 9:13 1:49	LT LT LT LT LT LT	Clark 23 Dixon 15 Abraham Dixon 35 Dixon 1 1 Batties 2 Barnes 2	FG, 9-3 o run (B o 34 IN o pass f run (Ba 7 pass f 24 FG,	26, 3:38 arnes PA T (Barne: rom Dris rnes PAT from Stoc 14-48, 7:	T), 3-65, s PAT) kel (Barr), 8-56, 3 kstill (Pas 24	:57 nes PAT), 3:33 ss failed), 7	1-35, :07 ,8-83, 1:11 <i>LT</i>
2nd 1 2nd 2nd 4th 1 4th 4th FIRS Rust	1:12 0:12 8:45 7:25 0:24 9:13 1:49 T DO ning.		Clark 23 Dixon 15 Abraham Dixon 35 Dixon 1 Batties 2 Barnes 2 S	FG, 9-3 5 run (B n 34 IN 5 pass f run (Ba 7 pass f 24 FG,	26, 3:38 arnes PA T (Barne: rom Dris rnes PAT from Stoc 14-48, 7:	T), 3-65, s PAT) kel (Barr), 8-56, 3 kstill (Pas 24	:57 nes PAT), 3:33 ss failed), 7 11	1-35, :07 .8-83, 1:11 <i>LT</i> 22
2nd 1 2nd 2nd 4th 1 4th FIRS Rust Pass	1:12 0:12 8:45 7:25 0:24 9:13 1:49 T DO ning sing		Clark 23 Dixon 15 Abraham Dixon 35 Dixon 1 Batties 2 Barnes 2 S	FG, 9- 5 run (B n 34 IN 5 pass f run (Ba 7 pass f 24 FG,	26, 3:38 arnes PA T (Barne: rom Dris rnes PAT from Stoc 14-48, 7:	T), 3-65, s PAT) kel (Barr), 8-56, 3 kstill (Pas 24 M	:57 nes PAT), 3:33 ss failed), 7 11 55	1-35, :07 .8-83, 1:11 LT
2nd 1 2nd 2nd 4th 1 4th FIRS Pass Pena	1:12 0:12 8:45 7:25 0:24 9:13 1:49 T DO ning sing alty YARI		Clark 23 Dixon 15 Abraham Dixon 35 Dixon 1 Batties 2 Barnes 2 S	FG, 9- 5 run (B n 34 IN 5 pass f run (Ba 7 pass 1 24 FG,	26, 3:38 arnes PA T (Barne rom Dris rnes PAT from Stoc 14-48, 7:	T), 3-65, s PAT) kel (Barr), 8-56, 5 kstill (Par 24 M	:57 nes PAT), 3:33 ss failed), T 5 5 1	1-35, :07 .8-83, 1:11 LT 10 10
2nd 1 2nd 2nd 4th 1 4th FIRS Pass Pena VET Rust	1:12 0:12 8:45 7:25 0:24 9:13 1:49 T DO ning sing alty YARL	MT LT LT LT MT LT MT LT	Clark 23 Dixon 15 Abrahan Dixon 15 Dixon 10 Batties 2 Barnes 2 S	FG, 9- 5 run (B 5 a 34 IN 5 pass f run (Ba 7 pass f 24 FG,	26, 3:38 arnes PA T (Barne rom Dris rrom SPAT from Stoc 14-48, 7:	T), 3-65, s PAT) kel (Barr), 8-56, 3 kstill (Pa: 24 M 24 24 24 24 24 24 24 22 24 22 24 22 24 22 22	:57 nes PAT), 3:33 ss failed), 7 7 5 	1-35, :07 .8-83, 1:11 LT
2nd 1 2nd 2nd 4th 1 4th FIRS Pass Pena NET Rush Aver	1:12 0:12 8:45 7:25 0:24 9:13 1:49 T DO ning sing sing yARI ning / rage	MT LT LT LT MT LT MT LT DWN	Clark 23 Dixon 15 Abrahan Dixon 35 Dixon 11 Batties 2 Barnes 2 S RUSHING mpts	FG, 9- 5 run (B 5 ass f run (Ba 7 pass f 24 FG,	26, 3:38 arnes PA T (Barne: rom Dris rnes PAT from Stoc 14-48, 7:	T), 3-65, s PAT) kel (Barr), 8-56, 3 kstill (Par 24 M 24 24 24 24 24 24 24 24 24 24 24 24 24	:57 ies PAT), 3:33 ss failed), 7 5 5 1 3 4	1-35, :07 8-83, 1:11 LT 10 22 10
2nd 1 2nd 2nd 4th 1 4th FIRS Pena Pena VET Rush Aver Rush Yard	1:12 0:12 8:45 7:25 0:24 9:13 1:49 T DO T DO T DO T DO T DO T DO T DO T DO T DO T DO T DO T DO T DO T DO T DO	MT LT LT LT LT LT MT LT MT TOUC	Clark 23 Dixon 15 Abrahan Dixon 15 Dixon 11 Batties 2 Barnes 2 S	FG, 9- 5 run (B 5 pass f 7 pass f 24 FG,	26, 3:38 arnes PA T (Barne: rom Dris rnes PAT from Stoc 14-48, 7:	T), 3-65, s PAT) kel (Barr), 8-56, 5 kstill (Par 24 M 24 1 	:57 nes PAT), 3:33 ss failed), 7 7 7 7 7 7 7 7 7 7	1-35, :07 8-83, 1:11 LT 22 10 10 10 10 10 10 10 10 10 10 10 10 10
2nd 1 2nd 2 2nd 4 2nd 4 4 4 4 4 4 4 4 4 4 4 4 8 8 8 8 8 8 8 8	1:12 0:12 8:45 7:25 0:24 9:13 1:49 T DO T DO T DO T DO sing	MT LT LT LT LT LT MT LT MT LT DWN	Clark 23 Dixon 15 Abraham Dixon 35 Dixon 1 Batties 2 Barnes 2 S	FG, 9- 5 run (B n 34 IN 5 pass f run (Ba 7 pass f 24 FG,	26, 3:38 arnes PA T (Barne rom Dris rnes PAT from Stoc 14-48, 7:	T), 3-65, s PAT) kel (Barr), 8-56, 3 kstill (Par 24 M 24 24 1 	:57 nes PAT), 3:33 ss failed), 7 7 7 7 1 1 1 1 3 3 4 4 4 4 4 1 3 3 3 5 5 5 5 5 1 1 3 3 3 4 1 1 1 1 1 1 1 1 1 1	1-35, :07 8-83, 1:11 LT 22 169
2nd 1 2nd 2nd 4th 1 4th FIRS Rush Pase Pena NET Rush Aver Rush Yard Yard	1:12 0:12 8:45 7:25 0:24 9:13 1:49 T DO T DO ning . sing . alty YARL s Ga s Los YARL	MT LT LT LT MT LT MT LT MT LT DWN	Clark 23 Dixon 15 Abraham Dixon 35 Dixon 1 Batties 2 Barnes 2 S RUSHING Rush Rush Rushing Jahing	FG, 9- 5 run (B n 34 IN 5 pass f run (Ba 7 pass f 24 FG,	26, 3:38 arnes PA T (Barne rom Dris rrnes PAT from Stoc 14-48, 7:	T), 3-65, s PAT) kel (Barr), 8-56, 5 kstill (Pa: 24 M 24 1 	:57 ines PAT), 3:33 ss failed), 7 7 7 7 7 7 7 7 7 7	1-35, :07 8-83, 1:11 LT 10 10 10 35 35 35 4.8 3 3 88 88 3 188 3 0
2nd 1 2nd 1 2nd 1 4th 1 4th 1 4th 1 Pass Pena Net Rusł Aver Rusł Yard Yard Vard Corr Aver	1:12 0:12 8:45 7:25 0:24 9:13 1:49 T DO T DO T DO T DO T DO T DO T DO T DO T DO T DO T DO T DO T DO T DO T DO	MT LT LT LT LT LT LT LT MT LT OWN Atter Per I Touc ined st Ru DS F Ons- Per J	Clark 23 Dixon 15 Abraham Dixon 15 Dixon 11 Batties 2 Barnes 2 S Rush Mowns. Rush Mowns. Rush Mowns. Autempts Attempts	FG, 9-3 5 run (B n 34 IN 5 pass f 7 pass f 24 FG,	26, 3:38 arnes PA T (Barne rom Dris rnes PAT from Stoc 14-48, 7:	T), 3-65, s PAT) kel (Barr,), 8-56, 5 kkstill (Par 24 M 24 1 	:57 ies PAT), 3:33 ss failed), T 1 5 5 4 4 4 8 5 4 2 8	1-35, :07 8-83, 1:11 LT 22 10 10 2 169 35 4.8 301 .19-33-0

rards Gamed Rushing		
Yards Lost Rushing		
NET YARDS PASSING		
Completions-Attempts-Int		
Average Per Attempt	6.8	9.1
Average Per Completion		
Passing Touchdowns	2	2
TOTAL OFFENSE YARDS		
Total offense plays		68
Average Gain Per Play	5.2	6.9
Fumbles: Number-Lost	2-1	0-0
Penalties: Number-Yards	7-59	
PUNTS-YARDS	6-268	5-168
Average Yards Per Punt		
Net Yards Per Punt		
Inside 20		
50+ Yards	2	0
Touchbacks		
Fair catch		
KICKOFFS-YARDS		
Average Yards Per Kickoff	45.8	
Net Yards Per Kickoff	37.2	40.9
Touchbacks Punt returns: Number-Yards-TD		2
Punt returns: Number-Yards-TD	1-14-0	2-16-0
Average Per Return	14.0	
Average Per Return Kickoff returns: Number-Yds-TD	5-85-0	2-34-0
Average Per Return	17.0	
Average Per Return nterceptions: Number-Yds-TD	0-0-0	2-59-1
Fumble Returns: Number-Yds-TD	0-0-0	0-0-0
Viscellaneous Yards		
Possession Time		
1st Quarter		
2nd Quarter		
3rd Quarter		
4th Quarter		
Third-Down Conversions		
Fourth-Down Conversions		
Red-Zone Scores-Chances		
Touchdowns		
Field goals	1-2	1-5
Sacks By: Number-Yards		
PAT Kicks		
Field Goals		

RUSHING: Middle Tennessee-ANDERSON, D. 8-30; THOMAS, Kamani 4-19; TUCKER, Shane 5-3; STOCKSTILL, B. 7-minus 19. Louisiana Tech-DIXON, Kenneth 14-66; DRISKEL, Jeff 5-29; SCOTT, Boston 5-28; CRAFT, Jarred 4-22; HIGGINS, Ryan 2-15; MARTIN, Blake 4-11; TEAM 1-minus 2.

.....14

Points off turnovers

PASSING: Middle Tennessee-STOCKSTILL, B. 36-56-2-381. Louisiana Tech-DRISKEL, Jeff 18-28-0-294; HIGGINS, Ryan 1-5-0-7.

RECEIVING: Middle Tennessee-JAMES, Richie 10-73; BATTIES, Ed 9-111; FRAZIER, D. 6-51; GRAMMER, Austin 4-59; COLLIS, C. 4-55; PETTIS, Terry 2-26; BARNES, Derek 1-6. Louisiana Tech-TAYLOR, Trent 8-97; TURNER, Paul 3-37; DIXON, Kenneth 2-52; WATTS, Marton 2-15; HENDERSON, C. 1-55; GAINES, Marcus 1-37; MCKNIGHT, K. 1-6; CRAFT, Jarred 1-2.

INTERCEPTIONS: Middle Tennessee-None. Louisiana Tech-ABRAHAM, Bryson 1-34; FITTE, Beau 1-25.

FUMBLES: Middle Tennessee-BARNES, Derek 1-1; STOCKSTILL, B. 1-0. Louisiana Tech-None.

GAME #9							
THE HERD Marsha			~				24
Middle		nne	esse	e			27
November 7, 2					ord	, TI	N
Floyd Stadium							
Score by Quarters	1 2	3	4	от	от	от	Scor
Marshall 7 Middle Tennessee	7 0	0 10	10 0	7 7	0 0	0 3	2
1st 4:23 MU Byrd 1 pass 2nd 7:15 MT Pettis 13 pass 3rd 4:45 MT James 12 pa 3rd :55 MT Clark 19 FG, 4th 106 MU Yurachek pa OT MT Batties 27 pa OT MT Batties 27 pa OT MU Allen 19 pas OT MT Clark 46 FG,	ss fror ass fro , 6-57, 6-19	n Sto m Sto 2:11	ckstill ockstill	(Clai (Cla	rk PA .rk PA	AT), 6- AT), 5	-67, 1:5 -64, 1:4
				м	,		мт
FIRST DOWNS							
Rushing Passing) }		
Penalty				3	3		2
NET YARDS RUSHING				142	?		201
Rushing Attempts				46			51
Average Per Rush				3.1			3.9
Rushing Touchdowns Yards Gained Rushing				197	,		U
Varde Loet Puebing				107 ЛЕ			23U
Yards Lost Rushing NET YARDS PASSING Completions-Attempts-Int.				37	, 2		
Completions-Attempts-Int			.34	-58-1			21-35-1
Average Per Attempt				64	1		10 1
Average Per Attempt Average Per Completion				11 ()		16.8
Passing louchdowns					\$		
TOTAL OFFENSE YARDS.					5		
lotal offense plays				104			86
Average Gain Per Play				5.0)		67
Fumbles: Number-Lost				1-0)		2-2
Fumbles: Number-Lost Penalties: Number-Yards			1	1-86	S		7-66
PUNTS-YARDS			e	5-243	3		7-260
Average Yards Per Punt				.40.5			37.1
Net Yards Per Punt							
Inside 20							
50+ Yards							
Touchbacks				1			2
Fair catch					2		1
KICKOFFS-YARDS Average Yards Per Kickoff		•••••	4	1-237	·		4-249
Net Yards Per Kickoff				.59.2	· · · · · · ·		62.2
Touchbooko				.40.2			40.5
Touchbacks Punt returns: Number-Yards			······2	222	· · · · · · · · ·		U
Average Per Return	-10			-22-L 7 ?	,		2-9-0 4 F
Average Per Return Kickoff returns: Number-Yds	s-TD		3	-87-0)		2-26-0
Average Per Return				29.0)		1.3 0
Average Per Return Interceptions: Number-Yds-	TD			-16-0)		1-0-0
Fumble Returns: Number-Ye	ds-TD		(D-0-0)		0-0-0
Miscellaneous Yards				0)		C
Possession Time			3	31:38	3		28:22
1st Quarter				7:31			7:29
2nd Quarter				6:19)		8:41
3rd Quarter							
4th Quarter							
OT Quarter Third-Down Conversions				0:00)		0:00
Third-Down Conversions			9	of 21			.2 of 14
Fourth-Down Conversions			0) of 1			1 of 2
Red-Zone Scores-Chances				4-6	j		3-6
Touchdowns				3-6	i		2-6

RUSHING: Marshall-FOSTER, Hyleck 18-64; DAVIS, Keion 14-58; WATSON, Remi 5-25; LITTON, Chase 7-14; TEAM 2-minus 19. Middle Tennessee-ANDERSON, D. 25-101; TUCKER, Shane 13-53; JAMES, Richie 3-43; STOCKSTILL, B. 7-6; PARKER, Jordan 2-3; TEAM 1-minus 5.

.1-6

2-19

.3-3

.1-6

.1-6

1-7

.3-3

.2-3

Field goals

PAT Kicks.

Field Goals

Sacks By: Number-Yards

Points off turnovers

PASSING: Marshall-LITTON, Chase 33-55-1-343; BYRD, Emanuel 0-1-0-0; FOSTER, Hyleck 1-1-0-30; TEAM 0-1-0-0. Middle Tennessee-STOCKSTILL, B. 21-34-0-353; GRAMMER, Austin 0-1-1-0.

RECEIVING: Marshall-ALLEN, Davonte 8-112; REAVES, Deandre 7-91; MCMANUS, D. 6-65; YURACHEK, Ryan 6-40; BYRD, Emanuel 3-7; HUNT, Justin 2-42; FOSTER, Hyleck 2-14; DAVIS, Keion 1-5. Middle Tennessee-JAMES, Richie 8-74; PETTIS, Terry 5-126; BATTIES, Ed 4-88; TUCKER, Shane 2-16; ANDERSON, D. 1-42; DUCKSWORTH, R. 1-7.

INTERCEPTIONS: Marshall-ROWE, Antavis 1-16. Middle Tennessee-BARBER, T.T. 1-0.

FUMBLES: Marshall-TEAM 1-0. Middle Tennessee-ANDERSON, D. 1-1; PARKER, Jordan 1-1.

CONFERENCE CHAMPIONS: 1956, 1957, 1958, 1959, 1964, 1965, 1985, 1989, 1990, 1992, 2001, 2006

	GAI	NE #	10		
Flori	ida A	tlant	ic		17
Midd	lle Te	enne	ssee		24
November	14, 20	015 B	oca Ra	ton, F	Ľ
FAU Stadiur	n 13,	233 2	:59 79	degre	es
Score by Quarters Middle Tennessee	1 10	2 7	3 7	4 0	Score 24
FAU	7	7	3	0	17
1st 9:59 FU Terry 20 1st 7:43 MT James 6	pass fro 9 pass f	m Johns rom Stoc	on (Josep ckstill (Clar	h PAT), k PAT),	3-36, 1:07 7-90, 2:16
2nd 1:54 MI Stocksti	ll 13 run	(Clark P.	AL), 8-45.	3:48	7-90, 2:16 2-40, 1:15
3rd 5:59 MT James 6	62 pass f	rom Stoo		'k PAT),	4-75, 2:03
FIRST DOWNS			MT 22		FAU 14
Rushing Passing			8 12		5
Penalty			2		1
NET YÁRDS RUSHING Rushing Attempts	3		178 45		75
Average Per Rush			4.0		2.2
Rushing Touchdowns			1		0
Yards Gained Rushing Yards Lost Rushing]		187 Q		104
NET YARDS PASSING				·····	
NET YARDS PASSING Completions-Attempts	s-Int		18-32-1		13-27-1
Average Per Attempt. Average Per Completi					
Passing Touchdowns	Or1				
TOTAL OFFENSE YAR	RDS		479		297
Total offense plays Average Gain Per Play			77		61
Average Gain Per Play	/		6.2 2 1		
Fumbles: Number-Lost Penalties: Number-Yard	ls				6-63
PUNIS-YARDS			6-240		7=290
Average Yards Per Pu	nt		40.0		41.4
Net Yards Per Punt Inside 20			33.0		40.3
50+ Yards					
Touchbacks			0		0
Fair catch			1		4
KICKOFFS-YARDS Average Yards Per Kic	koff		5-306 61.2		4-260
Net Yards Per Kickoff.					
Touchbacks			1		2
Punt returns: Number-Y	ards-ID		1-8-0		2-42-0
Average Per Return Kickoff returns: Numbe	r-Yds-TF)			4-87-0
Average Per Return Interceptions: Number-					21.8
Interceptions: Number-	Yds-TD.		1-17-0		1-45-0
Fumble Returns: Numb Miscellaneous Yards					
Possession Time					
1st Quarter			6:59		8:01
2nd Quarter					
3rd Quarter 4th Quarter					
Third-Down Conversion	۱S		5 of 15		2 of 13
Fourth-Down Conversion	ons		2 of 2		1 of 3
Red-Zone Scores-Char	nces		2-2		1-3
Touchdowns Field goals			1-2 1.0		1-3
Sacks By: Number-Yard					
PAT Kicks			3-3		2-2
Field Goals					
Points off turnovers			0		10

RUSHING: Middle Tennessee-TUCKER, Shane 25-103; PARKER, Jordan 11-25; STOCKSTILL, B. 5-21; JAMES, Richie 3-20; ANDER-SON, D. 1-9; FAU-RODRIGUEZ, Trey 7-32; JOHNSON, Jaquez 10-20; HOWELL, Greg 8-18; CLARK, Marcus 2-5; Gaskins, Jeremy 1-3; BUSSEY, Henry 2-1; DRISKEL, Jason 1-minus 1; WARREN, Jay 3-minus 3.

PASSING: Middle Tennessee-STOCKSTILL, B. 18-32-1-301. FAU-JOHNSON, Jaquez 12-25-1-214; DRISKEL, Jason 1-2-0-8.

RECEIVING: Middle Tennessee-JAMES, Richie 9-198; BATTIES, Ed 3-36; FRAZIER, D. 3-20; TUCKER, Shane 1-20; SMITH, Sean 1-19; BARNES, Derek 1-8; FAU-STOSHAK, Jenson 3-94; CLARK, Marcus 2-49; TERRY, Nate 2-35; SOLOMON, Karrnin 2-27; CAMERON, Tyler 2-6; LEONARD, Ralph 1-8; RODRIGUEZ, Trey 1-3.

INTERCEPTIONS: Middle Tennessee-HOWARD, J. 1-17. FAU-NEASMAN, Sharro 1-45.

FUMBLES: Middle Tennessee-ANDERSON, D. 1-1; STOCKSTILL, B. 1-0. FAU-DRISKEL, Jason 1-0; JOHNSON, Jaquez 1-0.

0, 1002, 2001, 2000		
G	AME #11	
North		7
I V J		
	Tennessee	
November 21,		
Floyd Stadium	13,922 2:56 6	64 degrees
Score by Quarters	1 2 3	4 Score
	7 2 3	0 7
Middle Tennessee 14		0 41
		0 11
1st 10:59 MT Grammer 19 1st 2:57 MT Collis 11 pa 2nd 13:59 MT Frazier 12 pr 2nd 7:27 NT Smith 1 run 2nd 3:32 MT Batties 2 pa 2nd 0:00 MT Clark 35 Fg 3rd 8:09 MT Clark 40 FG 3rd 5:58 MT Parker 3 run	9 run (Clark PAT), 10-	75, 4:01
1st 2:57 MT Collis 11 pa	ss from Stockstill (Cla	ark PAT), 8-75, 3:33
2nd 7:27 NT Smith 1 run	(Moore PAT), 12-75.	6:32
2nd 3:32 MT Batties 2 pa	ss from Stockstill (Cl	ark PAT), 9-64, 3:55
2nd 0:00 MT Clark 35 FG	, 9-45, 1:22	
3rd 558 MT Parker 3 run	, 13-59, 4:02 (Clark PAT) 7-48 2*	:36
	(Oldi K 1 A1), 1-40, 2.	
		IT MT
FIRST DOWNS		
Rushing Passing		
Penalty		
NET YARDS RUSHING		
Rushing Attempts		39
Average Per Rush	4	.94.2
Rushing Touchdowns Yards Gained Rushing		12
Yards Lost Rushing	ا ∠	DA 14
NET YARDS PASSING		33 329
Completions-Attempts-Int		
Average Per Attempt	4	.88.0
Average Per Completion Passing Touchdowns		.o
TOTAL OFFENSE YARDS		24
Total offense plays	ε	57 80
Average Gain Per Play	4	.86.2
Fumbles: Number-Lost Penalties: Number-Yards		-21-1
PUNTS-YARDS		131-42
Average Yards Per Punt	47	.742.0
Net Yards Per Punt	40	.741.0
Inside 20		
50+ Yards Touchbacks		
Fair catch		00
KICKOFES-YARDS	2-10	7-442
Average Yards Per Kickoff Net Yards Per Kickoff		.563.1
Net Yards Per Kickoff Touchbacks		
Punt returns: Number-Yards		
Average Per Return	1	0 10
Kickoff returns: Number-Yd	s-TD 4-112-	-0 2-40-0
Average Per Return		.0
Interceptions: Number-Yds- Fumble Returns: Number-Y	-101-5- de-TD	·U
Miscellaneous Yards	ua- i D 0-0-	00
Possession Time		831:12
1st Quarter		
2nd Quarter)8 6·52

2nd Quarter 8:08 6:52 3rd Quarter 4th Quarter. 8:30 7:04 6:30 7:56 Third-Down Conversions..... Fourth-Down Conversions 4 of 12 .10 of 151 of 10 of 2 Red-Zone Scores-Chances . Touchdowns.....1-2 ..6-7 ..5-7 Field goals Sacks By: Number-Yards0-2 .1-7 ..2-13 ..0-0 PAT Kicks .1-1 .5-5 Field Goals ...0-12-3

RUSHING: North Texas-IVERY, Willy 7-59; WILSON, Jeffrey 12-39; SMITH, DaMarcus 7-36; JIMMERSON, A. 7-31; EZZARD, A.J. 4-26; GREER, Josh 2-minus 3; HARRIS, Carlos 0-3, Middle Tennessee-PARKER, Jordan 11-55; TUCKER, Shane 14-43; GRAMMER, Austin 4-32; THOMAS, Kamani 6-30; ANDERSON, D. 1-5; STOCK-STILL, B. 3-0.

...0

... 10

Points off turnovers

PASSING: North Texas-SMITH, DaMarcus 10-17-1-80; GREER, Josh 3-7-0-37; MCNULTY, Andrew 4-4-0-16. Middle Tennessee-STOCKSTILL, B. 27-38-1-322; GRAMMER, Austin 2-2-0-5; GENOVESE, Nolan 1-1-0-2.

RECEIVING: North Texas-KIDSY, Darvin 4-53; GOREE, Tee 4-28; HARRIS, Carlos 3-20; SMILEY, Turner 2-10; WILSON, Jeffrey 2-9; SMITH, Marcus 1-8; LOVING, Chris 1-5. Middle Tennessee-JAMES, Richie 11-98; BATTIES, Ed 4-64; FRAZIER, D. 3-21; PETTIS, Terry 2-53; TUCKER, Shane 2-24; COLLIS, C. 2-20; PARKER, Jordan 2-18; BARNES, Derek 1-19; GRAMMER, Austin 1-8; WALKER, Tristan 1-2; CLEMONS, Ty 1-2.

INTERCEPTIONS: North Texas-MCCLAIN, K. 1-5. Middle Tennessee-BYARD, Kevin 1-27.

FUMBLES: North Texas-IVERY, Willy 1-1; WILSON, Jeffrey 1-1; GREER, Josh 1-0. Middle Tennessee-ANDERSON, D. 1-1.

	GAME	#12	
UTSA			7
Life Middl	e Ten	nessee	42
November 2 Alamodome			
Score by Quarters Middle Tennessee	1 7 1	2 3 4 14	4 Score 7 42
UTSA		0 C	7 7
1st 4:20 MT Tucker 14 2nd 9:34 MT Parker 7 r 2nd 1:13 MT Pettis 7 p	run (Clark un (Clark I	: PAT), 8-64, 2 PAT), 13-75, 5:	:49 :22 (PAT) 12-78 5:57
1st 4:20 MT Tucker 14 2nd 9:34 MT Parker 7r 2nd 1:13 MT Pettis 7 p 3rd 11:53 MT Tucker 3 r 3rd :09 MT Dale 34 ll 4th 8:48 MT Thomas 5 4th 6:33 UT Taylor 31	run (Clark I NT Return 5 run (Clark	PAT), 5-41, 1:4 (Clark PAT) PAT), 10-79,	4:30 PAT) C CO 0:15
4th 6:33 01 laylor 31	pass nom	Sturm (Portine	
FIRST DOWNS			3
Rushing Passing		18	310
Penalty		2	20
NET YÁRDS RUSHING. Rushing Attempts		19 9	9
Average Per Rush		4.6	33.5
Rushing Touchdowns		4	10
Yards Gained Rushing . Yards Lost Rushing		ا 20 2	2 188 2
NET YARDS PASSING Completions-Attempts-I		257	7140
Completions-Attempts-I	nt)
Average Per Attempt Average Per Completion Passing Touchdowns	n		7
Passing Touchdowns		1	11
TOTAL OFFENSE YARL Total offense plays	7S		5
Average Gain Per Play.			24.4
Fumbles: Number-Lost		2-2	2
Penalties: Number-Yards PUNTS-YARDS		1-5	55-59
Average Yards Per Punt	·····	2-0)
Net Yards Per Punt)
Inside 20			1
50+ Yards Touchbacks			
Fair catch		1	i1
KICKOFFS-YARDS		7-447	72-122
Average Yards Per Kick Net Yards Per Kickoff			
Touchbacks Punt returns: Number-Yai			
Punt returns: Number-Ya	rds-TD	0-0-0) 1-6-0
Average Per Return Kickoff returns: Number-		0.C) 6-150-0
Average Per Return)25.0
Average Per Return Interceptions: Number-Yo Fumble Returns: Number	ds-TD		0-0-0
Fumble Returns: Number	r-Yas-ID	0-0-0)
Miscellaneous Yards Possession Time)27:10
1st Quarter		4:33	3
2nd Quarter 3rd Quarter		11:19 5·54	9 3:41 5 9.05
4th Quarter			3:57
Third-Down Conversions		6 of 10)4 of 12
Fourth-Down Conversion Red-Zone Scores-Chance			
Touchdowns		5-6	30-1
Field goals		0-F	S0-1
Sacks By: Number-Yards PAT Kicks		3-24	Į0-0
Field Goals		b-c)0-0
Points off turnovers			

RUSHING: Middle Tennessee-TUCKER, Shane 12-57; THOMAS, Kamani 8-56; PARKER, Jordan 10-51; GRAMMER, Austin 7-14; STOCKSTILL, B. 3-11; JAMES, Richie 1-10; PENNYCUFF, C. 1-2; TEAM 1-minus 2. UTSA-Clay 14-71; Grubb 2-21; White 3-17; Sturm 13-14; Winnegan 2-9; Thomas Jr. 2-9; Rhodes 6-6; Vaughn 1-5.

PASSING: Middle Tennessee-STOCKSTILL, B. 24-30-0-257. UTSA-Sturm 14-23-2-140.

RECEIVING: Middle Tennessee-JAMES, Richie 7-85; BATTIES, Ed 6-82; COLLIS, C. 2-30; PETTIS, Terry 2-27; FRAZIER, D. 2-20; TUCKER, Snane 2-5; PARKER, Jordan 2-1; BARNES, Derek 1-7. UTSA-Taylor,J 4-70; Morgan II 3-34; Thomas Jr. 2-21; Grubb 2-minus 1; White 1-14; Winnegan 1-10; Clay 1-1.

INTERCEPTIONS: Middle Tennessee-DALE, Alex 1-34; BYARD, Kevin 1-minus 2. UTSA-None.

FUMBLES: Middle Tennessee-TUCKER, Shane 1-1; JAMES, Richie 1-1. UTSA-Rhodes 1-1.

CONFERENCE CHAMPIONS: 1935, 1936, 1956, 1957, 1958, 1959, 1964, 1965, 1985, 1989, 1990, 1992, 2001, 2006 **BOWL SUPERLATIVES** Longest Run from Scrimmage: 54 yds; rb Phillip Tanner vs. Miami, OH, 2011 GoDaddy (TD) Opponent: 41 yds; tb D. Sanders, Navy, 2013 Armed Forces (TD) Longest Pass Completion: 27 yds; gb Dwight Dasher to wr Desmond Gee vs. Southern Miss, 2009 New Orleans; Dasher to wr Sancho McDonald vs Miami, OH, 2011 GoDaddy Opponent: 70 yds; gb Austin Boucher to wr Armond Robinson, Miami, OH, 2011 GoDaddy Longest Punt Return: 39 yds; tb Desmond Gee vs. Central Michigan, 2006 Motor City Opponent: 44 yds; wr DeMarco Paine, Miami, OH, 2011 GoDaddy Longest Kickoff Return: 31 vds; db Kenneth Gilstrap vs Navy, 2013 Armed Forces Opponent: 39 yds; db Dayonne Nunley, Miami, OH, 2011 GoDaddy; Marcus Thomas, Navy, 2013 Armed Forces Longest Interception Return: 12 yds; lb Danny Carmichael vs. Southern Miss, 2009 New Orleans Opponent: 56 yds; lb Doug Kress, Central Michigan, 2006 Motor City (TD) Longest Punt: 56 yds; Josh Davis vs. Navy, 2013 Armed Forces Opponent: 55 yds; Tony Mikulec, Central Michigan, 2006 Motor City Longest Field Goal: 43 yds; Cody Clark vs Navy, 2013 Armed Forces Opponent: 43 yds; Rick Albreski, Central Michigan, 2006 Motor City Most Rushing Carries: 26; gb Dwight Dasher vs. Southern Miss, 2009 New Orleans Opponent: 27; rb Thomas Merriweather, Miami, OH, 2011 GoDaddy Most Rushing Yards: 201; qb Dwight Dasher vs. Southern Miss, 2009 New Orleans Opponent: 100; rb Thomas Merriweather, Miami, OH, 2011 GoDaddy Most Rushing TDs: 2; qb Dwight Dasher vs. USM, 2009 New Orleans; rb Phillip Tanner vs Miami, OH, 2011 GoDaddy Opponent: 2; rb Thomas Merriweather, Miami, OH, 2011 GoDaddy; qb Keenan Reynolds, Navy, 2013 Armed Forces Most Passing Attempts: 37; qb Clint Marks vs. Central Michigan, 2006 Motor City Opponent: 35; gb Austin Boucher, Miami, OH, 2011 GoDaddy Most Passing Completions: 25; qb Clint Marks vs. Central Michigan, 2006 Motor City Opponent: 22; gb Austin Boucher, Miami, OH, 2011 GoDaddy Most Passing Yards: 251; qb Clint Marks vs. Central Michigan, 2006 Motor City Opponent: 289; gb Austin Boucher, Miami, OH, 2011 GoDaddy Most Touchdown Passes Thrown: 2, qb Dwight Dasher vs. Southern Miss, 2009 New Orleans Opponent: 3, qb Martevious Young, Southern Miss, 2009 New Orleans Most Receptions: 9; tb Desmond Gee vs. Central Michigan, 2006 Motor City; wr Kyle Griswould vs Navy, 2013 Armed Forces Opponent: 7; wr Nick Harwell, Mlami, OH, 2011 GoDaddy Most Receiving Yards: 106; wr Kyle Griswould vs Navy, 2013 Armed Forces Opponent: 117; fl Gerald Baptiste, Southern Miss, 2009 New Orleans Most Receiving Touchdowns: 1; wr Chris McClover, wr Shane Blissard, wr Garrett Andrews vs. USM, 2009 New Orleans Opponent: 2, wr DeAndre Brown, Southern Miss, 2009 New Orleans Most Yards Total Offense: 363; qb Dwight Dasher vs. Southern Miss, 2009 New Orleans Opponent: 295; qb Martevious Young, Southern Miss, 2009 New Orleans Most Points: 12; qb Dwight Dasher vs. Southern Miss, 2009 New Orleans; rb Phillip Tanner vs Miami, OH, 2011 GoDaddy Opponent: 12, by four players Most Field Goals Made: 2; Cody Clark vs Navy, 2013 Armed Forces Opponent: 2; Daniel Hrapmann, Southern Miss, 2009 New Orleans Most Tackles: 14; s Kevin Byard vs. Navy, 2013 Armed Forces Opponent: 13; Ib Jerrell Wedge, Miami, OH, 2011 GoDaddy Most INT: 1; db Alex Suber and Ib Danny Carmichael vs. USM, 2009 New Orleans; s Kevin Brown vs Mlami, OH, 2011 GoDaddy Opponent: 1, by seven players Most Interception Return Yards: 12; Ib Danny Carmichael vs. Southern Miss, 2009 New Orleans Opponent: 56; Ib Doug Kress, Central Michigan, 2006 Motor City Most Kickoff Return Yards: 86; db Kenneth Gilstrap vs. Navy, 2013 Armed Forces Opponent: 67; wr Freddie Parham, Southern Miss, 2009 New Orleans Most Punt Return Yards: 39; tb Desmond Gee vs. Central Michigan, 2006 Motor City Opponent: 60; Pablo Beltran, Navy, 2013 Armed Forces Best Punting Average: 40.3 yds; Josh Davis vs. Navy, 2013 Armed Forces Opponent: 47.0 yds; Tony Mikulec, Central Michigan, 2006 Motor City 100-yard rushing performances: Dwight Dasher (201 yds. vs. Southern Miss, 2009 New Orleans) Opponent: rb Thomas Merriweather vs Miami, OH, 2011 GoDaddy 300-yard passing performances: none Opponent: none Blocked Kicks: dt Derrek Upshaw vs. Miami, OH, 2011 GoDaddy (FG) Opponent: none Blocked Punts: none Opponent: none Miscellaneous Touchdowns: none (blocked punts returned, fumbles returned, blocked field goals return) Opponent: none

CONFERENCE CHAMPIONS: 1956, 1957, 1958, 1959, 1964, 1965, 1985, 1989, 1990, 1992, 2001, 2006

MIDDLE TENNESSEE OFFENSIVE HIGH AND LOW MARKS

Best 23 vs. USM 2009 New Orleans First Downs Rush 12 vs. USM 2009 New Orleans Pass 14 vs. Navy, 2013 Armed Forces Penalties 3 vs. CMU 2006 Motor City Rushing Yards 243 vs. USM 2009 New Orleans Passing Yards 259 vs. CMU 2006 Motor City 450 vs. USM 2009 New Orleans Total Offense Offensive Plays 72 vs. USM 2009 New Orleans Rush Attempts 44 vs. USM 2009 New Orleans Pass Attempts 41 vs. CMU 2006 Motor City Pass Completions 27 vs. CMU 2006 Motor City 0 vs. USM 2009 New Orleans Pass Interceptions 0 vs. CMU 2006 Motor City; Navy, 2013 Armed Forces Fumbles Lost Penalty Yards 58 vs. Miami, OH, 2011 GoDaddy Points Scored 42 vs. USM 2009 New Orleans Rushing TD 3 vs. USM 2009 New Orleans; Miami, OH, 2011 GoDaddy Passing TD 3 vs. USM 2009 New Orleans Points in a Quarter 14, four times 28 (2) vs. USM 2009 New Orleans Points in a Half

MIDDLE TENNESSEE DEFENSIVE HIGH AND LOW MARKS

First Downs Rush Pass Penalty Rushing Yards Passing Yards Total Offense Offensive Plays Rush Attempts Pass Attempts Pass Completions Pass Interceptions Fumbles Recovered Points Given up Rushing TD Allowed Passing TD Allowed Points given up (Quarter) Points given up (half)

Best 20 vs. USM 2009 New Orleans 6 vs. USM 2009 New Orleans 2 vs. Navy, 2013 Armed Forces 1 vs. Miami, OH, 2011 GoDaddy 118 vs. Miami, OH, 2011 GoDaddy 19 vs. Navy, 2013 Armed Forces 311 vs. CMU 2006 Motor City 58 vs. CMU 2006 Motor City 32 vs. CMU 2006 Motor City 7 vs. Navy, 2013 Armed Forces 3 vs. Navv. 2013 Armed Forces 2 vs. USM 2009 New Orleans 2 vs. Navy, 2013 Armed Forces 24 vs. Navy, 2013 Armed Forces 1 vs. USM 2009 New Orleans 0 vs. Navy, 2013 Armed Forces 0 vs. Navy, 2013 Armed Forces 10 (1) vs. Navy, 2013 Armed Forces

Longest TD Drive by MT: 89 yards vs. Miami, OH, 2011 GoDaddy Longest TD Drive by an opponent: 82 yards by Miami, OH, GoDaddy

Worst

15 vs. Miami, OH, 2011 GoDaddy 5 vs. CMU 2006 Motor City 8 vs. Miami, OH, 2011 GoDaddv 0 vs. Miami, OH, 2011 GoDaddy 61 vs. CMU 2006 Motor City 162 vs. Miami, OH, 2011 GoDaddy 309 vs. Navy, 2013 Armed Forces 60 vs. Navy, 2013 Armed Forces 27 vs. Navy, 2013 Armed Forces 28 vs. USM 2009 New Orleans 17 vs. USM 2009 New Orleans 4 vs. Miami, OH, 2011 GoDaddy 1 vs. USM 2009 New Orleans; Miami, OH, 2011 GoDaddy 103 vs. CMU 2006 Motor City 6 vs. Navy, 2013 Armed Forces 0 vs. Navy, 2013 Armed Forces 0, three times \cap 0 vs Navy, 2013 Armed Forces (2nd)

Worst

26 vs. Navy, 2013 Armed Forces 21 vs. Navy, 2013 Armed Forces 12 vs. USM 2009 New Orleans; Miami, OH, 2011 GoDaddy 4 vs. CMU 2006 Motor City 366 vs. Navy, 2013 Armed Forces 298 vs. Miami, OH, 2011 GoDaddy 416 vs. Miami, OH, 2011 GoDaddy 77 vs. Miami, OH, 2011 GoDaddy 67 vs. Navy, 2013 Armed Forces 37 vs. Miami, OH, 2011 GoDaddy 23 vs. Miami, OH, 2011 GoDaddy 0. twice 0 (three times) 35 vs. Miami, OH, 2011 GoDaddy 3 vs. Navy, 2013 Armed Forces 3 vs. USM 2009 New Orleans 14. four times 21 (1) vs. CMU 2006 Motor City; (2) Miami, OH, 2011 GoDaddy





2015 Middle Tennessee Football Middle Tennessee Overall Team Statistics (as of Dec 07, 2015) All games

Team Statistics	мт	OPP
SCORING	411	301
Points Per Game	34.2	25.1
Points Off Turnovers	97	76
FIRST DOWNS	284	242
Rushing	117	102
Passing	150	122
Penalty	17	18
RUSHING YARDAGE	1779	1696
Yards gained rushing	2068	2024
Yards lost rushing	289	328
Rushing Attempts	477	443
Average Per Rush	3.7	3.8
Average Per Game	148.2	141.3
TDs Rushing	22	14
PASSING YARDAGE	3725	2964
Comp-Att-Int	308-462-9	266-455-16
Average Per Pass	8.1	6.5
Average Per Catch	12.1	11.1
Average Per Game	310.4	247.0
TDs Passing	28	21
TOTAL OFFENSE	5504	4660
Total Plays	939	898
Average Per Play	5.9	5.2
Average Per Game	458.7	388.3
KICK RETURNS: #-Yards	42-891	53-1258
PUNT RETURNS: #-Yards	19-93	23-229
INT RETURNS: #-Yards	16-349	9-165
KICK RETURN AVERAGE	21.2	23.7
PUNT RETURN AVERAGE	4.9	10.0
INT RETURN AVERAGE	21.8	18.3
FUMBLES-LOST	22-18	18-8
PENALTIES-Yards	57-510	71-628
Average Per Game	42.5	52.3
PUNTS-Yards	60-2219	64-2503
Average Per Punt	37.0	39.1
Net punt average	31.5	36.4
KICKOFFS-Yards	73-4402	60-3608
Average Per Kick	60.3	60.1
Net kick average	36.9	38.2
TIME OF POSSESSION/Game	30:17	29:43
3RD-DOWN Conversions	78/183	72/189
3rd-Down Pct	43%	38%
4TH-DOWN Conversions	14/22	9/20
4th-Down Pct	64%	45%
SACKS BY-Yards	21-161	14-144
MISC YARDS	67	0
TOUCHDOWNS SCORED	54	38
FIELD GOALS-ATTEMPTS	11-15	11-25
ON-SIDE KICKS	0-1	0-0
RED-ZONE SCORES	(44-52) 85%	(32-45) 71%
RED-ZONE TOUCHDOWNS	(36-52) 69%	(24-45) 53%
PAT-ATTEMPTS	(52-52) 100%	(36-37) 97%
ATTENDANCE	103258	207688
Games/Avg Per Game	6/17210	6/34615
Neutral Site Games		0/0
Score by Quarters 1st 2nd 3rd 4th OT Total		
Middle Tennessee 114 126 86 75 10 411		

Opponents 89 113 30 62 7 301

2015 Middle Tennessee Football Middle Tennessee Overall Individual Statistics (as of Dec 07, 2015) All games

Rushing	gp	att	gain	loss	net	avg	td	lg	avg	<u>/g</u>
PARKER, Jordan	10	102	483	16	467	4.6	6	62	46	o.7
TUCKER, Shane	10	117	406	23	383	3.3	2	27	38	8.3
ANDERSON, D.	9	83	386	8	378	4.6	4	20	42	2.0
BRYSON, J.	7	45	202	3	199	4.4	3	28	28	8.4
THOMAS, Kamani	6	23	159	3	156	6.8	3	26	26	0.0
JAMES, Richie	12	10	89	4	85	8.5	0	27	7	'.1
GRAMMER, Austin	12	18	70	0	70	3.9	1	19	5	5.8
GARNETT, Ruben	1	10	48	3	45	4.5	1	13	45	
WILLIS, Jordan	3	5	37	0	37	7.4	0	14	12	
STOCKSTILL, B.	12	51	174	159	15	0.3	2	13		.2
FRAZIER, D.	12	2	12	0	12	6.0	0	6		.0
PENNYCUFF, C.	10	1	2	0	2	2.0	0	2		.2
GENOVESE, Nolan	3	1	0	22		22.0	0	0		.3
TEAM	8	9	0	48	-48	-5.3	0	0		.0
Total	12	477	2068		1779	3.7	22		148	_
Opponents	12	443	2000		1696	3.8	22 14	52	140	
Opponents	12	443	2024	320	1090	3.0	14	JZ	141	.5
Passing	gp			np-att-in			yds	td	lg	avg/g
STOCKSTILL, B.		151.4		1-451-8			678	27	76	306.5
GRAMMER, Austin	12	123.1	1 6	5-9-1	66	.7	45	1	15	3.8
GENOVESE, Nolan	3	116.8	0 1	1-1-0	100	.0	2	0	2	0.7
TEAM	8	0.0	0 ()-1-0	0	.0	0	0	0	0.0
Total	12	150.5	0 308	3-462-9	66	.7 3	725	28	76	310.4
Opponents	12	121.3	8 266	-455-10	6 58	.5 2	964	21	69	247.0
Receiving	gp	no.	yds	avg	td	lg	avg	ı/a		
JAMES, Richie	<u>9</u> 2	100	1220	12.2	6	69	101			
BATTIES, Ed	12	77	960	12.2	13	59	80			
PETTIS, Terry	12	28	593	21.2	4	76	49			
FRAZIER, D.	12	20 25	180	7.2	1	30	15			
COLLIS, C.	7	23 14	168	12.0	1	30	24			
	10	14	126	9.7	1	32 33	12			
TUCKER, Shane DUCKSWORTH, R.			120							
	11	12		13.2	1	46	14			
PARKER, Jordan	10	12	50	4.2	0	20		.0		
GRAMMER, Austin	12	8	102	12.8	0	26		.5		
BARNES, Derek	11	8	84	10.5	0	24		.6		
BRYSON, J.	7	3	1	0.3	0	3		0.1		
SMITH, Sean	7	2	23	11.5	0	19		.3		
WALKER, Tristan	7	2	12	6.0	0	10		.7		
ANDERSON, D.	9	1	42	42.0	0	42		.7		
HAMILTON, Lucas	12	1	2	2.0	1	2		.2		
CLEMONS, Ty	6	1	2	2.0	0	2		.3		
BARRON, Tyler	6	1	1	1.0	0	1		<u>.2</u>		
Total	12	308	3725	12.1	28		310			
Opponents	12	266	2964	11.1	21	69	247	.0		

Punt Returns	no.	yds	avg	td	lg
BATTIES, Ed	17	69	4.1	0	19
BRYSON, J.	2	24	12.0	0	23
Howard, J.	0	0	0.0	0	0
Total	19	93	4.9	0	23
Opponents	23	229	10.0	1	38
Interceptions	no.	yds	avg	td	lg
BYARD, Kevin	4	50	12.5	0	27
CUTRER, Jeremy	3	113	37.7	0	77
HOWARD, J.	2	17	8.5	0	17
DALE, Alex	2	34	17.0	1	34
HARGES, Myles	1	11	11.0	0	11
HARRIS, Darius	1	42	42.0	1	42
MINTER, Michael	1	7	7.0	0	7
SANDERS, DJ	1	75	75.0	1	75
BARBER, T.T.	1	0	0.0	0	0
Total	16	349	21.8	3	77
0	-				
Opponents	9	165	18.3	1	45
Opponents	9	165	18.3	1	45
Opponents Kick Returns	9 no.		18.3 avg	1 td	
Kick Returns		165 <u>yds</u> 427			45 Ig 34
	no.	yds	avg 23.7	td	lg
Kick Returns BRYSON, J.	<u>no.</u> 18	yds 427 221	avg 23.7	td 0	Ig 34
Kick Returns BRYSON, J. ANDERSON, D.	no. 18 10	yds 427 221	avg 23.7 22.1 21.4	td 0 0	Ig 34 31
Kick Returns BRYSON, J. ANDERSON, D. BATTIES, Ed	no. 18 10 9	yds 427 221 193	avg 23.7 22.1 21.4	td 0 0 0	lg 34 31 45
Kick Returns BRYSON, J. ANDERSON, D. BATTIES, Ed SINGLETARY, J. JAMES, Richie	no. 18 10 9 2	yds 427 221 193 21	avg 23.7 22.1 21.4 10.5	td 0 0 0	lg 34 31 45 12
Kick Returns BRYSON, J. ANDERSON, D. BATTIES, Ed SINGLETARY, J. JAMES, Richie BARNES, Derek	no. 18 10 9 2 1	yds 427 221 193 21 18	avg 23.7 22.1 21.4 10.5 18.0	td 0 0 0 0 0	lg 34 31 45 12 18
Kick Returns BRYSON, J. ANDERSON, D. BATTIES, Ed SINGLETARY, J. JAMES, Richie BARNES, Derek PENNYCUFF, C.	no. 18 10 9 2 1 1	yds 427 221 193 21 18 1 10	avg 23.7 22.1 21.4 10.5 18.0 1.0	td 0 0 0 0 0 0	lg 34 31 45 12 18 0
Kick Returns BRYSON, J. ANDERSON, D. BATTIES, Ed SINGLETARY, J. JAMES, Richie BARNES, Derek	no. 18 10 9 2 1 1 1 1 0	yds 427 221 193 21 18 1 10	avg 23.7 22.1 21.4 10.5 18.0 1.0 10.0	td 0 0 0 0 0 0 0	lg 34 31 45 12 18 0 10
Kick Returns BRYSON, J. ANDERSON, D. BATTIES, Ed SINGLETARY, J. JAMES, Richie BARNES, Derek PENNYCUFF, C. HOWARD, J. Total	no. 18 10 9 2 1 1 1 1 0 42	yds 427 221 193 21 18 1 10 0 891	avg 23.7 22.1 21.4 10.5 18.0 1.0 10.0 0.0 21.2	td 0 0 0 0 0 0 0 0 0	lg 34 31 45 12 18 0 10 0
Kick Returns BRYSON, J. ANDERSON, D. BATTIES, Ed SINGLETARY, J. JAMES, Richie BARNES, Derek PENNYCUFF, C. HOWARD, J.	no. 18 10 9 2 1 1 1 1 0	yds 427 221 193 21 18 1 10 0	avg 23.7 22.1 21.4 10.5 18.0 1.0 10.0 0.0 21.2	td 0 0 0 0 0 0 0 0 0 0	lg 34 31 45 12 18 0 10 0 45
Kick Returns BRYSON, J. ANDERSON, D. BATTIES, Ed SINGLETARY, J. JAMES, Richie BARNES, Derek PENNYCUFF, C. HOWARD, J. Total Opponents	no. 18 10 9 2 1 1 1 1 0 42	yds 427 221 193 21 18 1 10 0 891 1258	avg 23.7 22.1 21.4 10.5 18.0 1.0 10.0 0.0 21.2 23.7	td 0 0 0 0 0 0 0 0 0 0 0 1	lg 34 31 45 12 18 0 10 0 45 53
Kick Returns BRYSON, J. ANDERSON, D. BATTIES, Ed SINGLETARY, J. JAMES, Richie BARNES, Derek PENNYCUFF, C. HOWARD, J. Total Opponents Fumble Returns	no. 18 10 9 2 1 1 1 1 0 42 53	yds 427 221 193 21 18 1 10 0 891	avg 23.7 22.1 21.4 10.5 18.0 1.0 10.0 0.0 21.2	td 0 0 0 0 0 0 0 0 0 0	lg 34 31 45 12 18 0 10 0 45
Kick Returns BRYSON, J. ANDERSON, D. BATTIES, Ed SINGLETARY, J. JAMES, Richie BARNES, Derek PENNYCUFF, C. HOWARD, J. Total Opponents	no. 18 10 9 2 1 1 1 1 0 42 53 no.	yds 427 221 193 21 18 1 10 0 891 1258 yds	avg 23.7 22.1 21.4 10.5 18.0 1.0 10.0 0.0 21.2 23.7 avg	td 0 0 0 0 0 0 0 0 0 0 1 1 td	lg 34 31 45 12 18 0 10 0 45 53 45 53 lg 3 0
Kick Returns BRYSON, J. ANDERSON, D. BATTIES, Ed SINGLETARY, J. JAMES, Richie BARNES, Derek PENNYCUFF, C. HOWARD, J. Total Opponents Fumble Returns WATT, Quay	no. 18 10 9 2 1 1 1 0 42 53 no. 1	yds 427 221 193 21 18 1 10 0 891 1258 yds 3	avg 23.7 22.1 21.4 10.5 18.0 10.0 0.0 21.2 23.7 23.7 avg 3.0 0.0	td 0 0 0 0 0 0 0 0 0 0 0 1 1 td	lg 34 31 45 12 18 0 10 0 0 45 53 lg 3
Kick Returns BRYSON, J. ANDERSON, D. BATTIES, Ed SINGLETARY, J. JAMES, Richie BARNES, Derek PENNYCUFF, C. HOWARD, J. Total Opponents Fumble Returns WATT, Quay HOWARD, J.	no. 18 10 9 2 1 1 1 0 42 53 no. 1 0	yds 427 221 193 21 18 1 10 0 891 1258 yds 3 0	avg 23.7 22.1 21.4 10.5 18.0 10.0 0.0 21.2 23.7 23.7 avg 3.0	td 0 0 0 0 0 0 0 0 0 0 0 1 1 td	lg 34 31 45 12 18 0 10 0 45 53 45 53 lg 3 0

2015 Middle Tennessee Football Middle Tennessee Overall Individual Statistics (as of Dec 07, 2015) All games

				PAT				
Scoring	td	fg	kick	rush	rcv pass	dxp	saf	pts
CLARK, Cody	-	11-15	52-52	-		-	-	85
BATTIES, Ed	13	-	-	-	- 0-1	-	-	78
JAMES, Richie	6	-	-	-		-	-	36
PARKER, Jordan	6	-	-	-		-	-	36
PETTIS, Terry	4	-	-	-		-	-	24
ANDERSON, D.	4	-	-	-		-	-	24
THOMAS, Kamani	3	-	-	-		-	-	18
BRYSON, J.	3	-	-	-		-	-	18
TUCKER, Shane	3	-	-	-		-	-	18
STOCKSTILL, B.	2	-	-	-		-	-	12
GARNETT, Ruben	1	-	-	-		-	-	6
GRAMMER, Austin	1	-	-	-		-	-	6
DUCKSWORTH, R.	1	-	-	-		-	-	6
COLLIS, C.	1	-	-	-		-	-	6
FRAZIER, D.	1	-	-	-		-	-	6
SANDERS, DJ	1	-	-	-		-	-	6
HARRIS, Darius	1	-	-	-		-	-	6
DALE, Alex	1	-	-	-		-	-	6
HOWARD, J.	1	-	-	-		-	-	6
HAMILTON, Lucas	1	-	-	-		-	-	6
TEAM	-	-	-	-		-	1	2
CARDWELL, Jim	-	-	-	-	- 0-1	-	-	0
Total	54	11-15	52-52	-	- 0-2	-	1	411
Opponents	38	11-25	36-37	-	1 1-1	-	1	301

Total Offense	g	plays	rush	pass	total	avg/g
STOCKSTILL, B.	12	502	15	3678	3693	307.8
PARKER, Jordan	10	102	467	0	467	46.7
TUCKER, Shane	10	117	383	0	383	38.3
ANDERSON, D.	9	83	378	0	378	42.0
BRYSON, J.	7	45	199	0	199	28.4
THOMAS, Kamani	6	23	156	0	156	26.0
GRAMMER, Austin	12	27	70	45	115	9.6
JAMES, Richie	12	10	85	0	85	7.1
GARNETT, Ruben	1	10	45	0	45	45.0
WILLIS, Jordan	3	5	37	0	37	12.3
FRAZIER, D.	12	2	12	0	12	1.0
PENNYCUFF, C.	10	1	2	0	2	0.2
GENOVESE, Nolan	3	2	-22	2	-20	-6.7
TEAM	8	10	-48	0	-48	-6.0
Total	12	939	1779	3725	5504	458.7
Opponents	12	898	1696	2964	4660	388.3

Field Goals	fg	pct.	01-19	20-29	30-39	40-49	50-99	lg	blk
CLARK, Cody	11-15	73.3	1-1	4-5	2-3	4-6	0-0	46	0
FG Sequence	Middle	Tennes	ssee		Орро	nents			
Jackson State	-				51				
Alabama	46,(20)				24,49				
Charlotte	(31)				36				
Illinois	(42),43				38,(23	3),(51)			
Vanderbilt	(44),(28	3)			40,(40	D)			
WKU	-				(31),(34),(29)		
FIU	-				(18),(22),44			
Louisiana Tech	(23)				34,(24	4)			
Marshall	(19),31	,(46)			44,(3	7),42,32	2,38,39		
FAU	(24)				(45)				
North Texas	(35),(40)),27			42				
UTSA	-				-				

Punting	no.	yds	avg	lg	tb	fc	i20	50+	blk
OWENS, Trevor	31	1122	36.2	68	2	7	4	2	1
BONADIES, Matt	26	1056	40.6	53	2	4	8	2	0
TEAM	2	0	0.0	0	0	0	0	0	1
STOCKSTILL, B.	1	41	41.0	41	1	0	0	0	0
Total	60	2219	37.0	68	5	11	12	4	2
Opponents	64	2503	39.1	59	4	22	18	8	0
Kickoffs	no.	yds	avg	tb	ob	retr	ור	net y	ydln
	-	yds 4356			<u>ob</u> 2	retr	<u>ו ר</u>	net y	ydIn
Kickoffs	-	4356				retr	<u>ו ו</u>	net y	<u>ydln</u>
Kickoffs ROOKER, Canon	72 1	4356	60.5 46.0	18 0	2 0	retr 23.7			ydIn 28
Kickoffs ROOKER, Canon OWENS, Trevor	72 1 73	4356 46	60.5 46.0 60.3	18 0	2 0 2		7 36	5.9	

Numbers in (parentheses) indicate field goal was made.

2015 Middle Tennessee Football Middle Tennessee Overall Individual Statistics (as of Dec 07, 2015) All games

All Purpose	g	rush	rcv	pr	kr	ir	total	avg/g
JAMES, Richie	12	85	1220	0	18	0	1323	110.2
BATTIES, Ed	12	0	960	69	193	0	1222	101.8
BRYSON, J.	7	199	1	24	427	0	651	93.0
ANDERSON, D.	9	378	42	0	221	0	641	71.2
PETTIS, Terry	12	0	593	0	0	0	593	49.4
PARKER, Jorda	10	467	50	0	0	0	517	51.7
TUCKER, Shane	10	383	126	0	0	0	509	50.9
FRAZIER, D.	12	12	180	0	0	0	192	16.0
GRAMMER, Aus	12	70	102	0	0	0	172	14.3
COLLIS, C.	7	0	168	0	0	0	168	24.0
DUCKSWORTH,	11	0	159	0	0	0	159	14.5
THOMAS, Kama	6	156	0	0	0	0	156	26.0
CUTRER, Jerem	9	0	0	0	0	113	113	12.6
BARNES, Derek	11	0	84	0	1	0	85	7.7
Howard, J.	11	0	0	0	0	17	80	7.3
SANDERS, DJ	12	0	0	0	0	75	75	6.2
BYARD, Kevin	11	0	0	0	0	50	50	4.5
GARNETT, Rub	1	45	0	0	0	0	45	45.0
HARRIS, Darius	12	0	0	0	0	42	42	3.5
WILLIS, Jordan	3	37	0	0	0	0	37	12.3
DALE, Alex	12	0	0	0	0	34	34	2.8
SMITH, Sean	7	0	23	0	0	0	23	3.3
SINGLETARY, J	8	0	0	0	21	0	21	2.6
STOCKSTILL, B	12	15	0	0	0	0	15	1.2
PENNYCUFF, C	10	2	0	0	10	0	12	1.2
WALKER, Trista	7	0	12	0	0	0	12	1.7
HARGES, Myles	2	0	0	0	0	11	11	5.5
MINTER, Micha	10	0	0	0	0	7	7	0.7
CLEMONS, Ty	6	0	2	0	0	0	2	0.3
HAMILTON, Luc	12	0	2	0	0	0	2	0.2
BARRON, Tyler	6	0	1	0	0	0	1	0.2
GENOVESE, No	3	-22	0	0	0	0	-22	-7.3
TEAM	8	-48	0	0	0	0	-48	-6.0
Total	12	1779	3725	93	891	349	6900	575.0
Opponents	12	1696	2964	229	1258	165	6312	526.0

2015 Middle Tennessee Football Middle Tennessee Overall Defensive Statistics (as of Dec 07, 2015) All games

				Tackles		Sacks	Pass de	efense		Fumbles		blkd		
##	Defensive Leaders	gp	ua	а	tot	tfl/yds	no-yds	int-yds	brup	qbh	rcv-yds	ff	kick	saf
38	BARBER, T.T.	12	62	27	89	11.5-52	4.0-35	1-0	3	4	1-0			
22	WATT, Quay	12	49	17	66	1.0-3			3		1-3			
24	LUCKETT, C.	12	43	22	65	5.0-10	0.5-4		1	2	2-0	1		
20	BYARD, Kevin	11	41	20	61	1.0-3		4-50	5	1				
47	MINTER, Michael	10	40	10	50	6.0-15	1.0-5	1-7	8			1		
8	WAFFORD, Trey	12	31	17	48	6.5-19	2.0-10		2	3				
30	HARRIS, Darius	12	23	17	40	1.0-3	0.5-3	1-42	1			1		
31	SANDERS, DJ	12	25	14	39			1-75	1		1-0			
49	RHODES, Steven	12	22	10	32	5.5-36	2.5-23			7	1-0	1		
9	CUTRER, Jeremy	9	24	5	29	3.0-10	1.0-6	3-113	13	1	1-0		2	
59	HALE, Chris	12	18	10	28	6.5-46	4.0-38			1		1		
42	WALKER, Xavier	8	15	11	26				4					
97	FELTON, Raynard	12	13	11	24	3.5-8	0.5-2		2			1		
21	HOWARD, J.	11	17	6	23	1.5-2		2-17	3					
51	HUFF, Shaquille	12	15	6	21	6.0-24	1.0-8			3	1-0	1		
2A	DALE, Alex	12	15	5	20	2.0-9	1.0-7	2-34	2			3		
28	HEARD, D.	10	14	5	19	1.5-4			3	1				
17	ANTOINE, A.	12	9	9	18	2.0-4				2				
39	ROBERSON, James	12	7	11	18	0.5-2	0.5-2							
4	SINGLETARY, J.	8	10	4	14	1.0-3			1					
92	MCNEIL, Pat	12	7	6	13	1.0-7	1.0-7			3				
23	BROWN, Chris	9	9	4	13									
99	MCBRIDE, Jimal	12	6	5	11					2				
40	MELTON, Chris	12	8	3	11									
91	AKINS, Justin	12	6	5	11	2.0-12	1.5-11			1				
98	BENNETT, D.	9	4	6	10					2				
11	BAILEY, Peter	11	3	4	7									
29	RANDOLPH, D.	12	6		6				3	1				
36	BISACCIA, R.	4	4	1	5									
13	FRAZIER, D.	12	3	1	4									
52	WELLS, Ykeem	10	3	1	4									
33	HARGES, Myles	2	1	2	3			1-11						
53	EADS, William	12	2	1	3									
90	STEWART, P.	6	2		2									
15	ROOKER, Canon	12	2		2									
6A	BROWN, Houston	7	2		2									
5B	MOFFATT, J.	12	2		2									
12	STOCKSTILL, B.	12	1		1									
84	PETTIS, Terry	12	1		1							1		
66	STEPHENS, D.	12	1		1									
1	TUCKER, Shane	10	1		1									
3	FROST-DIXON, J.	4		1	1									
6	PARKER, Jordan	10	1		1									•
96	AURISMOND, I.	2		1	1				·	·			i.	i i
87	JAMES, Richie	12	1		1			•	•					
85	LIGGINS, D.	1	1	•	1				•			·	·	·
	TEAM	8		•				•	•				•	1
111	Total	12	570	278	. 848	68-272	21-161	16-349	55	34	8-3	11	2	1
	Opponents	12	599	317	916	55-224	14-144	9-165	55	23	18-23	18	2	1
	opponents	12	577	517	710	00 227	1 1 1 1	/ 100	55	201	10 20	101	2	1

2015 Middle Tennessee Football Middle Tennessee Team Game-by-Game (as of Dec 07, 2015) All games

TEAM STATISTICS

			Rushin	g		Receiving		Passing				Kic	k Retu	urns		Pu		tot				
Date	Opponent	no.	yds	td	lg	no.	yds	td	lg	cmp-att-int	yds	td	lg	no.	yds	td	lg	no.	yds	td	Ig	off
Sep 5	JACKSON STATE	62	242	4	16	26	363	4	49	26-33-1	363	4	49	3	87	0	32	5	34	0	23	605
Sep 12	at Alabama	31	86	0	9	23	189	1	21	23-43-1	189	1	21	4	82	0	30	2	6	0	5	275
Sep 19	CHARLOTTE	49	280	4	62	24	379	5	76	24-29-0	379	5	76	2	60	0	34	2	-3	0	0	659
Sep 26	at Illinois	37	38	0	9	29	330	3	63	29-43-0	330	3	63	3	67	0	26	2	23	0	19	368
Oct 3	VANDERBILT	23	34	0	8	32	286	1	24	32-51-0	286	1	24	1	25	0	25	2	5	0	7	320
Oct 10	at WKU	30	123	1	28	28	296	3	34	28-43-1	296	3	34	9	146	0	30	0	0	0	0	419
Oct 17	FIU	43	200	6	26	17	261	0	46	17-26-1	261	0	46	7	159	0	31	1	-4	0	0	461
Oct 24	at Louisiana Tech	24	33	0	13	36	381	2	33	36-56-2	381	2	33	5	85	0	28	1	14	0	14	414
Nov 7	MARSHALL	51	201	0	27	21	353	3	46	21-35-1	353	3	46	2	26	0	21	2	9	0	6	554
Nov 14	at FAU	45	178	1	27	18	301	2	69	18-32-1	301	2	69	2	42	0	22	1	8	0	8	479
Nov 21	NORTH TEXAS	39	165	2	19	30	329	3	46	30-41-1	329	3	46	2	40	0	23	1	1	0	1	494
Nov 28	at UTSA	43	199	4	14	24	257	1	40	24-30-0	257	1	40	2	72	0	45	0	0	0	0	456
Middle Te	nnessee	477	1779	22	62	308	3725	28	76	308-462-9	3725	28	76	42	891	0	45	19	93	0	23	5504
		443	1696	14	52	266	2964	21	69	266-455-16	2964	21	69	53	1258	1	53	23	229	1	38	4660

Games: 12 • Avg/rush: 3.7 • Avg/catch: 12.1 • Pass effic: 150.50 • KR avg: 21.2 • PR avg: 4.9 • All purpose avg/game: 575.0 • Total offense avg/gm: 458.7

		Tackles			Sacks				e	blkd	PAT A	ttempt	s		off			
Date	Opponent	ua	а	total	tfl-yds	no-yds	ff	fr-yds	int-yds	qbh	brup	kick	kick	rush	rcv	saf	t/o	pts
Sep 5	JACKSON STATE	41	10	51	7.0-37	4.0-25	0	0-0	1-75	4	4	1	10-10	0	0	0	7	70
Sep 12	at Alabama	50	32	82	6.0-17	0.0-0	0	0-0	2-77	6	4	0	1-1	0	0	0	7	10
Sep 19	CHARLOTTE	52	10	62	6.0-26	3.0-18	3	3-3	4-89	0	4	0	10-10	0	0	0	31	73
Sep 26	at Illinois	45	50	95	5.0-32	2.0-26	1	0-0	0-0	1	5	0	2-2	0	0	1	0	25
Oct 3	VANDERBILT	50	12	62	3.0-14	2.0-9	1	1-0	2-25	3	2	0	1-1	0	0	0	0	13
Oct 10	at WKU	58	16	74	4.0-10	1.0-7	3	1-0	1-0	2	1	0	4-4	0	0	0	14	28
Oct 17	FIU	56	14	70	6.0-29	2.0-22	1	0-0	1-7	6	7	0	6-6	0	0	0	7	42
Oct 24	at Louisiana Tech	35	26	61	3.0-18	2.0-15	0	0-0	0-0	0	5	0	1-1	0	0	0	0	16
Nov 7	MARSHALL	62	28	90	6.0-20	1.0-7	0	0-0	1-0	2	13	1	3-3	0	0	0	0	27
Nov 14	at FAU	33	26	59	7.0-19	1.0-8	0	0-0	1-17	4	4	0	3-3	0	0	0	0	24
Nov 21	NORTH TEXAS	48	22	70	6.0-15	0.0-0	1	2-0	1-27	2	4	0	5-5	0	0	0	10	41
Nov 28	at UTSA	40	32	72	9.0-35	3.0-24	1	1-0	2-32	4	2	0	6-6	0	0	0	21	42
Middle 1	Tennessee	570	278	848	68.0-272	21.0-161	11	8-3	16-349	34	55	2	52-52	0	0	1	97	411
		599	317	916	55.0-224	14.0-144	18	18-23	9-165	23	55	2	36-37	0	1	1	76	301

					Pun	ting					Field	Goals			Ki	ckoffs		
Date	Opponent	no.	yds	avg	long	blkd	tb	fc	50+	i20	md-att	long	blkd	no.	yds	avg	tb	ob
Sep 5	JACKSON STATE	3	90	30.0	38	0	0	0	0	1	0-0	0	0	10	618	61.8	5	0
Sep 12	at Alabama	8	288	36.0	49	1	0	3	0	1	1-2	20	0	4	231	57.8	0	0
Sep 19	CHARLOTTE	4	133	33.2	43	0	1	0	0	0	1-1	31	0	11	683	62.1	4	0
Sep 26	at Illinois	8	319	39.9	68	1	1	0	2	1	1-2	42	0	5	305	61.0	1	0
Oct 3	VANDERBILT	6	196	32.7	40	0	0	2	0	2	2-2	44	0	4	240	60.0	1	0
Oct 10	at WKU	5	134	26.8	37	0	0	2	0	0	0-0	0	0	5	307	61.4	2	0
Oct 17	FIU	4	169	42.2	44	0	0	0	0	0	0-0	0	0	7	391	55.9	0	0
Oct 24	at Louisiana Tech	6	268	44.7	53	0	1	0	2	2	1-1	23	0	4	183	45.8	0	1
Nov 7	MARSHALL	7	260	37.1	44	0	2	2	0	1	2-3	46	0	4	249	62.2	0	1
Nov 14	at FAU	6	240	40.0	49	0	0	1	0	3	1-1	24	0	5	306	61.2	1	0
Nov 21	NORTH TEXAS	1	42	42.0	42	0	0	0	0	0	2-3	40	0	7	442	63.1	3	0
Nov 28	at UTSA	2	80	40.0	44	0	0	1	0	1	0-0	0	0	7	447	63.9	1	0
Middle T	ennessee	60	2219	37.0	68	2	5	11	4	12	11-15	46	0	73	4402	60.3	18	2
		64	2503	39.1	59	0	4	22	8	18	11-25	51	2	60	3608	60.1	17	1

2015 Middle Tennessee Football Middle Tennessee Opponent Game-by-Game (as of Dec 07, 2015) All games

OPPONENT STATISTICS

			Rushin	g	1	1	Receivir	ng		Pas	sing			Kio	k Retu	urns		Pu	nt Retu	urns		tot
Date	Opponent	no.	yds	td	lg	no.	yds	td	lg	cmp-att-int	yds	td	lg	no.	yds	td	lg	no.	yds	td	Ig	off
Sep 5	JACKSON STATE	20	5	0	8	23	271	2	50	23-40-1	271	2	50	5	68	0	21	0	0	0	0	276
Sep 12	at Alabama	39	220	3	41	26	312	2	69	26-43-2	312	2	69	4	87	0	40	3	35	0	22	532
Sep 19	CHARLOTTE	38	117	1	22	13	102	0	31	13-33-4	102	0	31	8	208	1	50	1	24	0	24	219
Sep 26	at Illinois	39	140	1	24	29	238	1	42	29-49-0	238	1	42	4	75	0	24	6	41	1	9	378
Oct 3	VANDERBILT	41	237	2	39	18	177	0	21	18-31-2	177	0	21	3	50	0	19	1	12	0	12	414
Oct 10	at WKU	40	165	1	16	29	428	6	69	29-37-1	428	6	69	3	78	0	31	1	14	0	14	593
Oct 17	FIU	30	86	2	25	29	260	2	27	29-51-1	260	2	27	7	222	0	53	3	16	0	13	346
Oct 24	at Louisiana Tech	34	166	3	28	21	308	2	55	21-35-0	308	2	55	2	34	0	21	2	16	0	13	474
Nov 7	MARSHALL	46	142	0	24	34	373	3	38	34-58-1	373	3	38	3	87	0	46	2	22	0	15	515
Nov 14	at FAU	34	75	0	15	13	222	2	65	13-27-1	222	2	65	4	87	0	30	2	42	0	38	297
Nov 21	NORTH TEXAS	39	191	1	52	17	133	0	24	17-28-1	133	0	24	4	112	0	40	1	1	0	1	324
Nov 28	at UTSA	43	152	0	31	14	140	1	31	14-23-2	140	1	31	6	150	0	33	1	6	0	6	292
Opponent	S	443	1696	14	52	266	2964	21	69	266-455-16	2964	21	69	53	1258	1	53	23	229	1	38	4660
		477	1779	22	62	308	3725	28	76	308-462-9	3725	28	76	42	891	0	45	19	93	0	23	5504

Games: 12 • Avg/rush: 3.8 • Avg/catch: 11.1 • Pass effic: 121.38 • KR avg: 23.7 • PR avg: 10.0 • All purpose avg/game: 526.0 • Total offense avg/gm: 388.3

			Та	ckles		Sacks	Fun	nble	Pass I	Defens	e	blkd	PAT A	Attempt	s		off	
Date	Opponent	ua	а	total	tfl-yds	no-yds	ff	fr-yds	int-yds	qbh	brup	kick	kick	rush	rcv	saf	t/o	pts
Sep 5	JACKSON STATE	73	22	95	5.0-18	1.0-7	1	1-0	1-0	2	2	0	2-2	0	0	0	0	14
Sep 12	at Alabama	39	34	73	3.0-5	0.0-0	3	3-0	1-0	5	6	1	5-5	0	0	1	14	37
Sep 19	CHARLOTTE	67	6	73	8.0-33	2.0-22	3	2-0	0-0	0	2	0	2-2	0	0	0	7	14
Sep 26	at Illinois	36	55	91	10.0-44	3.0-31	1	1-23	0-0	2	5	1	3-3	0	0	0	3	27
Oct 3	VANDERBILT	49	10	59	5.0-8	0.0-0	1	2-0	0-0	0	9	0	2-2	0	0	0	0	17
Oct 10	at WKU	46	18	64	4.0-24	1.0-19	0	1-0	1-0	2	4	0	7-7	0	0	0	10	58
Oct 17	FIU	52	14	66	1.0-2	0.0-0	1	1-0	1-40	1	3	0	2-3	0	1	0	11	34
Oct 24	at Louisiana Tech	46	20	66	5.0-40	3.0-33	2	1-0	2-59	1	9	0	6-6	0	0	0	14	45
Nov 7	MARSHALL	61	20	81	6.0-25	2.0-19	2	2-0	1-16	2	5	0	3-3	0	0	0	7	24
Nov 14	at FAU	37	50	87	2.0-4	0.0-0	1	1-0	1-45	2	5	0	2-2	0	0	0	10	17
Nov 21	NORTH TEXAS	56	18	74	4.0-16	2.0-13	1	1-0	1-5	5	2	0	1-1	0	0	0	0	7
Nov 28	at UTSA	37	50	87	2.0-5	0.0-0	2	2-0	0-0	1	3	0	1-1	0	0	0	0	7
Oppone	nts	599	317	916	55.0-224	14.0-144	18	18-23	9-165	23	55	2	36-37	0	1	1	76	301
		570	278	848	68.0-272	21.0-161	11	8-3	16-349	34	55	2	52-52	0	0	1	97	411

					Pun	ting					Field	Goals			Ki	ckoffs		
Date	Opponent	no.	yds	avg	long	blkd	tb	fc	50+	i20	md-att	long	blkd	no.	yds	avg	tb	ob
Sep 5	JACKSON STATE	11	443	40.3	53	0	0	2	2	1	0-1	0	1	3	179	59.7	0	0
Sep 12	at Alabama	5	201	40.2	44	0	0	2	0	1	0-2	0	0	6	381	63.5	2	0
Sep 19	CHARLOTTE	8	315	39.4	51	0	0	3	1	1	0-1	0	0	3	186	62.0	1	0
Sep 26	at Illinois	6	227	37.8	47	0	1	1	0	2	2-3	51	0	7	442	63.1	4	0
Oct 3	VANDERBILT	5	157	31.4	45	0	0	2	0	2	1-2	40	0	4	260	65.0	3	0
Oct 10	at WKU	1	53	53.0	53	0	0	0	1	1	3-3	34	0	10	536	53.6	1	0
Oct 17	FIU	3	118	39.3	41	0	0	2	0	1	2-3	22	0	7	434	62.0	0	0
Oct 24	at Louisiana Tech	5	168	33.6	39	0	1	3	0	3	1-2	24	0	8	462	57.8	2	1
Nov 7	MARSHALL	6	243	40.5	52	0	1	2	1	1	1-6	37	1	4	237	59.2	2	0
Nov 14	at FAU	7	290	41.4	59	0	0	4	1	3	1-1	45	0	4	260	65.0	2	0
Nov 21	NORTH TEXAS	3	143	47.7	56	0	1	0	2	1	0-1	0	0	2	109	54.5	0	0
Nov 28	at UTSA	4	145	36.2	42	0	0	1	0	1	0-0	0	0	2	122	61.0	0	0
Oppone	nts	64	2503	39.1	59	0	4	22	8	18	11-25	51	2	60	3608	60.1	17	1
		60	2219	37.0	68	2	5	11	4	12	11-15	46	0	73	4402	60.3	18	2

2015 Middle Tennessee Football Middle Tennessee Red-Zone Results (as of Dec 07, 2015) All games

Middle Tennessee Inside Opponent Red-Zone

				Times	Times	Total		Rush	Pass	FGs		Failed	to sco	re inside	RZ	
Date	Opponent		Score	In RZ	Scored	Pts	TDs	TDs	TDs	Made	FGA	Down	Int	Fumb	Half	Game
Sep 5, 2015	JACKSON STATE	W	70-14	9	8	56	8	4	4	0	0	0	1	0	0	0
Sep 12, 2015	at Alabama	L	10-37	3	2	10	1	0	1	1	0	0	0	1	0	0
Sep 19, 2015	CHARLOTTE	W	73-14	5	5	31	4	3	1	1	0	0	0	0	0	0
Sep 26, 2015	at Illinois	L	25-27	3	3	16	2	0	2	1	0	0	0	0	0	0
Oct 3, 2015	VANDERBILT	L	13-17	3	2	10	1	0	1	1	0	0	0	1	0	0
Oct 10, 2015	at WKU	L	28-58	1	1	7	1	0	1	0	0	0	0	0	0	0
Oct 17, 2015	FIU	W	42-34	5	5	35	5	5	0	0	0	0	0	0	0	0
Oct 24, 2015	at Louisiana Tech	L	16-45	2	2	10	1	0	1	1	0	0	0	0	0	0
Nov 7, 2015	MARSHALL	W	27-24	6	3	17	2	0	2	1	1	0	0	2	0	0
Nov 14, 2015	at FAU	W	24-17	2	2	10	1	1	0	1	0	0	0	0	0	0
Nov 21, 2015	NORTH TEXAS	W	41-7	7	6	38	5	2	3	1	1	0	0	0	0	0
Nov 28, 2015	at UTSA	W	42-7	6	5	35	5	4	1	0	0	0	0	0	1	0
	Totals			52	44	275	36	19	17	8	2	0	1	4	1	0
	44 of 52 (84.6%)															

Opponents Inside Middle Tennessee Red-Zone

.

				Times	Times	Total		Rush	Pass	FGs		Failed	to sco	re inside	RZ	
Date	Opponent		Score	In RZ	Scored	Pts	TDs	TDs	TDs	Made	FGA	Down	Int	Fumb	Half	Game
Sep 5, 2015	JACKSON STATE	W	70-14	1	1	7	1	0	1	0	0	0	0	0	0	0
Sep 12, 2015	at Alabama	L	10-37	6	4	28	4	2	2	0	1	0	1	0	0	0
Sep 19, 2015	CHARLOTTE	W	73-14	2	1	7	1	1	0	0	1	0	0	0	0	0
Sep 26, 2015	at Illinois	L	25-27	6	3	17	2	1	1	1	1	2	0	0	0	0
Oct 3, 2015	VANDERBILT	L	13-17	0	0	0	0	0	0	0	0	0	0	0	0	0
Oct 10, 2015	at WKU	L	28-58	7	7	37	4	1	3	3	0	0	0	0	0	0
Oct 17, 2015	FIU	W	42-34	6	6	34	4	2	2	2	0	0	0	0	0	0
Oct 24, 2015	at Louisiana Tech	L	16-45	5	4	24	3	3	0	1	1	0	0	0	0	0
Nov 7, 2015	MARSHALL	W	27-24	6	4	24	3	0	3	1	2	0	0	0	0	0
Nov 14, 2015	at FAU	W	24-17	3	1	7	1	0	1	0	0	2	0	0	0	0
Nov 21, 2015	NORTH TEXAS	W	41-7	2	1	7	1	1	0	0	0	0	0	1	0	0
Nov 28, 2015	at UTSA	W	42-7	1	0	0	0	0	0	0	0	1	0	0	0	0
	Totals			45	32	192	24	11	13	8	6	5	1	1	0	0
	32 of 45 (71.1%)															

2015 Middle Tennessee Football Middle Tennessee By-Quarter Statistics (as of Dec 07, 2015) All games

3rd-Down Conversions

Date	Opponent		Score	Overa	all	1st C	0tr	2nd C	0tr	3rd (0tr	4th C	0tr	Overti	me
Sep 5, 2015	JACKSON STATE	W	70-14	12-16	75.0	4-5	80.0	4-5	80.0	3-3	100.0	1-3	33.3		
Sep 12, 2015	at Alabama	L	10-37	6-19	31.6	2-5	40.0	3-7	42.9	0-4	0.0	1-3	33.3		
Sep 19, 2015	CHARLOTTE	W	73-14	6-14	42.9	2-3	66.7	0-3	0.0	3-5	60.0	1-3	33.3		
Sep 26, 2015	at Illinois	L	25-27	5-18	27.8	2-4	50.0	1-4	25.0	0-4	0.0	2-6	33.3		
Oct 3, 2015	VANDERBILT	L	13-17	8-19	42.1	0-4	0.0	3-5	60.0	3-5	60.0	2-5	40.0		
Oct 10, 2015	at WKU	L	28-58	4-14	28.6	2-6	33.3	0-3	0.0	1-3	33.3	1-2	50.0		
Oct 17, 2015	FIU	W	42-34	7-11	63.6	4-4	100.0	1-2	50.0	1-3	33.3	1-2	50.0		
Oct 24, 2015	at Louisiana Tech	L	16-45	7-18	38.9	4-6	66.7	0-5	0.0	1-3	33.3	2-4	50.0		
Nov 7, 2015	MARSHALL	W	27-24	2-14	14.3	1-5	20.0	1-2	50.0	0-2	0.0	0-4	0.0	0-1	0.0
Nov 14, 2015	at FAU	W	24-17	5-15	33.3	2-4	50.0	1-4	25.0	1-3	33.3	1-4	25.0		
Nov 21, 2015	NORTH TEXAS	W	41-7	10-15	66.7	2-3	66.7	4-5	80.0	3-5	60.0	1-2	50.0		
Nov 28, 2015	at UTSA	W	42-7	6-10	60.0	2-3	66.7	1-3	33.3	1-2	50.0	2-2	100.0		
	Middle Tennessee			78-183	42.6	27-52	51.9	19-48	39.6	17-42	40.5	15-40	37.5	0-1	0.0
	Opponents			72-189	38.1	14-44	31.8	15-40	37.5	20-51	39.2	21-50	42.0	2-4	50.0

4th-Down Conversions

Date	Opponent		Score	Over	all	1st C	Ωtr	2nd (Qtr	3rd C	2tr	4th C	Ωtr	Overtir	ne
Sep 5, 2015	JACKSON STATE	W	70-14	0-0	0.0	0-0	0.0	0-0	0.0	0-0	0.0	0-0	0.0		
Sep 12, 2015	at Alabama	L	10-37	1-1	100.0	1-1	100.0	0-0	0.0	0-0	0.0	0-0	0.0		
Sep 19, 2015	CHARLOTTE	W	73-14	1-2	50.0	0-0	0.0	0-1	0.0	0-0	0.0	1-1	100.0		
Sep 26, 2015	at Illinois	L	25-27	3-3	100.0	0-0	0.0	0-0	0.0	0-0	0.0	3-3	100.0		
Oct 3, 2015	VANDERBILT	L	13-17	0-2	0.0	0-0	0.0	0-1	0.0	0-0	0.0	0-1	0.0		
Oct 10, 2015	at WKU	L	28-58	2-4	50.0	0-1	0.0	1-1	100.0	1-1	100.0	0-1	0.0		
Oct 17, 2015	FIU	W	42-34	0-0	0.0	0-0	0.0	0-0	0.0	0-0	0.0	0-0	0.0		
Oct 24, 2015	at Louisiana Tech	L	16-45	1-3	33.3	0-0	0.0	1-1	100.0	0-1	0.0	0-1	0.0		
Nov 7, 2015	MARSHALL	W	27-24	1-2	50.0	1-1	100.0	0-0	0.0	0-1	0.0	0-0	0.0	0-0	0.0
Nov 14, 2015	at FAU	W	24-17	2-2	100.0	0-0	0.0	1-1	100.0	1-1	100.0	0-0	0.0		
Nov 21, 2015	NORTH TEXAS	W	41-7	1-1	100.0	1-1	100.0	0-0	0.0	0-0	0.0	0-0	0.0		
Nov 28, 2015	at UTSA	W	42-7	2-2	100.0	0-0	0.0	2-2	100.0	0-0	0.0	0-0	0.0		
	Middle Tennessee			14-22	63.6	3-4	75.0	5-7	71.4	2-4	50.0	4-7	57.1	0-0	0.0
	Opponents			9-20	45.0	1-3	33.3	3-4	75.0	1-4	25.0	4-9	44.4	0-0	0.0

Time of Possession

Date	Opponent		Score	Overall	1st Qtr	2nd Qtr	3rd Qtr	4th Qtr	Overtime
Sep 5, 2015	JACKSON STATE	W	70-14	35:21	7:51	9:55	9:53	7:42	
Sep 12, 2015	at Alabama	L	10-37	27:04	8:55	8:02	6:23	3:44	
Sep 19, 2015	CHARLOTTE	W	73-14	33:16	7:53	6:32	8:08	10:43	
Sep 26, 2015	at Illinois	L	25-27	30:42	6:47	9:33	4:33	9:49	
Oct 3, 2015	VANDERBILT	L	13-17	28:45	5:49	7:51	7:02	8:03	
Oct 10, 2015	at WKU	L	28-58	24:53	8:49	5:35	8:03	2:26	
Oct 17, 2015	FIU	W	42-34	29:39	8:36	7:33	6:20	7:10	
Oct 24, 2015	at Louisiana Tech	L	16-45	28:26	8:38	9:45	6:06	3:57	
Nov 7, 2015	MARSHALL	W	27-24	28:22	7:29	8:41	6:38	5:34	0:00
Nov 14, 2015	at FAU	W	24-17	33:00	6:59	8:28	9:24	8:09	
Nov 21, 2015	NORTH TEXAS	W	41-7	31:12	8:46	6:52	8:30	7:04	
Nov 28, 2015	at UTSA	W	42-7	32:50	4:33	11:19	5:55	11:03	
	Middle Tennessee		Total	363:30	91:05	100:06	86:55	85:24	0:00
			Avg.	30:17	7:35	8:20	7:14	7:07	0:00
	Opponents		Total	356:30	88:55	79:54	93:05	94:36	0:00
			Avg.	29:42	7:24	6:39	7:45	7:53	0:00

SEASON	
--------	--

CAREER

Rushing	gp att gain loss net avg td lg avg/g	gp	att	gain loss	net	avg	td		avg/g
PARKER, Jordan	10 102 483 16 467 4.6 6 62 46.7	45	542	2693 84	2609	4.8	17	98	58.0
TUCKER, Shane	10 117 406 23 383 3.3 2 27 38.3	27	258	1148 38	1110	4.3	15	48	41.1
ANDERSON, D.	9 83 386 8 378 4.6 4 20 42.0	9	83	386 8	378	4.6	4	20	42.0
BRYSON, J.	7 45 202 3 199 4.4 3 28 28.4	37	208	996 28	968	4.7	12	49	26.2
THOMAS, Kamani	6 23 159 3 156 6.8 3 26 26.0	11	26	162 5	157	6.0	3	26	14.3
JAMES, Richie	12 10 89 4 85 8.5 0 27 7.1	12	10	89 4	85	8.5	0	27	7.1
GRAMMER, Austin	12 18 70 0 70 3.9 1 19 5.8	34	175	896 215	681	3.9	9	59	20.0
GARNETT, Ruben	1 10 48 3 45 4.5 1 13 45.0	1	10	48 3	45	4.5	1	13	45.0
WILLIS, Jordan	3 5 37 0 37 7.4 0 14 12.3	3	5	37 0	37	7.4	0	14	12.3
STOCKSTILL, B.	12 51 174 159 15 0.3 2 13 1.2	13	53	174 163	11	0.2	2	13	0.8
FRAZIER, D.	12 2 12 0 12 6.0 0 6 1.0	37	2	12 0	12	6.0	0	6	0.3
PENNYCUFF, C.	10 1 2 0 2 2.0 0 2 0.2	44	2	5 0	5	2.5	0	3	0.1
GENOVESE, Nolan	3 1 0 22 -22 -22 0 0 -7.3	5	1	0 22		-22.0	0	0	-4.4
TEAM	8 9 0 48 -48 -5.3 0 0 -6.0								
Total	12 477 2068 289 1779 3.7 22 62 148.2								
Opponents	12 443 2024 328 1696 3.8 14 52 141.3								
opponone									
Passing	gp effic comp-att-int pct yds td lg avg/	g gp	effic	comp-att-int	pct	yds	td	lg	avg/g
STOCKSTILL, B.	12 151.45 301-451-8 66.7 3678 27 76 306.		151.21	303-454-9	66.7	3719		76	286.1
GRAMMER, Austin	12 123.11 6-9-1 66.7 45 1 15 3.		131.10	248-393-15	63.1	2792		65	82.1
GENOVESE, Nolan	3 116.80 1-1-0 100.0 2 0 2 0.		116.80	1-1-0	100.0	2		2	0.4
TEAM	8 0.00 0-1-0 0.0 0 0 0 0.					-	, U	-	0
Total	12 150.50 308-462-9 66.7 3725 28 76 310.								
Opponents	12 121.38 266-455-16 58.5 2964 21 69 247.								
Receiving	gp no. yds avg td lg avg/g	gp	no.	yds avg	td	lg	avg/g		
JAMES, Richie	12 100 1220 12.2 6 69 101.7	12		1220 12.2	6	69	101.7		
BATTIES, Ed									
	12 77 960 12.5 13 59 80.0	24	122	1434 11.8	-	59	59.8		
PELUS, Lerry	12 77 960 12.5 13 59 80.0 12 28 593 21.2 4 76 49.4	24 37	122 52	1434 11.8 956 18.4	16	59 76	59.8 25.8		
PETTIS, Terry FRAZIER D	12 28 593 21.2 4 76 49.4	37	52	956 18.4	16 5	76	25.8		
FRAZIER, D.	122859321.247649.412251807.213015.0	37 37	52 45	95618.44199.3	16 5 1	76 33	25.8 11.3		
FRAZIER, D. COLLIS, C.	122859321.247649.412251807.213015.071416812.013224.0	37 37 43	52 45 63	95618.44199.368110.8	16 5 1 5	76 33 37	25.8 11.3 15.8		
FRAZIER, D. COLLIS, C. TUCKER, Shane	12 28 593 21.2 4 76 49.4 12 25 180 7.2 1 30 15.0 7 14 168 12.0 1 32 24.0 10 13 126 9.7 1 33 12.6	37 37 43 27	52 45 63 39	95618.44199.368110.848112.3	16 5 1 5 5	76 33 37 52	25.8 11.3 15.8 17.8		
FRAZIER, D. COLLIS, C. TUCKER, Shane DUCKSWORTH, R.	12 28 593 21.2 4 76 49.4 12 25 180 7.2 1 30 15.0 7 14 168 12.0 1 32 24.0 10 13 126 9.7 1 33 12.6 11 12 159 13.2 1 46 14.5	37 37 43 27 11	52 45 63 39 12	95618.44199.368110.848112.315913.2	16 5 1 5 5 1	76 33 37 52 46	25.8 11.3 15.8 17.8 14.5		
FRAZIER, D. COLLIS, C. TUCKER, Shane DUCKSWORTH, R. PARKER, Jordan	12 28 593 21.2 4 76 49.4 12 25 180 7.2 1 30 15.0 7 14 168 12.0 1 32 24.0 10 13 126 9.7 1 33 12.6 11 12 159 13.2 1 46 14.5 10 12 50 4.2 0 20 5.0	37 37 43 27 11 45	52 45 63 39 12 47	95618.44199.368110.848112.315913.22956.3	16 5 1 5 5 1 1	76 33 37 52 46 66	25.8 11.3 15.8 17.8 14.5 6.6		
FRAZIER, D. COLLIS, C. TUCKER, Shane DUCKSWORTH, R. PARKER, Jordan GRAMMER, Austin	12 28 593 21.2 4 76 49.4 12 25 180 7.2 1 30 15.0 7 14 168 12.0 1 32 24.0 10 13 126 9.7 1 33 12.6 11 12 159 13.2 1 46 14.5 10 12 50 4.2 0 20 5.0 12 8 102 12.8 0 26 8.5	37 37 43 27 11 45 34	52 45 63 39 12 47 9	95618.44199.368110.848112.315913.22956.311412.7	16 5 1 5 5 1 1 1 0	76 33 37 52 46 66 26	25.8 11.3 15.8 17.8 14.5 6.6 3.4		
FRAZIER, D. COLLIS, C. TUCKER, Shane DUCKSWORTH, R. PARKER, Jordan GRAMMER, Austin BARNES, Derek	12 28 593 21.2 4 76 49.4 12 25 180 7.2 1 30 15.0 7 14 168 12.0 1 32 24.0 10 13 126 9.7 1 33 12.6 11 12 159 13.2 1 46 14.5 10 12 50 4.2 0 20 5.0 12 8 102 12.8 0 26 8.5 11 8 84 10.5 0 24 7.6	37 37 43 27 11 45 34 11	52 45 63 39 12 47 9 8	95618.44199.368110.848112.315913.22956.311412.78410.5	16 5 1 5 5 1 1 0 0	76 33 37 52 46 66 26 24	25.8 11.3 15.8 17.8 14.5 6.6 3.4 7.6		
FRAZIER, D. COLLIS, C. TUCKER, Shane DUCKSWORTH, R. PARKER, Jordan GRAMMER, Austin BARNES, Derek BRYSON, J.	12 28 593 21.2 4 76 49.4 12 25 180 7.2 1 30 15.0 7 14 168 12.0 1 32 24.0 10 13 126 9.7 1 33 12.6 11 12 159 13.2 1 46 14.5 10 12 50 4.2 0 20 5.0 12 8 102 12.8 0 26 8.5 11 8 84 10.5 0 24 7.6 7 3 1 0.3 0 3 0.1	37 37 43 27 11 45 34 11 37	52 45 63 39 12 47 9 8 39	95618.44199.368110.848112.315913.22956.311412.78410.52566.6	16 5 1 5 5 1 1 0 0 1	76 33 37 52 46 66 26 24 49	25.8 11.3 15.8 17.8 14.5 6.6 3.4 7.6 6.9		
FRAZIER, D. COLLIS, C. TUCKER, Shane DUCKSWORTH, R. PARKER, Jordan GRAMMER, Austin BARNES, Derek BRYSON, J. SMITH, Sean	$\begin{array}{cccccccccccccccccccccccccccccccccccc$	37 37 43 27 11 45 34 11 37 7	52 45 63 39 12 47 9 8 39 2	95618.44199.368110.848112.315913.22956.311412.78410.52566.62311.5	16 5 1 5 1 1 0 0 1 0	76 33 37 52 46 66 26 24 49 19	25.8 11.3 15.8 17.8 14.5 6.6 3.4 7.6 6.9 3.3		
FRAZIER, D. COLLIS, C. TUCKER, Shane DUCKSWORTH, R. PARKER, Jordan GRAMMER, Austin BARNES, Derek BRYSON, J. SMITH, Sean WALKER, Tristan	12 28 593 21.2 4 76 49.4 12 25 180 7.2 1 30 15.0 7 14 168 12.0 1 32 24.0 10 13 126 9.7 1 33 12.6 11 12 159 13.2 1 46 14.5 10 12 50 4.2 0 20 5.0 12 8 102 12.8 0 26 8.5 11 8 84 10.5 0 24 7.6 7 3 1 0.3 0 3 0.1 7 2 23 11.5 0 19 3.3 7 2 12 6.0 0 10 1.7	37 37 43 27 11 45 34 11 37 7 8	52 45 63 39 12 47 9 8 39 2 2	956 18.4 419 9.3 681 10.8 481 12.3 159 13.2 295 6.3 114 12.7 84 10.5 256 6.6 23 11.5 12 6.0	16 5 1 5 1 1 0 0 1 0 0	76 33 37 52 46 66 26 24 49 19 10	25.8 11.3 15.8 17.8 14.5 6.6 3.4 7.6 6.9 3.3 1.5		
FRAZIER, D. COLLIS, C. TUCKER, Shane DUCKSWORTH, R. PARKER, Jordan GRAMMER, Austin BARNES, Derek BRYSON, J. SMITH, Sean WALKER, Tristan ANDERSON, D.	1228 593 21.2 476 49.4 12251807.213015.071416812.013224.010131269.713312.6111215913.214614.51012504.20205.012810212.80268.51188410.50247.67310.3030.1722311.50193.372126.00101.7914242.00424.7	37 37 43 27 11 45 34 11 37 7 8 9	52 45 63 39 12 47 9 8 39 2 2 2 1	956 18.4 419 9.3 681 10.8 481 12.3 159 13.2 295 6.3 114 12.7 84 10.5 256 6.6 23 11.5 12 6.0 42 42.0	16 5 1 5 1 1 0 0 1 0 0 1 0 0 0	76 33 37 52 46 66 26 24 49 19 10 42	25.8 11.3 15.8 17.8 14.5 6.6 3.4 7.6 6.9 3.3 1.5 4.7		
FRAZIER, D. COLLIS, C. TUCKER, Shane DUCKSWORTH, R. PARKER, Jordan GRAMMER, Austin BARNES, Derek BRYSON, J. SMITH, Sean WALKER, Tristan ANDERSON, D. HAMILTON, Lucas	1228 593 21.2 476 49.4 12251807.213015.071416812.013224.010131269.713312.6111215913.214614.51012504.20205.012810212.80268.51188410.50247.67310.3030.1722311.50193.372126.00101.7914242.00424.712122.0120.2	37 37 43 27 11 45 34 11 37 7 8 9 9	52 45 63 39 12 47 9 8 39 2 2 2 1 1	956 18.4 419 9.3 681 10.8 481 12.3 159 13.2 295 6.3 114 12.7 84 10.5 256 6.6 23 11.5 12 6.0 42 42.0 2 2.0	16 5 1 5 5 1 1 0 0 1 0 0 1 0 0 1	76 33 37 52 46 66 26 24 49 19 10 42 2	25.8 11.3 15.8 17.8 14.5 6.6 3.4 7.6 6.9 3.3 1.5 4.7 0.1		
FRAZIER, D. COLLIS, C. TUCKER, Shane DUCKSWORTH, R. PARKER, Jordan GRAMMER, Austin BARNES, Derek BRYSON, J. SMITH, Sean WALKER, Tristan ANDERSON, D. HAMILTON, Lucas CLEMONS, Ty	1228 593 21.2 476 49.4 12251807.213015.071416812.013224.010131269.713312.6111215913.214614.51012504.20205.012810212.80268.51188410.50247.67310.3030.1722311.50193.372126.00101.7914242.00424.712122.0120.26122.0020.3	37 37 43 27 11 45 34 11 37 7 8 9 21 6	52 45 63 39 12 47 9 8 39 2 2 2 1 1 1 1	956 18.4 419 9.3 681 10.8 481 12.3 159 13.2 295 6.3 114 12.7 84 10.5 256 6.6 23 11.5 12 6.0 42 42.0 2 2.0 2 2.0	16 5 1 5 5 1 1 0 0 1 0 0 1 0 0 1 0 0	76 33 37 52 46 66 26 24 49 19 10 42 2 2 2	25.8 11.3 15.8 17.8 14.5 6.6 3.4 7.6 6.9 3.3 1.5 4.7 0.1 0.3		
FRAZIER, D. COLLIS, C. TUCKER, Shane DUCKSWORTH, R. PARKER, Jordan GRAMMER, Austin BARNES, Derek BRYSON, J. SMITH, Sean WALKER, Tristan ANDERSON, D. HAMILTON, Lucas CLEMONS, Ty BARRON, Tyler	1228 593 21.2 476 49.4 12251807.213015.071416812.013224.010131269.713312.6111215913.214614.51012504.20205.012810212.80268.51188410.50247.67310.3030.1722311.50193.372126.00101.7914242.00424.712122.0120.26122.0020.36111.0010.2	37 37 43 27 11 45 34 11 37 7 8 9 9	52 45 63 39 12 47 9 8 39 2 2 2 1 1	956 18.4 419 9.3 681 10.8 481 12.3 159 13.2 295 6.3 114 12.7 84 10.5 256 6.6 23 11.5 12 6.0 42 42.0 2 2.0	16 5 1 5 5 1 1 0 0 1 0 0 1 0 0 1	76 33 37 52 46 66 26 24 49 19 10 42 2	25.8 11.3 15.8 17.8 14.5 6.6 3.4 7.6 6.9 3.3 1.5 4.7 0.1		
FRAZIER, D. COLLIS, C. TUCKER, Shane DUCKSWORTH, R. PARKER, Jordan GRAMMER, Austin BARNES, Derek BRYSON, J. SMITH, Sean WALKER, Tristan ANDERSON, D. HAMILTON, Lucas CLEMONS, Ty	1228 593 21.2 476 49.4 12251807.213015.071416812.013224.010131269.713312.6111215913.214614.51012504.20205.012810212.80268.51188410.50247.67310.3030.1722311.50193.372126.00101.7914242.00424.712122.0120.26122.0020.3	37 37 43 27 11 45 34 11 37 7 8 9 21 6	52 45 63 39 12 47 9 8 39 2 2 2 1 1 1 1	956 18.4 419 9.3 681 10.8 481 12.3 159 13.2 295 6.3 114 12.7 84 10.5 256 6.6 23 11.5 12 6.0 42 42.0 2 2.0 2 2.0	16 5 1 5 5 1 1 0 0 1 0 0 1 0 0 1 0 0	76 33 37 52 46 66 26 24 49 19 10 42 2 2 2	25.8 11.3 15.8 17.8 14.5 6.6 3.4 7.6 6.9 3.3 1.5 4.7 0.1 0.3		

SEASON

CAREER

Total Offense	g	plays	rush	pass	total	avg/g	g	plays	rush	pass	total	avg/g
STOCKSTILL, B.	12	502	15	3678	3693	307.8	13	507	11	3719	3730	286.9
PARKER, Jordan	10	102	467	0	467	46.7	45	542	2609	0	2609	58.0
TUCKER, Shane	10	117	383	0	383	38.3	27	259	1110	12	1122	41.6
ANDERSON, D.	9	83	378	0	378	42.0	9	83	378	0	378	42.0
BRYSON, J.	7	45	199	0	199	28.4	37	208	968	0	968	26.2
THOMAS, Kamani	6	23	156	0	156	26.0	11	26	157	0	157	14.3
GRAMMER, Austin	12	27	70	45	115	9.6	34	568	681	2792	3473	102.1
JAMES, Richie	12	10	85	0	85	7.1	12	10	85	0	85	7.1
GARNETT, Ruben	1	10	45	0	45	45.0	1	10	45	0	45	45.0
WILLIS, Jordan	3	5	37	0	37	12.3	3	5	37	0	37	12.3
FRAZIER, D.	12	2	12	0	12	1.0	37	2	12	0	12	0.3
PENNYCUFF, C.	10	1	2	0	2	0.2	44	2	5	0	5	0.1
GENOVESE, Nolan	3	2	-22	2	-20	-6.7	5	2	-22	2	-20	-4.0
TEAM	8	10	-48	0	-48	-6.0						
Total	12	939	1779	3725	5504	458.7						
Opponents	12	898	1696	2964	4660	388.3						

				PAT									PAT					
Scoring	td	fg	kick	rush	rcv	pass	dxp	saf	pts	td	fg	kick	rush	rcv	pass	dxp	saf	pts
CLARK, Cody		11-15	52-52	-	-	-	-	-	85	-	32-46	144-144	-	-	-	-	-	240
BATTIES, Ed	13	-	-	-	-	0-1	-	-	78	17	-	-	-	-	0-1	-	-	102
PARKER, Jordan	6	-	-	-	-	-	-	-	36	18	-	-	-	1	-	-	-	110
JAMES, Richie	6	-	-	-	-	-	-	-	36	6	-	-	-	-	-	-	-	36
PETTIS, Terry	4	-	-	-	-	-	-	-	24	5	-	-	-	-	-	-	-	30
ANDERSON, D.	4	-	-	-	-	-	-	-	24	4	-	-	-	-	-	-	-	24
TUCKER, Shane	3	-	-	-	-	-	-	-	18	20	-	-	-	-	-	-	-	120
BRYSON, J.	3	-	-	-	-	-	-	-	18	13	-	-	-	-	-	-	-	78
THOMAS, Kamani	3	-	-	-	-	-	-	-	18	3	-	-	-	-	-	-	-	18
STOCKSTILL, B.	2	-	-	-	-	-	-	-	12	2	-	-	-	-	-	-	-	12
SANDERS, DJ	1	-	-	-	-	-	-	-	6	1	-	-	-	-	-	-	-	6
DALE, Alex	1	-	-	-	-	-	-	-	6	1	-	-	-	-	-	-	-	6
HOWARD, J.	1	-	-	-	-	-	-	-	6	1	-	-	-	-	-	-	-	6
HAMILTON, Lucas	1	-	-	-	-	-	-	-	6	1	-	-	-	-	-	-	-	6
COLLIS, C.	1	-	-	-	-	-	-	-	6	5	-	-	-	-	-	-	-	30
FRAZIER, D.	1	-	-	-	-	-	-	-	6	1	-	-	-	-	0-1	-	-	6
DUCKSWORTH, R.	1	-	-	-	-	-	-	-	6	1	-	-	-	-	-	-	-	6
GARNETT, Ruben	1	-	-	-	-	-	-	-	6	1	-	-	-	-	-	-	-	6
GRAMMER, Austin	1	-	-	-	-	-	-	-	6	9	-	-	0-1	-	0-2	-	-	54
HARRIS, Darius	1	-	-	-	-	-	-	-	6	1	-	-	-	-	-	-	-	6
TEAM	-	-	-	-	-	-	-	1	2									
CARDWELL, Jim	-	-	-	-	-	0-1	-	-	0	-	-	-	-	-	0-1	-	-	0
Total	54	11-15	52-52	-	-	0-2	-	1	411									
Opponents	38	11-25	36-37	-	1	1-1	-	1	301									
Punt Returns	no	. yds	avg t	d Ig						no.	yds	avg	td	lg				
BATTIES, Ed	17	69	4.1	0 19)					32	198	6.2		51				

BATTIES, Ed	17	69 4.1	0	19	32	198	6.2	
BRYSON, J.	2	24 12.0	0	23	2	24	12.0	
HOWARD, J.	0	0 0.0	0	0	0	0	0.0	
Total	19	93 4.9	0	23				
Opponents	23	229 10.0	1	38				

Kick Returns	no.	yds	avg	td	lg	no.	yds	avg	td	lg
BRYSON, J.	18	427	23.7	0	34	18	427	23.7	0	34
ANDERSON, D.	10	221	22.1	0	31	10	221	22.1	0	31
BATTIES, Ed	9	193	21.4	0	45	13	288	22.2	0	45
SINGLETARY, J.	2	21	10.5	0	12	4	61	15.2	0	23
PENNYCUFF, C.	1	10	10.0	0	10	3	31	10.3	0	10
BARNES, Derek	1	1	1.0	0	0	1	1	1.0	0	0
JAMES, Richie	1	18	18.0	0	18	1	18	18.0	0	18
HOWARD, J.	0	0	0.0	0	0	0	0	0.0	0	0
Total	42	891	21.2	0	45					
Opponents	53	1258	23.7	1	53					

			SEA	SON							CARE	ER				
Interceptions		no.	yds	avg	td lo	g			no.	yds	avg	td Ig	l			
BYARD, Kevin		4			0 2				19	377	19.8	4 77				
CUTRER, Jeremy		3		37.7	0 7				3	113	37.7	0 77				
DALE, Alex		2	34	17.0	1 34				2	34	17.0	1 34				
HOWARD, J.		2			0 1	7			2	17	8.5	0 17				
SANDERS, DJ		1	75	75.0	1 7	5			2	75	37.5	1 75				
HARGES, Myles		1	11	11.0	0 1	1			1	11	11.0	0 11				
HARRIS, Darius		1	42	42.0	1 42	2			1	42	42.0	1 42				
BARBER, T.T.		1	0	0.0	0 ()			7	77	11.0	1 24				
MINTER, Michael		1	7	7.0		7			1	7	7.0	0 7				
Total		16	349	21.8	3 7	7										
Opponents		9	165	18.3	1 4	5										
Fumble Returns		no.			td lo				no.	yds	avg	td lg	<u>l</u>			
WATT, Quay		1	3	3.0		3			1	3	3.0					
HOWARD, J.		0		0.0	1 (<u>)</u>			0	0	0.0	1 C				
Total		1	-	3.0		3										
Opponents		1	23	23.0	0 1	7										
All Purpose	a	rush	rev	nr	kr	ir	total	avala	a	rush	rcv	nr	kr	ir	total	avala
JAMES, Richie	<u>g</u> 12	85	rcv 1220	<u>pr</u> 0	18	0	1323	avg/g 110.2	<u> </u>	85	1220	pr0	18	0	1323	avg/g 110.2
BATTIES, Ed	12	0	960	69	193	0		101.8	24	28	1434	198	288	0	1948	81.2
BRYSON, J.	7	199	1	24	427	0	651	93.0	37	968	256	24	427	0	1675	45.3
ANDERSON, D.	9	378	42	0	221	0	641	71.2	9	378	42	0	221	0	641	71.2
PETTIS, Terry	12	0	593	0	0	0	593	49.4	37	0	956	0	0	0	956	25.8
PARKER, Jordan	10	467	50	0	0	0	517	51.7	45	2609	295	0	0	0	2904	64.5
TUCKER, Shane	10	383	126	0	0	0	509	50.9	27	1110	481	0	0	0	1591	58.9
FRAZIER, D.	12	12	180	0	0	0	192	16.0	37	12	419	0	0	0	431	11.6
	12	70	100	0	0	0	172	14.3	34	681	114	0	0	0	795	23.4
COLLIS, C.	7	0	168	0	0	0	168	24.0	43	0	681	Ũ	0	0	681	15.8
DUCKSWORTH,	11	0	159	Ũ	0	0	159	14.5	11	0	159	0	Ũ	0	159	14.5
THOMAS, Kama	6	156	0	0	0	0	156	26.0	11	157	0	0	0	0	157	14.3
CUTRER, Jerem	9	0	0	Ũ	0	113	113	12.6	9	0	0	0	Ũ	113	113	12.6
BARNES, Derek	11	0	84	0	1	0	85	7.7	11	0	84	0	1	0	85	7.7
HOWARD, J.	11	0	0	0	0	17	80	7.3	19	0	0	0	0	17	80	4.2
SANDERS, DJ	12	0	0	0	0	75	75	6.2	24	0	0	0	0	75	75	3.1
BYARD, Kevin	11	0	0	0	0	50	50	4.5	48	0	0	76	17	377	470	9.8
GARNETT, Rube	1	45	0	0	0	0	45	45.0	1	45	0	0	0	0	45	45.0
HARRIS, Darius	12	0	0	0	0	42	42	3.5	12	0	0	0	0	42	42	3.5
WILLIS, Jordan	3	37	0	0	0	0	37	12.3	3	37	0	0	0	0	37	12.3
DALE, Alex	12	0	0	0	0	34	34	2.8	20	0	0	0	0	34	34	1.7
SMITH, Sean	7	0	23	0	0	0	23	3.3	7	0	23	0	0	0	23	3.3
SINGLETARY, J.	8	0	0	0	21	0	21	2.6	39	0	0	51	61	0	112	2.9
STOCKSTILL, B.	12	15	0	0	0	0	15	1.2	13	11	0	0	0	0	11	0.8
WALKER, Trista	7	0	12	0	0	0	12	1.7	8	0	12	0	0	0	12	1.5
PENNYCUFF, C.	10	2	0	0	10	0	12	1.2	44	5	9	25	31	0	70	1.6
HARGES, Myles	2	0	0	0	0	11	11	5.5	2	0	0	0	0	11	11	5.5
MINTER, Michae	10	0	0	0	0	7	7	0.7	18	0	0	0	0	7	7	0.4
HAMILTON, Luc	12	0	2	0	0	0	2	0.2	21	0	2	0	0	0	2	0.1
CLEMONS, Ty	6	0	2	0	0	0	2	0.3	6	0	2	0	0	0	2	0.3
BARRON, Tyler	6	0	1	0	0	0	1	0.2	16	0	51	0	9	0	60	3.8
GENOVESE, Nol	3	-22	0	0	0	0	-22	-7.3	5	-22	0	0	0	0	-22	-4.4
TEAM	8	-48	0	0	0	0	-48	-6.0								
Total	12	1779	3725	93	891	349		575.0								
Opponents	12	1696	2964	229	1258	165	6312	526.0								

Field Goals	att	good	long	blkd	att	good	long	blkd
CLARK, Cody	15	11	46	0	46	32	46	1
Total	15	11	46	0				
Opponents	25	11	51	2				

	SEASON			CAR	EER	
Punting	no. yds avg lg blk	no.	yds	avg	lg	blk
OWENS, Trevor	31 1122 36.2 68 1	31	1122	36.2	68	1
BONADIES, Matt	26 1056 40.6 53 0	26	1056	40.6	53	0
TEAM	2 0 0.0 0 1					
STOCKSTILL, B.	1 41 41.0 41 0	1	41	41.0	41	0
Total	60 2219 37.0 68 2					
Opponents	64 2503 39.1 59 0					
Kickoffs	no. yds avg tb ob	no.	yds	avg	tb	ob
ROOKER, Canon	72 4356 60.5 18 2	142	8561	60.3	41	2
OWENS, Trevor	1 46 46.0 0 0	1	46	46.0	0	0
Total	73 4402 60.3 18 2					
Opponents	60 3608 60.1 17 1					

SEASON

CAREER

##	Defensive Leaders	gp	ua	а	total	tfl	sack	int	obu	fr	ff	blk	gp	ua	а	total	tfl	sack	int r	bu	fr	ff blk
38	BARBER, T.T.	12	62	27		11.5	4.0	1	3	1		2	46	213	110	323	34.0	8.0	7	6	4	6 .
22	WATT, Quay	12	49	17	66	1.0	1.0		3	1	•	•	24	73	29	102	2.0	0.0		4	1	
24	LUCKETT, C.	12	43	22	65	5.0	0.5	•	1	2	1	•	24	90	32	122	8.0	2.5	•	5	3	2.
20	BYARD, Kevin	11	41	20	61	1.0	0.0	4	5	2		•	48	193	114	307	5.0		19	16	1	5 1
47	MINTER, Michael	10	40	10	50	6.0	1.0	1	8	•	1	•	18	40	11	51	6.0	1.0	1	9	•	1
8	WAFFORD, Trey	12	31	17	48	6.5	2.0		2	•		•	24	69	32	101	7.5	2.0		4	3	
30	HARRIS, Darius	12	23	17	40	1.0	0.5	1	2	•	1	•	12	23	17	40	1.0	0.5	1	4	J	1.
31	SANDERS, DJ	12	25	14	39	0.0	0.5	1	1	1		•	24	36	18	54	0.0	0.5	2	2	1	· ·
49	RHODES, Steven	12	22	10	32	5.5	2.5	1		1	1	•	37	44	22	66	9.0	5.0	2	2	1	2.
49 9	CUTRER, Jeremy	9	24		29	3.0	1.0	ว	13	1	1	2	9	24	5	29	3.0	1.0	3	13	1	
				5				ა	15	I	1	Z		33		29 51			ა	13		. 2
59	HALE, Chris	12	18 15	10	28 26	6.5	4.0	•		•	1	•	31		18		9.5	5.0	ว	11	1	1.
42	WALKER, Xavier	8		11		0.0		•	4	•		•	33	101	46	147	1.0		2	11	1	3.
97	FELTON, Raynard	12	13	11	24	3.5	0.5		2	•	1	•	27	25	19	44	4.5	0.5		2	•	2 1
21	HOWARD, J.	11	17	6	23	1.5		2	3			•	19	20	7	27	1.5		2	3		
51	HUFF, Shaquille	12	15	6	21	6.0	1.0			1	1	•	37	48	29	77	18.5	5.0		1	1	2.
2A	DALE, Alex	12	15	5	20	2.0	1.0	2	2	•	3	•	20	15	5	20	2.0	1.0	2	4	•	3.
28	HEARD, D.	10	14	5	19	1.5			3				10	14	5	19	1.5			3		
17	ANTOINE, A.	12	9	9	18	2.0					•		46	38	32	70	6.5	2.5				
39	ROBERSON, James	12	7	11	18	0.5	0.5						49	53	38	91	5.5	1.5		3	2	3.
4	SINGLETARY, J.	8	10	4	14	1.0			1				39	76	27	103	5.0	2.0	3	7	3	1.
92	MCNEIL, Pat	12	7	6	13	1.0	1.0						12	7	6	13	1.0	1.0				
23	BROWN, Chris	9	9	4	13	0.0							34	35	19	54	0.0			4	1	. 1
91	AKINS, Justin	12	6	5	11	2.0	1.5						12	6	5	11	2.0	1.5				
99	MCBRIDE, Jimal	12	6	5	11	0.0							33	40	23	63	9.5	3.5		1		
40	MELTON, Chris	12	8	3	11	0.0							12	8	3	11	0.0					
98	BENNETT, D.	9	4	6	10	0.0							30	13	14	27	0.5					
11	BAILEY, Peter	11	3	4	7	0.0							11	3	4	7	0.0					
29	RANDOLPH, D.	12	6		6	0.0			3				12	6		6	0.0			3		
36	BISACCIA, R.	4	4	1	5	0.0							4	4	1	5	0.0					
52	WELLS, Ykeem	10	3	1	4	0.0							42	16	11	27	1.5				1	1 .
13	FRAZIER, D.	12	3	1	4	0.0							37	3	1	4	0.0					
53	EADS, William	12	2	1	3	0.0							31	2	1	3	0.0					
33	HARGES, Myles	2	1	2	3	0.0	•	1	•	•	•	•	2	1	2	3	0.0	•	1	•	•	•
6A		7	2	-	2	0.0		•	•	•	•	•	9	2	-	2	0.0	•	•	·	·	
5B	MOFFATT, J.	12	2	•	2	0.0	-	•		•	•	-	12	2		2	0.0	•		•	•	• •
90	STEWART, P.	6	2	•	2	0.0	•	•	•	•	•	•	7	3		3	0.0	•	•	·	•	
15	ROOKER, Canon	12	2		2	0.0	•	•	•	•	•		25	2	1	3	0.0	•	•	•	•	• •
66	STEPHENS, D.	12	1	•	1	0.0	•	•	•	•	•	•	32	2	Į.	2	0.0	•	•	•	•	
12	STOCKSTILL, B.	12	1	•	1	0.0	•	•	•	•	•	•	13	2	•	1	0.0	•	•	•	•	• •
84	PETTIS, Terry	12	1	•	1	0.0	•	•	•	•	1	•	37	1	•	1	0.0	•	•	•	•	1
		12	1	•	1	0.0	•	•	•	•	1	•	45	3	1	4	0.0	•	•	•	•	Ι.
6	PARKER, Jordan		1	1	1		•	•	•	•	•	•		4	3	4	0.0	•	•	•	•	• •
3	FROST-DIXON, J.	4	1	1	1	0.0	•	•	•	•	•	•	16	•	3	'		•	•	•	•	• •
	TUCKER, Shane	10	1		1	0.0					•	•	27	3		3	0.0	•		•	•	
87	JAMES, Richie	12		•	1	0.0	•	•	•	•	•		12	1	•	1	0.0	•	•	•	•	
85	LIGGINS, D.	1	1		1	0.0	•			•		•	1	1		1	0.0	•	•	•	•	
96	AURISMOND, I.	2	•	1	1	0.0	•		•		•		3	•	1	1	0.0	•		•	•	
IN	TEAM	8				0.0																
	Total	12		278		68	21	16			11	2										
	Opponents	12	599	317	916	55	14	9	55	18	18	2										